

The Directory 2020







OUR PHILOSOPHY

Our philosophy is simple – **people** are important.

Whether it's the people using our products, the people selling them or the dedicated team working behind the scenes – people are at the heart of our company.

We're not your average business, and this is something that will never change; our customers and our team will forever remain the most important part of our business.

With a firm focus on service and support, we provide a variety of office seating, desking, storage, conference and training furniture. We also offer a selection of delivery services to match our customer's needs.

Personal performance drives business success. Our people maximise their performance through ongoing training in clear and positive thinking, allowing them to achieve their goals - and quickly.

The outcome? A successful business that is driven by high-achieving individuals who are positive, motivated and happy.

We belong to the BCFA (British Contract

trade association for the British Contract

Furnishing Industry. As members of the

BFCA, we remain committed to achieving

higher standards in both the design of our

products and the services we offer.

Furnishing & Design Association), the



BCFA MEMBER

BCFA

BS-EN ISO14001:2015 CERTIFIED



We care about the environment, and to show this, we regularly evaluate our procedures and implement new strategies to reduce our ecological footprint. We measure, manage and control our environmental impact by being certified to ISO 14001:2015.



We care about you and your needs, which is why we work hard to source quality products for our customers across the UK and Europe. We also take a great deal of pride in our team, who help us to make it happen.

ENVIRONMENTAL POLICY –

QUALITY MANAGEMENT – BS EN ISO 9001:2008 CERTIFIED



Our Quality Management system is compliant to BS EN ISO9001:2008. This accreditation ensures that all of our products, processes and systems are monitored and measured. They regularly go through management review ensuring compliance with the regulatory requirements of this International Quality Standard.

CONTENTS

// 00 INTRO

- 03 Our Philosophy 08 04 Contents 09
- 06 Delivery and Installation

02 BENCH DESKING

18 Premium Bench Explanation 24 Single Bench 20 Premium Bench 26 Back to Back Bench 22 Fixed Beam Bench Explanation

Space Planning

Material Finishes

// 04 SCREENS

48	Divide Type 1 Screen -	54	Lyle Desk Screens
	Single Toolrail	55	Toolrail Screens
49	Divide Type 2 Screen -	56	Panel Screens
	Triple Toolrail	57	Screen Accessories
50	Mobile Screens	58	Screen Finish Guide
52	Contempo Screens	60	Mangnum Screens
53	Elco Screens		

// 06 STEEL STORAGE

wers
s Side Fil
;
s Tambo
S
Cupboa
s Cupboa

// 07 **PROJECT**

98	Linnea Elevate - Height	112	Linnea & Optima Pedestals
	Adjustable		& Filing
100	Linnea Elevate - Fixed	114	Linnea & Optima Bookcases
	Height	115	Linnea & Optima Cupboards
102	Linnea Bench	116	Optima Tambours
106	Linnea Accessories	117	Storage Units
108	Optima Plus Height	118	Optima Plus Meeting Tables
	Adjustable Desks	120	Optima Plus Conference
110	Optima Plus		Tables

// 09 MEETING TABLES

134	Plateau	142	Windsor
136	Plateau High	143	Aerofoil
138	Meeting Tables	144	Fraction Infinity Tables
140	Reflex	146	Tilting Tables
141	Lux	147	Economy Tilting Tables

// 10 RECEPTION

- 164 Invite Reception
- 168 Modular Reception
- 170 Reception

// 01 HEIGHT ADJUSTABLE

12 Height Adjustable Bench 15 Height Adjustable Desk 14 Economy Height Adjustable Desk

// 03 **DESKING**

- 30 Cable Managed Leg 32 Goalpost Leg 34 Panel Plus 36 Panel
- Single Upright Leg 40 42 Eco 18 44 Desk Accessories

Twin Upright Leg

// 05 WOODEN STORAGE

38

Eco 18 Bookcases & 64 Wooden Pedestals 69 65 Wooden Filing Cupboards 66 Wooden Bookcases 67 Wooden Cupboards 68 Panel Plus Cupboards 69 Eco 18 Premium Bookcases & Cupboards

Talos Steel Pedestals Talos Filing Cabinets Bisley Classic Filing Bisley Contract Filing Bisley A4 Personal Home Filing	76 77 78 79 80 81	Bisley Multidrawers Bisley Essentials Side Filers Talos Tambours Bisley Essentials Tambours Talos Cupboards Bisley Contract Cupboards	82 83 84 86 88 90	Office Plan Chests Office Lockers Fire Resistant Safes Safes Standard Lockers Multi-purpose Lockers	92 93 94 95	Personal Effects Lockers High Capacity Storage Cupboards Dangerous Substance Safety Cabinets Low Height Lockers
Bisley A4 Home Filing	81	Bisley Essentials Cupboards	91	All White Lockers		-

// 08 EXECUTIVE DESKING

124	E-Space
128	Regent
130	Regent Bookcases

& Cupboards

148 Union Folding Tables 150 One Tables Fraction Infinity Tables 151 Contract Blocks

- 152 Picnic 154
 - Modular Tables
 - 172 Things To Consider 173 Mechanism Guide 176 Rome 180
- 155 Summit
- 156
- 158
- 160

// 11 SEATING FAMILIES

- 182 Denali 184 Air Task 186 Milan Vogue
- Start 18 Multipurpose
- Contract Tables
- Coffee Tables

192 Willow 193 Ash 194

// 12 TASK CHAIRS

193	Ash	201	Marlos
194	Kind	201	Carbon
196	Kind Mesh	202	Spark
198	Maldini	202	Vida
199	Zico	203	Air Task
199	Scuba	203	Start Mesh
200	Kempes		

200 Fonseca 2

// 14 EXECUTIVE SEATING

221	Pallas	229	Ares
221	Zeus	229	Casino II
222	Cronos	230	Canasta II
222	Montana	231	Jack II
223	Whist		
224	Milan		
225	Flex		
226	Sosa		
227	Puma		
227	Baresi		
228	Keno		

// 16 OPERATOR SEATING

264	Topaz
268	Concept
270	Calypso
272	Typist
272	Zoom
274	Lapis Perch
274	Sway
276	Factory
278	Factory Fabric
280	Accessories

314	Cascara	332	Intro Modular Seating
316	Me, Myself & I	336	Evo Plus Modular Seating
318	Wave Swivel Chair	340	Evo Plus Medium Back
320	Spirit Lite	344	Fifteen Diner
322	Spirit Rocking	350	Fence
324	Phonic	354	Tux
330	Button	356	Iceberg

// 19 EDUCATION

376	Nurture	396	T-Bag
378	Uni	398	Link
380	Study	400	KD Classroom Tables
382	Titan One Piece	402	Exam Desks & Folding Tables
384	Titan 4-Leg	404	IT Classroom Chairs
386	Titan Skid	406	Lab Chairs
388	Titan Teach & Move	408	Teacher Furniture
390	Titan High Chair	410	Staffroom
392	Titan Stool	411	Dining Hall Tables
394	Titan Swivel	412	Titan Accessories

// 13 24HR & HEAVY DUTY

- 206 Strata 207 Fonz 208 Alto
- 209 Chachi
- 210 Cheetah
- 211 Panther
- 212 Vista
- 213 Marathon

// 15 MEETING & CONFERENCE

214 Call Centre

216 Maxi Ergo

217 Calypso Ergo

Caracal

215

234	Ares	253	Renoir
234	Canasta II	254	Jupiter
235	Pavia	256	Rome Skid
235	Lazio	257	Twilight
236	Кеу	258	Economy Poly
240	Milan	258	Summit Sienna
242	Florence	258	Summit Meeting
246	Kind	259	Summit Banquet
248	Pimlico	259	Cube
250	Arena	260	Club
252	Pavillion		

// 17 CAFE & DINING

284	Adapt	297	Milano
286	Ariel	298	Picasso
288	Chester	300	Picasso Lite
290	FJord	300	Ellipse
291	Benny	302	Picnic
292	BJorn	304	Stork
294	Lunar	304	Astral High
295	Sena	306	Plaza
296	Orlando	308	Morph
296	Forza	310	Folding Chair
297	Ramiro	310	Folding Chair Trolley

357	Moonstone	368	Pearl
358	Face	369	Ruby
360	Tandem	370	Juplo
362	Tub	372	Glacier
364	Tub Lux	373	Rubic
366	Children's Tub Chairs		

368 Jade

// 20 FABRIC & FINISHES

- 414 Fabric Band Guide
- 416 Fabrics
- 420 Finishes & Colours
- 423 Terms & Conditions

DELIVERY AND INSTALLATION

We are committed to giving our customers an exceptional experience. Our D&I service allows you to sit back and relax, while we efficiently deliver and install your furniture - you are the centre of this process.



With our experienced fitters overseeing the whole process from beginning to end, there's nobody who can install our furniture better than us. Once you have placed your order, we will deliver and fit within 10-15 working days. We guarantee you the install will be stress-free by implementing the following practices:

- 1. Staff will observe good housekeeping and safety policies at all times
- 2. Once you are happy, all packaging is disposed of correctly and recycled where possible
- 3. A member of our experienced D&I team will then offer you a complimentary product demonstration, to ensure you are confident and happy with your new products

It's better for everyone when things go smoothly. Please ensure that:

- You have considered the 3 Ps; the **postcode** of the delivery and install location, what products it is that you require and any problems we may run into with the install, for example, no lift or restricted access
- You carefully consider any special security requirements
- You provide on-site contact details, as you will receive a delivery date and time slot via text or email. The driver will also call on the day

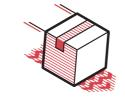






DELIVERY SERVICES

We have several delivery services available, all tailored to you and your requirements.



NEXT DAY DELIVERY

It's that simple.



5 - 7 DAY DELIVERY



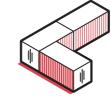
ROOM OF CHOICE

exactly how you want it.



NOMINATED DAY

do the rest.



CONTAINERISED DELIVERIES

Your high volume products never need to go out of stock again with our containerised delivery option. Order a full container of products and enjoy a significant cost saving. We receive and monitor your order, and keep you fully informed until it reaches your door. It's that easy.

If you need any more information about any of the services outlined below, please contact our Sales Team, and we will be delighted to assist you.

Need something tomorrow? Place your order with us, and we will ensure it reaches you by the next working day. No matter the order size, we can get you what you need, when you need it.

Not in a rush? Delivery for all stocked products will be on our 5-7 day service.

If you need some additional assistance, but not full delivery and installation, our Room of Choice option is the service for you. We offer a two-man delivery, to the room the products are being used. We take out all the heavy lifting and transporting of goods, leaving everything

Our priority is always making life that little bit easier for all our customers. Our Nominated Day delivery service is tailored to fit around you. You choose the day and time slot; we'll

SPACE PLANNING

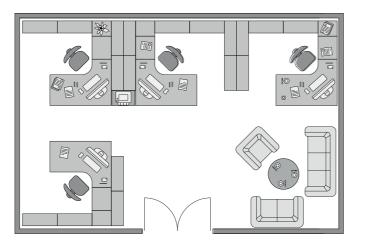
Correct planning ensures you are getting the most out of your space. We offer a space planning service which utilises the maximum capacity of your workspace safely and efficiently.



Our experienced team use the latest software to ensure a full planning service, from site surveys and 2D plans to walk-through 3D visualisations. Just give us your measurements, and we will create and suggest possible layouts to enhance your existing office space.

2D PLANS

Our 2D plans turn your measurements into a well thought out working area to suit your particular requirements. Once your furniture plan is complete, we can be as detailed as you need and display network points, lighting, heating, power, and anything else you may require. Want to hang on to a few things? Our 2D plans can show a mix of old and new furniture designed by our experienced team.




3D PLANS

We can take the 2D plan drawings a stage further by adding carpet and wall finishes, together with colour ideas to suit your corporate identity - or build on your ideas. Once created, we can produce a 3D walk-through visualisation, which enables you to see the result in a clear, concise way.

MATERIAL FINISHES

We are proud to work with a dedicated selection of the UK and Europe's longest established and best-recognised upholstery fabric, vinyl and leather manufacturers.



The fabrics we offer are a selection of the most popular within the market and are suitable for applications ranging from operator/task seating, soft seating and for the upholstery of vertical surfaces, such as desk mounted and floor standing screens.

The range of manufacturers, finishes and price bands offers a solution for all specifications and budgets - please contact us for further details or assistance.

UNLIMITED FABRICS



Where you see the above icon, the product is available upholstered to your exact specification. Choose from multiple on-trend finishes to match your market place or corporate colour scheme, or if you're looking for something different to brighten up your business environment.

FIRE RETARDENCY

The fire retardancy or CRIB rating of a particular fabric measures its ability to resist ignition from an exposed flame. There are a variety of tests for the flammability of upholstery fabrics within the UK - we have listed a brief description of those applicable to our market below (please note this is not exhaustive; if further information is required, please contact us).

Low Hazard - tested to BS7176:2007 Low Hazard fabric ratings are suitable for use within the general office environment.

CRIB 5 - This indicates a fabric has been treated and tested and is suitable for most purposes, particularly contract environments like hotels, where the impact of a fire can especially dangerous due to the volume of people.

CRIB 7 - This is a more stringent test version of CRIB 5. Fabric that passes this test is suitable for more hazardous environments like prisons or offshore installations.

All of the materials used within our furniture, seating and storage ranges are carefully selected and specified per our ISO 9001 certification. We work with globally renowned manufacturers to ensure we can bring to market quality products that stand the test of time and offer an exceptional value proposition. Our desktops and wooden storage are FSC certified MFC - Melamine Faced Chipboard.

Where environmental credentials are a significant consideration we are also able to source and recommend from a wide choice of ecological fabrics, made from recycled raw materials, or materials composed of rapidly renewable sources such as wool or innovative bast fibres from nettles, hemp or even recycled coffee sacks.

PLEASE NOTE:

Fabric Bandings - Should your fabric of choice not be listed please contact our Sales Team who will be happy to assist. Please ensure you check the suitability of your selected fabric for its application before ordering.

Leather - Priced upon application.

Fabric Swatches - We recommend that your final fabric selection is made based on a physical swatch only; we recommend you use printed swatches merely as a guide.

We have a standard colour palette of six MFC wood finishes spanning our core range of desking and storage, comprising panel end, cantilever and bench solutions specified at 25mm for all desktops. Similarly, our Regent Executive range offers two dedicated MFC wood finishes at 36mm to give a unique executive edge

Our MFC supply chain is fully FSC (Forest Stewardship Council) certified and therefore accredited to ISO 14001 and ISO 9001.

HEIGHT ADJUSTABLE

// 01

On the move, can't sit still, are you the modern mobile worker? If the answer to all the above is yes- don't worry, we've got just the thing. Our range of height adjustable desks is designed so that you can stretch your legs and increase your productivity while also carefully considering health and cleverly utilising multifunctionality.

CONTENTS

CONTRACT.

0

- 12 Height Adjustable Bench
- 14 Economy Height Adjustable Desk
- 15 Height Adjustable Desk



2 PERSON

HEIGHT ADJUSTABLE BENCH



RRP

650 - 1300 **£3854.00**

1600 650 - 1300 **£3900.00**

3200 1600 650 - 1300 **£3942.00**

w

2400

2800

D

1600





2 PERSON EXTENSION

		Dimens	sions	RRP		[Dimensio	ons	RRP
	W	D	н			W	D	н	
PRBS1280/2PX	1200	1600	650 - 1300	£1918.00	PRBSEC1263	1000	25	628	£252.00
PRBS1480/2PX	1400	1600	650 - 1300	£1941.00	PRBSEC1463	1200	25	628	£277.00
PRBS1680/2PX	1600	1600	650 - 1300	£1961.00	PRBSEC1663	1400	25	628	£302.00

		Dimens	RRP	
	W	D	Н	
PRBS1280/2P	1200	1600	650 - 1300	£1918.00
PRBS1480/2P	1400	1600	650 - 1300	£1941.00
PRBS1680/2P	1600	1600	650 - 1300	£1961.00

TOP FINISHES // FRAME FINISH




4 PERSON

PRBS1280/4P

PRBS1480/4P

PRBS1680/4P



E&EO. All items are subject to VAT, where applicable.



SCREENS

ECONOMY HEIGHT ADJUSTABLE DESK



• The economy height adjustable desk boasts an attractive, clean style with economy in mind

25^{MM} TOP THICKNESS

- Standing desks increase blood flow and improve overall health
- Preset your four optimum working heights using the built-in memory and digital display
- Twin motor
- Anti-collision
- Adjustable feet
- Featuring an adjustment range of 650-1290mm in height

HEIGHT ADJUSTABLE DESK



RECTANGULAR DESK

		Dimen	RRP	
	w	D	н	
EDKD1280CP	1200	800	650 - 1300	£1161.00
EDKD1480CP	1400	800	650 - 1300	£1227.00
EDKD1680CP	1600	800	650 - 1300	£1287.00



RECTANGULAR DESK

		Dimer	RRP	
	W	D	н	
ECSS1280CP	1200	800	630 - 1290	£830.00
ECSS1480CP	1400	800	630 - 1290	£855.00
ECSS1680CP	1600	800	630 - 1290	£880.00

TOP FINISHES // FRAME FINISH







- Height-adjustable UK made desk, perfect for converting from a traditional to a standing desk during your working day
- Standing desks increase blood flow and improves overall health
- Effortless adjustment which moves 28mm per second
- Easy to operate and use
- Heat and stain resistant 25mm top and sturdy metal frame
- Adjustable feet
- Featuring an adjustment range of 650 1300mm in height

TOP FINISHES // FRAME FINISH



BENCH DESKING

// 02

Bench desking doesn't always have to mean lots of people packed into one cramped space. The idea behind workbenches is to drive collaboration, optimise space and allow room for flexibility.

CONTENTS

- **18** Premium Bench Explanation
- 20 Premium Bench
- 22 Fixed Beam Bench Explanation
- 24 Single Bench
- 26 Back to Back Bench



PREMIUM BENCH EXPLANATION

The Premium Bench platform is a speedy and straightforward Bench system with an edge. By using a telescopic beam, it allows the system to be fully flexible by allowing the scope to construct lots of different layouts and configurations. Change needn't mean unnecessary cost.

In addition to its sliding telescopic beam, sliding top bridges 1 can replace its existing fixed ones, and an additional large capacity cable tray (2) is available to add. Both of these extra accessories further enhance this bench systems ability to facilitate various layouts by allowing easy access to cables for alteration and hide them out of the way.

Screens

A variety of screen brackets are available dependent on the type and design of screen required.

Mass cable risers 3 are available to add to the intermediate legs to enable running cables up from the floor by a simple magnetic fixing method.

Screens

Metal to metal connection allowing rigid connection for unrivaled strength

Cable tray Fitted to the underside of the desktop allowing it to hinge down from either side for easy access. Includes zip tie cable points and cable holes

> Top bracket Gives the appearance of floating tops

STEP 1

Slot adjustable beams into the end legs; noting orientation and ensuring full engagement. Adjust beams to be the correct length for the desktop being used (1200 - 1800mm). The length of the beams can be secured into place using an M4 x 15mm bolt.

Slot adjustable beams into the intermediate leg or end leg (depending upon starter or extension); ensure full engagement prior to next step.

Secure cross rails to the intermediate leg using a steel top hat and secure using 4 x M6 x 15mm connector bolts.

Secure cross rails to the end leg using a steel top hat and secure using 2 x M6 x 15mm connector bolts.

Locate desktops and secure in place using the M6 x 20mm connector bolts.

STEP 2

Attach hanging brackets to the cable tray (optional accessory). The brackets simply hook onto the adjustable beam, which gives greater flexibility for any IT department.

To fit the cable riser, bolt the hook to the underside of the intermediate leg and then hook the side panel in place. Cables are then fed into position, and hook in the opposing panel to enclose the leg.

End leg Moved to the end with each additional desk

Added into the middle with the addition of each extra desk

Intermediate leg



STEP 3

Attach screen brackets directly to the desktops using the bolts to secure these. Then simply slot the screens into place.

Tool rail and panel screens can be linked in-line with the integrated link strips supplied within each screen. Simply remove the upper or lower caps, discard one of the strips and use the remaining link strip by fitting on the centre line of the two screens, thus creating the link. To finish, re-fit the caps in place.

PREMIUM BENCH





1 PERSON STARTER

Cut-out Option	Cable Port Option	D	imensio	ns	RRP
		W	D	н	
PRB1280CO/1P	PRB1280CP/1P	1200	800	720	£361.00
PRB1480CO/1P	PRB1480CP/1P	1400	800	720	£382.00
PRB1680CO/1P	PRB1680CP/1P	1600	800	720	£402.00

1 PERSON EXT	ENSION	
Cut-out Option	Cable Port Option	Din W
PRB1280CO/1PX	PRB1280CP/1PX	1200

TPERSON EXTENSION							
	Cut-out Option	Cable Port Option	Dimensions			RRP	
			W	D	н		
	PRB1280CO/1PX	PRB1280CP/1PX	1200	800	720	£341.00	
	PRB1480CO/1PX	PRB1480CP/1PX	1400	800	720	£361.00	
	PRB1680CO/1PX	PRB1680CP/1PX	1600	800	720	£382.00	

25



2 PERSON STARTER

CABLE PORT

CUT-OUT

PRB1280CO/2P PRB1280CP/2P 1200	1600 720	£611.00	PRB1280CO/2PX	PRB1280CP/2PX	1200	1000	72.0	
		201100	FRB1200CO/2FA	FKB1200CF/2FA	1200	1600	720	£516.00
PRB1480CO/2P PRB1480CP/2P 1400	1600 720	£632.00	PRB1480CO/2PX	PRB1480CP/2PX	1400	1600	720	£536.00
PRB1680CO/2P PRB1680CP/2P 1600	1600 720	£652.00	PRB1680CO/2PX	PRB1680CP/2PX	1600	1600	720	£557.00

TOP FINISHES // FRAME FINISH



• Features a telescopic beam that allows the system to be flexible by allowing the scope to construct different configurations; this is ideal for saving costs in an evolving office





2 PERSON EXTENSION

FIXED BEAM BENCH EXPLANATION

Bench is a speedy and straightforward system to assemble, using a minimum number of tools. Bench uses laser-cut rails and end legs to allow interference fit 'splicing' of the two parts together, offering unrivalled strength and lateral stability. Fitting of the tops is the final part of this connection, effectively laminating the entire structure together.

Clever 'hinge down' cable trays can be added by merely bolting the cable tray brackets to the tops. Mass cable risers are available to add to the intermediate legs to enable running cables up from the floor by simply bolting in the hook and clipping in place.

Lastly, screens are fitted using 'metal-to-metal' connection by bolting the screen brackets to the legs and then sliding the screens onto the bracket. This connection then offers rigid screen fixing for the ability to mount monitor arms or other accessories as required. For more detail, please see the three simple steps below:

of the desktop allowing hinging down from either side for easy access. Includes zip tie cable points and cable holes

Cable tray

Fitted to the underside

Can be added into intermediate leg to help control cables

STEP 2

in place.

Cable management riser

End leg Moved to the end with each additional desk Intermediate leg Added into the middle with the addition of each extra desk

STEP 1

Slot cross rails into the end legs; noting orientation and ensuring full engagement. Secure cross rails to end legs using the M6 x 15mm connector bolts on the underside.

Slot cross rails into the intermediate leg or end leg (depending upon starter or extension); ensure full engagement prior to the next step.

Secure cross rails to the intermediate leg using M6 x 15mm connector bolts on underside. Insert end caps into open ends of cross rails. Insert desktop spacers into holes provided on legs.

Locate desktops and secure in place using the M6 x 55mm connector bolts making sure they pass through the desktop spacers, therefore, completing the frame.

E&EO. All items are subject to VAT, where applicable.



Screens

Metal to metal connection allowing rigid connection for unrivaled strength

Desktop Available in 6 finishes and 3 widths

Cable trays first need hanging brackets breaking off each end of the tray. These brackets can then be screwed directly to the pre-inserted positions on the underside of the desktops. The tray then simply hooks

To fit the cable riser, bolt the hook to the underside of the intermediate leg and then hook the side panel in place. Finally, feed cables into position, hook in the opposing panel to enclose the leg.

STEP 3

Fix the end leg brackets with M8 bolts provided, to the end legs. Then fix the intermediate brackets with the M8 bolts provided to the intermediate leg, then simply slot the screens in place.

The screens can then be linked in-line with the integrated link strips supplied within each screen. Simply remove the upper or lower caps, discard one of the strips and use the remaining link strip by fitting on the centre line of the two screens, thus creating the link. To finish, re-fit the caps in place.

SINGLE BENCH



CABLE PORT	CUT-OUT
• •	





2 PERSON

1 PERSON						2	2
Cut-out Option	Cable Port Option	Dimensions			RRP		Cu
		W	D	н			
CB1280CO/1P	CB1280CP/1P	1200	800	740	£330.00		CE
CB1480CO/1P	CB1480CP/1P	1400	800	740	£357.00		CE
CB1680CO/1P	CB1680CP/1P	1600	800	740	£371.00		CE

Cable Port Option	D	RRP		
	W	D	н	
CB1280CP/2SP	2400	800	740	£560.00
CB1480CP/2SP	2800	800	740	£620.00
CB1680CP/2SP	3200	800	740	£650.00
	CB1280CP/2SP CB1480CP/2SP	W CB1280CP/2SP 2400 CB1480CP/2SP 2800	W D CB1280CP/2SP 2400 800 CB1480CP/2SP 2800 800	W D H CB1280CP/2SP 2400 800 740 CB1480CP/2SP 2800 800 740



SINGLE EXTENSION

Cut-out Option	Cable Port Option	D	imensio	ns	RRP		l	Dimensio	ns	RRP
		W	D	н			W	D	н	
CB1280CO/1PX	CB1280CP/1PX	1200	800	740	£310.00	CB6080/1RT	600	800	740	£243.00
CB1480CO/1PX	CB1480CP/1PX	1400	800	740	£342.00	CB6010/1RT	600	1000	740	£254.00
CB1680CO/1PX	CB1680CP/1PX	1600	800	740	£356.00					

TOP FINISHES // FRAME FINISH



• Horizontal and vertical cable management options available





RETURN

Modular bench desking range, ideal for modern offices with scope to expand

2 PERSON

Cut-out Option

CB1280CO/2P

CB1480CO/2P

CB1680CO/2P

BACK TO BACK BENCH

Cable Port Option

CB1280CP/2P

CB1480CP/2P

CB1680CP/2P





25^{MM} TOP THICKNESS

5^{YR}

4 PERSON

Cable Port Option	0	Dimensio	ns	RRP
	W	D	н	
CB1280CP/4P	2400	1600	740	£898.00
CB1480CP/4P	2800	1600	740	£1008.00
CB1680CP/4P	3200	1600	740	£1062.00
	CB1280CP/4P CB1480CP/4P	W CB1280CP/4P 2400 CB1480CP/4P 2800	W D CB1280CP/4P 2400 1600 CB1480CP/4P 2800 1600	W D H CB1280CP/4P 2400 1600 740 CB1480CP/4P 2800 1600 740



2 PERSON EXTENSION

Cut-out Option	Cable Port Option	[Dimensio	ns	RRP		C	imensio	ns	RRP
		W	D	н			W	D	н	
CB1280CO/2PX	CB1280CP/2PX	1200	1600	740	£462.00	CB1660DE	1600	600	740	£222.00
CB1480CO/2PX	CB1480CP/2PX	1400	1600	740	£505.00	D-end brackets included as standard				
CB1680CO/2PX	CB1680CP/2PX	1600	1600	740	£538.00	D-end only fits a 2 person unit				

TOP FINISHES // FRAME FINISH

D

1600

1600

1200

1400

н

1600 1600 740 **£631.00**

RRP

740 **£549.00**

740 **£603.00**



· Horizontal and vertical cable management options available





D-END

Modular bench desking range, ideal for modern offices with scope to expand

DESKING

// 03

We believe that a desk isn't just a place that you do your work; it's your personal space and therefore, an extension of your personality. Our desking ranges have been carefully selected to cater for you, and your working environments.

E&EO. All items are subject to VAT, where applicabl

CONTENTS

- **30** Cable Managed Leg
- 32 Goalpost Leg
- **34** Panel Plus
- 36 Panel
- **38** Twin Upright
- 40 Single Upright
- 42 Eco 1844 Desk Accessories



CABLE MANAGED LEG



RECTANGULAR WAVE LH WAVE RH RADIAL LH RADIAL LH RADIAL RH





600 DEEP RECTANGULAR DESK

	D	imensio	ns	RRP	
	W	D	н		
CAB8060REC	800	600	730	£242.00	
CAB1260REC	1200	600	730	£302.00	
CAB1460REC	1400	600	730	£312.00	
CAB1660REC	1600	600	730	£322.00	
CAB1860REC	1800	600	730	£332.00	

TOP FINISHES // FRAME FINISH

DW

DARK WALNUT |wн| //

wн

800 DEEP RECTANGULAR DESK

	D	Dimensions				
	W	D	н			
CAB8080REC	800	800	730	£252.00		
CAB1280REC	1200	800	730	£312.00		
CAB1480REC	1400	800	730	£322.00		
CAB1680REC	1600	800	730	£332.00		
CAB1880REC	1800	800	730	£342.00		



WAVE DESK

			Dime	nsions		RRP				Dime	nsions		RRP
		W	D	н	D²				w	D	Н	D²	
CAB1410LHWAV	L/H	1400	1000	730	800	£352.00	CAB1212(*)RAD	L/H & R/H	1200	1200	730	800	£375.00
CAB1410RHWAV	L/H	1400	1000	730	800	£352.00	CAB1412(*)RAD	L/H & R/H	1400	1200	730	800	£400.00
CAB1610LHWAV	R/H	1600	1000	730	800	£372.00	CAB1612(*)RAD	L/H & R/H	1600	1200	730	800	£428.00
CAB1610RHWAV	R/H	1600	1000	730	800	£372.00	CAB1812(*)RAD	L/H & R/H	1800	1200	730	800	£438.00
							* Please specify LH c	or RH in code, e	e.g CAB1	212 LH R	AD for	left han	d desk

For stocked screens, see page 60





RADIAL DESK

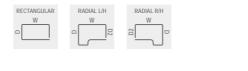
• Integrated cable management to ensure a safe and tidy work space

GOALPOST LEG





25^{MM} TOP THICKNESS





RECTANGULAR DESK WITH RETURN

		C	Dimensio	ns	RRP			C	imensio	ns	RRP
		w	D	н				W	D	н	
GP1680LHRET	L/H	1600	1800	730	£402.00	GP1212(*)RAD	L/H & R/H	1200	1200	730	£350.00
GP1680RHRET	R/H	1600	1800	730	£402.00	GP1412(*)RAD	L/H & R/H	1400	1200	730	£380.00
GP1880LHRET	L/H	1800	1800	730	£413.00	GP1612(*)RAD	L/H & R/H	1600	1200	730	£402.00
GP1880RHRET	R/H	1800	1800	730	£413.00	GP1812(*)RAD	L/H & R/H	1800	1200	730	£420.00

For stocked screens, see page 60

600 DEEP RECTANGULAR DESK

	D	imensio	ns	RRP	
	W	D	н		
GP1260REC	1200	600	730	£242.00	C
GP1460REC	1400	600	730	£252.00	C
GP1660REC	1600	600	730	£272.00	C
GP1860REC	1800	600	730	£282.00	C

800 DEEP RECTANGULAR DESK

	C	imensio	ns	RRP
	W	D	н	
GP1280REC	1200	800	730	£252.00
GP1480REC	1400	800	730	£262.00
GP1680REC	1600	800	730	£282.00
GP1880REC	1800	800	730	£292.00

TOP FINISHES // FRAME FINISHES







RADIAL DESK

* Please specify LH or RH in code, e.g GP1212LHRAD for left hand desk

Ultra modern goalpost leg with shallow modesty panel

PANEL PLUS



RRP

730 **£227.00**

730 **£260.00**

730 **£270.00**

£184.00

н

730

1800 800 730 **£298.00**

Dimensions

D

800

800

800

1600 800

w

800

1200

1400





800 DEEP RECTANGULAR DESK

600 DEEP RECTANGULAR DESK

	[Dimensio	ons	RRP	
	W	D	н		
PP8060REC	800	600	730	£177.00	PP8080REC
PP1260REC	1200	600	730	£217.00	PP1280REC
PP1460REC	1400	600	730	£250.00	PP1480REC
PP1660REC	1600	600	730	£260.00	PP1680REC
PP1860REC	1800	600	730	£286.00	PP1880REC







WAVE DESK

			Dime	nsions		RRP				Dime	nsions		RRP
		w	D	н	D²				W	D	н	D²	
PP1410LHWAV	L/H	1400	1000	730	800	£282.00	PP1212(*)RAD	L/H & R/H	1200	1200	730	800	£252.00
PP1410RHWAV	R/H	1400	1000	730	800	£282.00	PP1412(*)RAD	L/H & R/H	1400	1200	730	800	£282.00
PP1610LHWAV	L/H	1600	1000	730	800	£302.00	PP1612(*)RAD	L/H & R/H	1600	1200	730	800	£292.00
PP1610RHWAV	R/H	1600	1000	730	800	£302.00	PP1812(*)RAD	L/H & R/H	1800	1200	730	800	£382.00

• All desks come with white legs and modesty panels

- Metal to metal fixings for added strength
- Adjustable feet for levelling on uneven floors
- For stocked screens, see page 60





RADIAL DESK

* Please specify LH or RH in code, e.g PP1212LHRAD for left hand desk

Contemporary panel desk with integrated grey cable ports

PANEL



RECTANGULAR WAVE LIH WAVE RIH RADIAL LIH RADIAL RIH





600 DEEP RECTANGULAR DESK

	C	Dimensio	ns	RRP	
	W	D	н		
PAN8060REC	800	600	730	£177.00	
PAN1260REC	1200	600	730	£217.00	
PAN1460REC	1400	600	730	£250.00	
PAN1660REC	1600	600	730	£260.00	
PAN1860REC	1800	600	730	£286.00	

800 DEEP RECTANGULAR DESK

	D	ns	RRP	
	W	D	н	
PAN8080REC	800	800	730	£184.00
PAN1280REC	1200	800	730	£227.00
PAN1480REC	1400	800	730	£260.00
PAN1680REC	1600	800	730	£270.00
PAN1880REC	1800	800	730	£298.00

TOP FINISHES // FRAME FINISH





WAVE DESK

			Dime	nsions		RRP				Dime	nsions		RRP
		w	D	н	D²				W	D	н	D²	
PAN1410LHWAV	L/H	1400	1000	730	800	£282.00	PAN1212(*)RAD	L/H & R/H	1200	1200	730	800	£252.00
PAN1410RHWAV	R/H	1400	1000	730	800	£282.00	PAN1412(*)RAD	L/H & R/H	1400	1200	730	800	£282.00
PAN1610LHWAV	L/H	1600	1000	730	800	£302.00	PAN1612(*)RAD	L/H & R/H	1600	1200	730	800	£292.00
PAN1610RHWAV	R/H	1600	1000	730	800	£302.00	PAN1812(*)RAD	L/H & R/H	1800	1200	730	800	£382.00

- Metal to metal fixings for strength
- Adjustable feet for levelling on uneven floors
- For stocked screens, see page 60





RADIAL DESK

* Please specify LH or RH in code, e.g PAN1212LHRAD for left hand desk

Contemporary panel desk with integrated grey cable ports

TWIN UPRIGHT LEG





25

OP HICKNESS

600 DEEP RECTANGULAR DESK

	D	Dimensio	ns	RRP	
	W	D	н		
TWU8060REC	800	600	730	£177.00	Т
TWU1260REC	1200	600	730	£217.00	Т
TWU1460REC	1400	600	730	£250.00	Т
TWU1660REC	1600	600	730	£260.00	Т
TWU1860REC	1800	600	730	£286.00	Т

TOP FINISHES // FRAME FINISH

DW

wн //

wн

800 DEEP RECTANGULAR DESK

	D	Dimensions				
	W	D	н			
TWU8080REC	800	800	730	£184.00		
TWU1280REC	1200	800	730	£227.00		
TWU1480REC	1400	800	730	£260.00		
TWU1680REC	1600	800	730	£270.00		
TWU1880REC	1800	800	730	£298.00		

RECTANGULAR WAVE LIH WAVE RIH RADIAL LIH RADIAL RIH

WAVE DESK

			Dime	nsions		RRP				Dime	nsions		RRP
		W	D	Н	D²				W	D	н	D²	
TWU1410LHWAV	L/H	1400	1000	730	800	£282.00	TWU1212(*)RAD	L/H & R/H	1200	1200	730	800	£252.00
TWU1410RHWAV	R/H	1400	1000	730	800	£282.00	TWU1412(*)RAD	L/H & R/H	1400	1200	730	800	£282.00
TWU1610LHWAV	L/H	1600	1000	730	800	£302.00	TWU1612(*)RAD	L/H & R/H	1600	1200	730	800	£292.00
TWU1610RHWAV	R/H	1600	1000	730	800	£302.00	TWU1812(*)RAD	L/H & R/H	1800	1200	730	800	£382.00
							* Please specify LH	or RH in code, e	e.g TWU	1212 LH I	RAD for	left ha	nd desk

• A cost-effective workstation range with white or silver cantilever legs and a range of wooden desktop finishes

- Grey cable ports supplied as standard
- Adjustable feet for levelling on uneven floors
- For stocked screens, see page 60





RADIAL DESK

SINGLE UPRIGHT LEG



RECTANGULAR WAVE LIH WAVE RIH RADIAL LIH RADIAL RIH



600 DEEP RECTANGULAR DESK

	C	imensio	ns	RRP	
	W	D	н		
SU8060REC	800	600	730	£177.00	
SU1260REC	1200	600	730	£217.00	
SU1460REC	1400	600	730	£250.00	
SU1660REC	1600	600	730	£260.00	
SU1860REC	1800	600	730	£286.00	

TOP FINISHES // FRAME FINISH

DW

wн //



800 DEEP RECTANGULAR DESK

wн

	D	ns	RRP	
	W	D	н	
SU8080REC	800	800	730	£184.00
SU1280REC	1200	800	730	£227.00
SU1480REC	1400	800	730	£260.00
SU1680REC	1600	800	730	£270.00
SU1880REC	1800	800	730	£298.00



WAVE DESK

			Dime	nsions		RRP					Dime	nsions		RRP
		W	D	н	D²					W	D	н	D²	
SU1410LHWAV	L/H	1400	1000	730	800	£282.00	SU1212(*)F	AD	L/H & R/H	1200	1200	730	800	£252.00
SU1410RHWAV	R/H	1400	1000	730	800	£282.00	SU1412(*)F	AD	L/H & R/H	1400	1200	730	800	£282.00
SU1610LHWAV	L/H	1600	1000	730	800	£302.00	SU1612(*)F	AD	L/H & R/H	1600	1200	730	800	£292.00
SU1610RHWAV	R/H	1600	1000	730	800	£302.00	SU1812(*)F	RAD	L/H & R/H	1800	1200	730	800	£382.00

Modern cantilever leg desk with integrated grey cable ports

- Adjustable feet for levelling on uneven floors
- Modesty panels included
- For stocked screens, see page 60





RADIAL DESK

* Please specify LH or RH in code, e.g SU1212 ${\rm LHRAD}$ for left hand desk

rated grey cable ports n floors

ECO 18



SINGLE DESK

	D	Dimensions				
	W	D	н			
EF1275REC	1200	750	730	£151.00		
EF1575REC	1500	750	730	£181.00		
EF1875REC	1800	750	730	£191.00		



18^{MM} TOP THICKNESS

5^{YR} COMPONENT GUARANTEE

SINGLE DESK & 2 DRAWER PEDESTAL

	D	Dimensions				
	W	D	н			
EF1275REC2DP	1200	750	730	£252.00		
EF1575REC2DP	1500	750	730	£282.00		
EF1875REC2DP	1800	750	730	£282.00		



SINGLE DESK & 3 DRAWER PEDESTAL

	D	Dimensions			
	W	D	н		
EF1275REC3DP	1200	750	730	£252.00	
EF1575REC3DP	1500	750	730	£282.00	
EF1875REC3DP	1800	750	730	£282.00	



SINGLE DESK & 2 + 3 DRAWER PEDESTALS

	Dimensions			RRP
	W	D	н	
EF1575REC5DP	1500	750	730	£352.00
EF1875REC5DP	1800	750	730	£382.00



PANEL DESK

	D	Dimensions		
	W	D	н	
EP1075REC	1000	750	726	£141.00
EP1275REC	1200	750	726	£151.00
EP1575REC	1500	750	726	£171.00



2 & 3 DRAWER MOBILE PEDESTALS

			Dimensions			RRP
			W	D	Н	
0	EMP2D	2 Drawer	1500	750	525	£181.00
D	EMP3D	3 Drawer	1800	750	525	£181.00
`						





E&EO. All items are subject to VAT, where applicable.



DESK ACCESSORIES



POLE MOUNTED MONITOR ARM

		RRP
МВМА	Available in black, silver and white	£78.00

- Cable management clips
- Includes pre-assembled clamp and through desk fixing
- Installed in under 2 minutes without the use of any tools



SINGLE SPRING ASSISTED MONITOR ARM

SGAMA	Available in black and white	

• Discrete cable management



DESKTOP POWER MODULES

		RRP
DM02	2 power sockets & twin USB ports	£160.00
DM03	2 power sockets, twin USB ports & 1 data port	£176.00
DM04	2 power sockets & 2 data ports	£94.00

• Does not come with power lead as standard

- Available in black and white
- Clamps to the back of the desk
- Sockets all individually fused plus 1 spare fuse per socket in unique holder



TWIN POLE MOUNTED MONITOR ARM

		RRP
MBTA	Available in black, silver and white	£114.00
Cable mai	nagement clips	

- Includes pre-assembled clamp and through desk fixing
- Installed in under 2 minutes without the use of any tools



RRP

£382.00

TWIN SPRING ASSISTED MONITOR ARM

TGAMA	Available in black and white	

Discrete cable management

RRP

£259.00

• Screens must be the same make, size and weight on either side



POWER MODULES

		RRP
РМ2ВК	Power module	£183.00
РМСВЗМ	3m power cable	£30.00

• Power module cable: 1 x UK socket, 2 x smart charge, 500mm lead, 3m length • Fits in cable port hole

E&EO. All items are subject to VAT, where applicable.





MAINS LEAD TO 3 POLE FEMALE CONNECTOR

	Length	RRP			RRP
PMCB2M	2m	£27.00	UPM203	2 point power socket	£42.00
РМСВЗМ	3m	£30.00	UPM303	3 point power socket	£58.00
PMCB4M	4m	£35.00	UPM403	4 point power socket	£68.00
РМСВ5М	5m	£39.00	Power Mer	lules can be linked in series with conne	ctor loads (soo bolow



MAGNETIC SINGLE CABLE RISER

	Colour	RRP
CABMCRSV	Silver	£21.00
CABMCRWH	White	£21.00

• Fits Goalpost leg desk, Premium Bench and Bench

• A sturdy steel mesh basket ensures cables are neat, safe and visible

• Can be cut to required length

BASKET STYLE CABLE TRAY

		Dimensions W	RRP
WB800SV	For 800 desk	600	£51.00
WB1000SV	For 1000 desk	800	£58.00
WB1200SV	For 1200 desk	1000	£61.00
WB1400SV	For 1400 desk	1200	£67.00
WB1600SV	For 1600 desk	14800	£73.00

44



POWER MODULES

- Power Modules can be linked in series with connector leads (see below connector leads)
- UK individually fused 5A power sockets
- Only available in black



VERTICAL CABLE MANAGER

		RRP
CBS	Available in black, silver and white	£38.00

- Flexible design provides protection and movement
- Can accommodate cables totalling up to approximately 2.5cm x 2.5cm



SCREENS

//04

Collaborative working is a must when you're in an office environment, but it doesn't mean you can't have privacy. We can ensure you have the correct amount of personal space and privacy while working alongside and opposite colleagues. Our wide range of screens also allow you to attach storage solutions such as paper trays and pen potholders.

60 Mangnum Screens

CONTENTS

- **48** Divide Type 1 Screen Single Toolrail
- **49** Divide Type 2 Screen Triple Toolrail
- **50** Mobile Screens
- 52 Contempo Screens
- 53 Elco Screens
- 54 Lyle Desk Screens
- **55** Toolrail Screens
- 56 Panel Screens
- **57** Screen Accessories
- 58 Screen Finish Guide



DIVIDE TYPE 1 SCREEN - SINGLE TOOLRAIL





FABRIC FINISH // FRAME FINISH



- 30mm screen thickness
- Robust aluminium extruded frame
- Fully upholstered in fire retardant fabric
- Straight top screen profile
- Integral linking strip
- Superior build quality
- Lightweight construction
- Epoxy powder coated frame available in white or silver
- Comes with black feet as standard
- Stabilising foot available. Please order two Delta feet for each screen

	Dime	nsions	RRP			Dimensions		RRP
	W	н				W	н	
TKFST1Z0810UN	800	1125	£337.00	т	KFST1Z0815UN	800	1500	£362.00
TKFST1Z1010UN	1000	1125	£388.00	т	KFST1Z1015UN	1000	1500	£415.00
TKFST1Z1210UN	1200	1125	£388.00	т	KFST1Z1215UN	1200	1500	£415.00
TKFST1Z1410UN	1400	1125	£415.00	т	KFST1Z1415UN	1400	1500	£440.00
TKFST1Z1610UN	1600	1125	£415.00	Т	KFST1Z1615UN	1600	1500	£440.00
TKFST1Z1810UN	1800	1125	£440.00	т	KFST1Z1815UN	1800	1500	£491.00
TKFST1Z0812UN	800	1200	£337.00	т	KFST1Z0818UN	800	1800	£415.00
TKFST1Z1012UN	1000	1200	£388.00	т	KFST1Z1018UN	1000	1800	£440.00
TKFST1Z1212UN	1200	1200	£388.00	Т	KFST1Z1218UN	1200	1800	£440.00
TKFST1Z1412UN	1400	1200	£415.00	т	KFST1Z1418UN	1400	1800	£466.00
TKFST1Z1612UN	1600	1200	£415.00	Т	KFST1Z1618UN	1600	1800	£466.00
TKFST1Z1812UN	1800	1200	£466.00					



DIVIDE TYPE 2 SCREEN - TRIPLE TOOLRAIL











- 30mm screen thickness
- Robust aluminium extruded frame
- Fully upholstered in fire retardant fabric
- Straight top screen profile
- Integral linking strip
- Superior build quality
- Lightweight construction
- Stabilising foot available. Please order two Delta feet for each screen
- Epoxy powder coated frame available in white or silver

	Dimensions		RRP
	w	н	
TKFST2Z0810UN	800	1125	£352.00
TKFST2Z1010UN	1000	1125	£404.00
TKFST2Z1210UN	1200	1125	£404.00
TKFST2Z1410UN	1400	1125	£456.00
TKFST2Z1610UN	1600	1125	£456.00
TKFST2Z1810UN	1800	1125	£476.00
TKFST2ZDFOOT - Delta foot (each)			£33.00

MOBILE SCREENS



FABRIC FINISH // FRAME FINISH





FABRIC FINISH // FRAME FINISH



n

TYPE 2 - TRIPLE TOOLRAIL

	Dime	nsions	RRP
	w	н	
TKT2SKT0815UN	800	1500	£558.00
TKT2SKT1015UN	1000	1500	£621.00
TKT2SKT0818UN	800	1800	£573.00
TKT2SKT1018UN	1000	1800	£662.00



TYPE 3 - HALF GLAZED

	Dime	ensions	RRP
	W	н	
TKT3SKT0815UN	800	1500	£621.00
TKT3SKT1015UN	1000	1500	£646.00
TKT3SKT0818UN	800	1800	£646.00
TKT3SKT1018UN	1000	1800	£672.00

TYPE 1 - SINGLE TOOLRAIL	

Dimensions		RRP
w	н	
800	1500	£543.00
1000	1500	£621.00
800	1800	£558.00
1000	1800	£646.00
	W 800 1000 800	W H 800 1500 1000 1500 800 1800

* Priced in Band 1 fabric

E&EO. All items are subject to VAT, where applicable.





TYPE 4 - FULLY GLAZED

	Dime	nsions	RRP
	W	н	
TKT4SKT0815UN	800	1500	£672.00
TKT4SKT1015UN	1000	1500	£697.00
TKT4SKT0818UN	800	1800	£697.00
TKT4SKT1018UN	1000	1800	£723.00

CONTEMPO SCREENS



RRP

380 **£229.00**

380 **£250.00**

380 **£270.00**

Dimensions W

1200

1400

1600

н

ELCO SCREENS






TYPE 3 - CHAMFER

TYPE 1 - ROUNDED

	Dime	Dimensions		Dimensions RRP		
	W	н				
TKT1COSY12UN	1200	380	£229.00	TKT3COSY12UN		
TKT1COSY14UN	1400	380	£250.00	TKT3COSY14UN		
TKT1COSY16UN	1600	380	£270.00	TKT3COSY16UN		






CONTEMPO, ELCO & LYLE BRACKETS

1 These are fitted with a 'metal-to-screen' connection bracket and requires 2 x TKDMSTRSC per screen

Contempo, Elco & Lyle Brackets RRP TKDMSTRSC £19.00





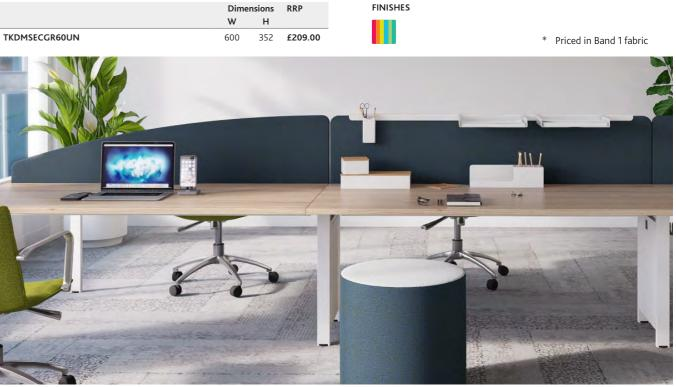
STRAIGHT

	Dimensions		RRP
	W	н	
TKDMSECST12UN	1200	380	£146.00
TKDMSECST14UN	1400	380	£156.00
TKDMSECST16UN	1600	380	£177.00



GRIP

	Dimensions		RRP
	W	н	
TKDMSECGR60UN	600	352	£209.00








ARC

	Dime	nsions	RRP
	W	н	
TKDMSECA12UN	1200	380	£146.00
TKDMSECA14UN	1400	380	£156.00
TKDMSECA16UN	1600	380	£177.00


- Defines the working zone on bench and desk systems
- Allows privacy; increasing productivity
- 25mm screen thickness
- Fully upholstered screen with matching fabric trim
- Fully upholstered in fire retardant fabric
- Accessory hanging facility available, see page 57
- Radiused on all four corners
- Superior build quality
- Grip is simple and fast to reposition no bracket needed
- // NOTE: Only fits 25mm desktops

LYLE DESK SCREENS



STRAIGHT

	Dime	Dimensions	
	W	Н	
TKDMSLYST10UN	1000	380	£104.00
TKDMSLYST12UN	1200	380	£114.00
TKDMSLYST14UN	1400	380	£124.00
TKDMSLYST16UN	1600	380	£135.00




5^{YR}

TO DRDER

WAVE

nensions	RRP
н	
380	£104.00
380	£114.00
380	£124.00
380	£135.00
	380



ARC

	Dime	nsions	RRP
	W	н	
TKDMSLYA10UN	1000	380	£104.00
TKDMSLYA12UN	1200	380	£114.00
TKDMSLYA14UN	1400	380	£124.00
TKDMSLYA16UN	1600	380	£135.00

• See page 52 for brackets

FABRIC FINISH // TRIM FINISH



* Priced in Band 1 fabric

TOOLRAIL SCREENS



TYPE 2 TOOLBAR

	Dime	nsions	RRP		Dime	nsions	RRP
	W	н			W	н	
TKDMSTR12UN	1200	380	£232.00	TKDMSTR80RUN	785	380	£126.00
TKDMSTR14UN	1400	380	£243.00				
TKDMSTR16UN	1600	380	£254.00				



TYPE 3 HALF GLAZED


	Dime	nsions	RRP		Dime	nsions	RRP
	W	н			W	н	
TKDMSHG12UN	1200	380	£209.00	TKDMSHG80RUN	785	380	£177.00
TKDMSHG14UN	1400	380	£229.00				
TKDMSHG16UN	1600	380	£250.00				

TOOLRAIL & PANEL BRACKETS

These are fitted with 'metal-to-metal' connection brackets as follows:

3 1 Back to back Bench requires 1 x TKDMSENDSCP per screen • Mid run return screens requires 1 x TKDMSRETSCB, which includes 1 x TKDMSRETSC to clamp the leading edge of the screen and (come in pairs) 4 1 x TKSLINKKIT to join the return screen to the spine screens 2 Single Bench requires 2 x TKDMSTRSC per screen • End of run return screens requires 1 x TKDMSRETEORSCB, which includes 1 x TKDMSRETEORSC and 1 x TKSLINKKIT SINGLE BENCH **4 PERSON BACK** Toolrail & Panel Brackets RRP TO BACK BENCH TKDMSENDSCP £40.00 TKDMSTRSC £19.00 TKDMSRETSCB £33.00 TKDMSRETEORSCB £33.00

Toolrail & Panel can be fitted as return screens on Bench. Each return screen requires brackets as follows:





5[°]

TYPE 2 RETURN TOOLBAR



TYPE 3 RETURN HALF GLAZED

PANEL SCREENS



SCREEN ACCESSORIES



TYPE 5 WAVE

	Dime	nsions	RRP
	W	Н	
TKDMSW12UN	1200	380	£126.00
TKDMSW14UN	1400	380	£146.00
TKDMSW16UN	1600	380	£167.00



TYPE 5 RETURN WAVE

	Dime	Dimensions	
	W	Н	
TKDMSW80RUN	785	380	£105.00





TYPE 6 ARC

	Dime	ensions	RRP
	W	н	
TKDMSA12UN	1200	380	£126.00
TKDMSA14UN	1400	380	£146.00
TKDMSA16UN	1600	380	£167.00

TYPE 6 RETURN ARC

	Dimer	nsions	RRP
	W	н	
TKDMSA80RUN	785	380	£105.00



TYPE 7 STRAIGHT PVC TOP

	Dime	nsions	RRP
	W	н	
TKDMSP12	1200	380	£144.00
TKDMSP14	1400	380	£148.00
TKDMSP16	1600	380	£155.00



TYPE 7 RETURN STRAIGHT PVC TOP

	Dimens	Dimensions	
	W	н	
TKDMSP80RUN	785	380	£105.00

FABRIC FINISH // FRAME FINISH





ACCESSORY RAIL

	Dimensions		RRP
	Rail Width	To Fit Screen Width	
TKDMSTR08AR	600	800	£26.00
TKDMSTR10AR	800	1000	£28.00
TKDMSTR12AR	1000	1200	£31.00
TKDMSTR14AR	1200	1400	£33.00
TKDMSTR16AR	1400	1600	£38.00



TOOLRAIL ACCESSORIES

	Dimensions	RRP	
TKDMSTRPTA4	A4 Letter Tray	£30.00	
TKDMSTRPEN	Pencil Pot	£25.00	FINISHES
TKDMSTRTP	Trinket Pot	£25.00	
TKDMSTRPH	Phone Holder	£25.00	WH SV
	in indee i be		

56



- Handy accessory rail simply slots over the top of a straight screen, allowing screen accessories to be utilised
- Available in 5 different widths to suit varying screen sizes
- Epoxy powder coated to match desk frames
- // NOTE: Sizes are to suit screen size actual lengths are 200mm shorter

FINISHES





Phone Holder

- A unique set of screen hung accessories to provide personal storage above the desk
- All accessories can be hung from the Elco accessory rail and Toolrail screens
- The phone holder is compatible with a wide range of smartphones, such as an Iphone X for size reference
- The pencil and trinket pots help tidy worksurfaces by lifting personal effects off the desktop
- Available in white and silver finish

SCREEN FINISH GUIDE

Too much choice? Let us help you with that. Whether it's a Granite grey, an Ocean blue or a Jezebel red; we've created a guide to help you pick your perfect fabric.

Should you need more information regarding screen finishes and their application, please give us a call.

TOOLRAIL / PANEL / DIVIDE / MOBILE SCREENS

Screen Fabric Bands				
Band 1	Band 2	Band 3	Band 4	
Cara	Lucia	Gravity	24/7 Flax	
	L2	Advantage	24/7+	
	Racer	Manhattan	Main Line Flax	
	Phoenix	Canopy	Hi-Tech	
	Era	Sprint	Synergy	
	Castillo	Xtreme	Hemp	
	Citadel	Chateau	Landscape Synergy	
	Sonus	X2	Silk	
	Rivet	Velocity	Intervene Plain & Texture	
	Lucia CS	Nexus	Blazer	
		Blazer Lite	Aquarius	
		Urban	Track	
		Synergy 170	Oxygen	
		Main Line Plus	Halcyon - Linden	
		Aspect	Halcyon - Cedar	
		Patina	Halcyon - Poplar	

ELCO SCREENS

Screen Fabric Bands					
Band 1	Band 2	Band 3	Band 4		
Cara	Lucia	Nexus	-		
	L2	Blazer Lite			
	Racer	Synergy 170			
	Era				
	Castillo				
	Sonus				
	Lucia CS				

CONTEMPO SCREENS

Screen Fabric Bands				
Band 1	Band 2	Band 3	Band 4	
-	-	Blazer Lite	-	

PERSPEX SELECTION

Colour	Toolrail	Divide	Mobile
Aurora Violet	٠	٠	•
Perfect Plum	•	•	•
Acid Green	•	•	-
Chilli Red	•	•	•
Mandarin Orange	•	•	•
Lime Zest	•	•	•
Glacier Green	•	•	•
Electric Blue	•	•	•
Polar White	•	•	•
Slate Grey	•	•	•
Opal (drywipe)	-	-	•



E&EO. All items are subject to VAT, where applicable.





MAGNUM SCREENS



FINISHES

- Strong and durable construction
- Made from fire retardant materials
- Feet included

FLOOR STANDING SCREEN

	Dimensions			RRP
	W	D	н	
FST1212S	1200	25	1200	£209.00
FST1216S	1200	25	1600	£234.00
FST1218S	1200	25	1800	£260.00
FST1412S	1400	25	1200	£234.00
FST1416S	1400	25	1600	£260.00
FST1418S	1400	25	1800	£285.00
FST1612S	1600	25	1200	£260.00
FST1616S	1600	25	1600	£285.00
FST1618S	1600	25	1800	£311.00



STRAIGHT SCREEN

	Dimensions RRP			RRP
	W	D	н	
DMS1200S	1200	25	400	£91.00
DMS1400S	1400	25	400	£101.00
DMS1600S	1600	25	400	£111.00
DMS1800S	1800	25	400	£121.00





5^{YR}

- Strong and durable construction
- Made from fire retardant materials
- G-clamp brackets included

WOODEN STORAGE

// 05






CONTENTS

- 64 Wooden Pedestals
- 65 Wooden Filing
- 66 Wooden Bookcases
- 67 Wooden Cupboards
- 68 One Panel Plus

62

- 69 Eco 18 Premium Bookcases & Cupboards
- 69 Eco 18 Bookcases & Cupboards



WOODEN PEDESTALS





UNDER DESK STATIC PEDESTAL

	Dimensions			RRP	
	W	D	н		
TESUDP3	404	500	690	£276.00	



5[°]

A4

100% BOTTOM DRAWER EXTENSION

FS SUSPENSION FILING

3 DRAWER DESK HIGH MOBILE PEDESTAL

	[Dimensio	ns	RRP
	W	D	н	
TESUHMP3	400	500	636	£276.00

WOODEN FILING



DESK HIGH PEDESTAL

	D	imensio	ns	RRP		C	Dimensio	ns	RRP
	W	D	н			W	D	н	
TESDHP3	404	600	730	£276.00	TKDH800SF	800	600	730	£658.00
TESDHP3/800	404	800	730	£347.00					



2 DRAWER MOBILE PEDESTAL

	Dimensions			RRP	
	W	D	н		
TESMP2	404	500	595	£196.00	



3 DRAWER MOBILE PEDESTAL

	[Dimensio	ns	RRP
	W	D	н	
TESMP3	400	500	595	£196.00

// NOTE: Does not support A4 or Foolscap filing



2 & 3 DRAWER FILING CABINETS

	Dimensions		RRP	4 DRAWER FILING CABINET					
	W	D	Н			r	Dimensio	nc	RRP
TES2FC	464	600	710	£352.00		w	D	H	KKF
TES3FC	464	600	1030	£382.00	TES4FC	464	600	1365	£483.00







2 DRAWER FIXED PEDESTAL

	C	Dimensions		
	W	D	н	
TESHP2	404	500	495	£191.00
TESHP2/655	404	655	495	£193.00

// NOTE: TESHP2/655 can only be used with single upright desks



3 DRAWER FIXED PEDESTAL

	1	Dimensions		
	W	D	н	
TESHP3	400	500	495	£191.00
TESHP3/655	400	655	495	£193.00

// NOTE: TESHP3/655 can only be used with single upright desks. Does not support A4 or Foolscap filing











ANTI-TILT





HEAVY DUTY SIDE FILER





WOODEN BOOKCASES





- 18mm one piece MFC back panel
- 25mm top and bottom panels
- Black adjustable feet for levelling
- Fully adjustable shelves











18^{MM} SHELVES & BACK THICKNESS

5^{YR} PONENT RANTEE





- 18mm one piece MFC back panel
- 25mm top and bottom panels
- Lockable doors with silver handles
- Black adjustable feet for levelling

	Shelves	Dimensions		ns	RRP
		W	D	н	
WDS745CP	1	800	450	730	£242.00
WDS845CP	1	800	450	800	£242.00
WDS1045CP	2	800	450	1000	£302.00
WDS1245CP	3	800	450	1200	£342.00
WDS1645CP	3	800	450	1600	£362.00
WDS1845CP	4	800	450	1800	£382.00
WDS2045CP	4	800	450	2000	£423.00

// WOODEN STORAGE

PANEL PLUS CUPBOARDS



DOOR FINISHES // FRAME FINISH



- 18mm one piece MFC back panel
- Lockable doors with silver handles



ECO 18 PREMIUM BOOKCASES & CUPBOARDS





ECO 18 BOOKCASES & CUPBOARDS



18^{MM} SHELVES & BACK THICKNESS



- 18mm shelves & backs

		Shelves	Dimensions			RRP
			W	D	н	
EP750BC	Bookcase	1	750	400	726	£201.00
EP800BC	Bookcase	1	750	400	800	£131.00
EP1200BC	Bookcase	2	750	400	1200	£151.00
EP1600BC	Bookcase	3	750	400	1600	£181.00
EP2000BC	Bookcase	4	750	400	2000	£217.00
EP800CP	Cupboard	1	750	400	800	£222.00
EP1200CP	Cupboard	2	750	400	1200	£263.00
EP1600CP	Cupboard	3	750	400	1600	£292.00
EP2000CP	Cupboard	4	750	400	2000	£317.00

wн

2^{YR} ONENT GUARANTEE

3™ BACK THICKNESS

- 3mm one piece MFC back panel
- Floating shelves (apart from 1750 high which has 1 fixed shelf)
- Wood finishes match Eco 18 range only

		Shelves	Dimensions		ns	RRP
			w	D	н	
E800BC	Bookcase	1	750	400	800	£121.00
E1200BC	Bookcase	2	750	400	1200	£156.00
E1750BC	Bookcase	3	750	400	1750	£186.00
E800CP	Cupboard	1	750	400	800	£201.00
E1200CP	Cupboard	2	750	400	1200	£257.00
E1750CP	Cupboard	3	750	400	1750	£287.00

STEEL STORAGE

// 06

CONTENTS

- 72 Talos Steel Pedestals
- 73 Talos Filing Cabinets
- Bisley Classic Filing 74
- Bisley Contract Filing 74 75 Bisley A4 Personal Home Filing
- 75 Bisley A4 Home Filing
- 76 Bisley Multidrawers
- 77 Bisley Essentials Side Filers
- 78 Talos Tambours
- 79
- **Bisley Essentials Tambours**

- 80 Talos Cupboards 81
- Bisley Contract Cupboards Bisley Essentials Cupboards 81
- 82 Office Plan Chests
- 83 Office Lockers
- 84 Fire Resistant Safes
- 86 Safes
- 88 Standard Lockers
- 90 Multi-purpose Lockers
- 91 All White Lockers

- 92 Personal Effects Lockers
- 93 High Capacity Storage Cupboards
- 94 Dangerous Substance Safety Cabinets
- 95 Low Height Lockers




-



-




TALOS STEEL PEDESTALS



MOBILE PEDESTAL

	[RRP			
	W	D	Н		
TKUSMP3	380	470	615	£257.00	Т

• Pen tray included with this model



7^{YR} COMPONENT GUARANTEE

SLIMLINE MOBILE PEDESTAL

			Dimensio	RRP	
		W	D	н	
7.00	TKUSSMP3	300	470	615	£257.00

FS SUSPENSION FILING A4 SUSPENSION FILING







FINISHES // TOP FINISHES BK wн GREY COFFEE / CREAM





	Drawers	Dimensions			RRP
		W	D	н	
TCS2FC	2	465	620	700	£231.00
TCS3FC	3	465	620	1000	£301.00
TCS4FC	4	465	620	1300	£322.00

£49.00

BISLEY CLASSIC FILING

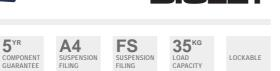
10 ^{YR}	A4	FS	45 ^{KG}	
COMPONENT GUARANTEE	SUSPENSION FILING	SUSPENSION FILING	LOAD CAPACITY	LOCKABLE
			PER DRAWER	

- Built to last fully welded construction
- Double skin drawer fronts
- Suitable for foolscap and A4 filing

Drawers Dimensions w D н BS2E 2 470 622 711 **BS3E** 470 622 1016 3 BS4E 4 470 622 not load bearing. FINISHES BLK GOOSE GREY BLACK COFFEE BISLEY

BISLEY CONTRACT FILING





PER DRAWER

RRP

£362.00

- Best selling high quality filing cabinets
- Manufactured to meet British Standards for strength and stability
- Fitted with recessed handles
- Drawer label holders
- Central locking

5^{YR}

• Anti-tilt to prevent more than one drawer being opened at a time

	Drawers	Dimensions			RRP
		W	D	н	
AOC2	2	470	622	711	£302.00
AOC3	3	470	622	1016	£342.00
AOC4	4	470	622	1321	£352.00

// NOTE: Each drawer can hold up to 35kg of hanging suspension files. For use with suspension files only. Drawer bottoms are not load bearing.





BISLEY A4 PERSONAL HOME FILING



BISLEY A4 HOME FILING

















- Suitable for use with A4 suspension files
- Drawer loading capacity of 15kg
- Suitable for foolscap filing
- 2 drawer supplied with 1 lock and 2 keys
- 3 and 4 drawer units supplied with 2 locks and 2 keys for each
- · Moulded plastic centre pull handle

	Drawers	Dimensions			RRP
		W	D	н	
A4PHF2D	2	413	400	672	£141.00
A4PHF3D	3	413	400	1015	£222.00
A4PHF4D	4	413	400	1321	£237.00

// NOTE: 2 drawer and 3 drawer models available in goose grey, black and

available in all colours, 4 drawer only grey/blue



15кс

LOAD CAPACITY PER DRAWER

LOCKABLE

COMPONENT GUARANTEE

2^{YR}

- Lightweight storage ideal for the home office
- Suitable for use with A4 suspension files
- Drawer loading capacity of 15kg
- Units supplied with 1 lock and 2 keys
- Single action lock secures 2 drawers (bottom 2 on 3 drawer)

A4

SUSPENSION FILING

• Moulded plastic centre pull handle

		Dimensions			RRP
		W	D	н	
A4NMHF3D	3 Drawer non mobile	413	400	672	£171.00
A4MHF2D	2 Drawer mobile	413	400	529	£131.00
A4MHF3D	3 Drawer mobile	413	400	529	£180.00

// NOTE: 3 drawer non mobile model available in all colours with 2 and 3 drawer mobile models only available in goose grey and black



FINISHES





BISLEY MULTIDRAWERS

5 ^{YR} COMPONENT GUARANTEE	

100[%]

DRAWER EXTENSION

1 1 ----1 2 ~ ~ 22 2 -





• Drawer height - 87mm high			319	5L	.EY
	Drawers	Dimensions			RRP
		W	D	н	
H29/6NL	6	279	380	590	£161.00
H39/9NL	9	279	380	860	£222.00

Drawer height - 51mm high			35	5L	.EY
	Drawers	0	Dimensio	ns	RRP
		W	D	н	
H29/10NL	10	279	380	590	£181.00
H39/15NL	15	279	380	860	£232.00

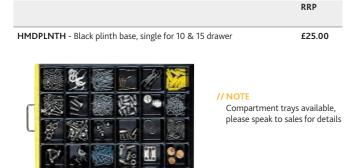




STOCKED FINISHES WHT LIGHT CHALK GREY WHITE



BASE OPTION





STOCKED FINISH





MTO FINISHES BA5 AV4 AA3 AV1 TRAFFIC GOOSE ANTHRACITE WHITE GREY SILVER

- Ideal for offices where floor space is limited
- Fits A4 and foolscap suspension filing
- All units have adjustable feet

	Drawers	Dimensions		RRP	
		W	D	н	
ESSF2D	2	800	470	693	£734.00
ESSF3D	3	800	470	1000	£804.00
ESSF4D	4	800	470	1300	£1106.00



TALOS TAMBOURS



FINISHES // OPTIONAL WOODEN TOP FINISHES



- A flexible alternative to wooden storage
- Lockable side-opening shutter door
- · Able to mix flat shelves and suspension frames together
- Included shelves can used for under shelf filing

	Shelves	D	imensio	ns	RRP
		W	D	н	
TCSOT1050	2	1000	450	1050	£535.00
TCSOT1950	4	1000	450	1950	£696.00
TCSOTFF - Roll out Tambour filing f	rame. Sold ir	ndividuall	у		£161.00
TCS-TAM-SHELF - Dual purpose Tar	mbour shelf.	Sold indi	vidually		£38.00
TCS-TAM-TOP - Wooden top. Sold i	ndividually				£54.00

FS SUSPENSION FILING

A4 SUSPENSION FILING

7^Y

50^{KG} LOAD CAPACITY

LOCKABLE



BISLEY ESSENTIALS TAMBOURS

















- Adjustable feetPriced empty, for interior fittings see page 81

	D	Dimensions			RRP				
	W	D	н	GG	OS	BS			
ESSOT101	1000	470	1015	£498.00	£498.00	£498.00			
ESSOT158	1000	470	1585	£609.00	£609.00	£609.00			
ESSOT198	1000	470	1985	£719.00	£719.00	£719.00			



TALOS CUPBOARDS



FINISHES // TOP FINISHES



- A flexible alternative to wooden storage
- Square lockable handles
- Included shelves can used for under shelf filing
- 180° door opening

0

	Shelves				RRP
		w	D	н	
TCSDDC1000	2	920	420	1000	£267.00
TCSDDC1790	4	920	420	1790	£367.00
TCSDDC1950	4	920	420	1950	£432.00
TCS-SHELF-BK - Dual purpose cupboard shelf. Sold individually £28.0					
TCS-CUP-TOP - Wooden top. Sold	individually				£49.00



50^{KG} LOAD CAPACITY

LOCKABLE

A4

BISLEY CONTRACT CUPBOARDS



BISLEY ESSENTIALS CUPBOARDS





- 3 point locking system
- Included shelves can used for under shelf filing

	Shelves	Dimensions			RRP
		W	D	н	
E402A01	1	914	400	1000	£322.00
E722A03	3	914	400	1806	£423.00
E782A04	4	914	400	1950	£483.00
E198P1/BLK - Extra dual purpose s	shelf, black onl	у			£31.00



- Wide range of interior fittings available
- Levelling feet
- Standard shelves can used for under shelf filing

C	Dimensio	ns	RRP
W	D	н	
914	470	1015	£352.00
914	470	1585	£402.00
914	470	1985	£503.00
			£34.00
			£149.00
BSSPDP1BLK - Slotted shelf £59			
elf			£62.00
			£131.00
	W 914 914 914	W D 914 470 914 470 914 470	914 470 1015 914 470 1585 914 470 1985

STOCKED FINISH

GOOSE GREY

MTO ORDER FINISHES



OFFICE PLAN CHESTS







A1 SQUARE FRAME PLAN CHESTS

	Drawers	D	imensio	ns	RRP		
		W	D	н			
PC8 A1	8	992	707	830	£725.00	•	PC8
PC6 A1	6	992	707	830	£554.00	•	PC6
PC3 A1	3	992	707	830	£418.00	•	PC3
PC1A1	1	992	707	830	£379.00	•	PC1

• Will accommodate paper size 841 x 594mm



5[°]

A0 SQUARE FRAME PLAN CHESTS

RRP		Drawers	D	imensio	ns	RRP	
			W	D	н		
£725.00 •	PC8 A0	8	1340	960	830	£993.00	•
£554.00 •	PC6 A0	6	1340	960	830	£745.00	•
£418.00 •	PC3 A0	3	1340	960	830	£501.00	•
£379.00 •	PC1A0	1	1340	960	830	£439.00	•

Will accommodate paper size 1189 x 841mm Top panel: 18mm with 2mm edge Leg frame: 25mm square tubing

• Refer to trade price list. E&EO. All items are subject to VAT, where applicable.

OFFICE RECYCLE CUPBOARDS



	Apertures	0	Dimensio	ns	RRP	
		W	D	н		
RU8/4/7	2	800	400	725	£458.00	•
RU8/5/7	2	800	500	725	£508.00	•
RU8/4/10	2	800	400	1000	£508.00	•
RU8/5/10	2	800	500	1000	£564.00	•
RU10/4/7	3	990	400	725	£551.00	•
RU10/5/7	3	990	500	725	£609.00	•
RUB - Replacement boxes		300	300	600	£14.00	•









MADE TO ORDER FINISHES

	C/S	B/S	O/S	w/s	G/S	GNO	WE	ΝΝΟ	wн
ASH	AUTUMN CHERRY	BEECH	CHESTER OAK	ENGLISH WALNUT	GREY	GREY NEBRASKA OAK	LAURENTII WENGE	NATURAL NEBRASKA	WHITE

FIRE RESISTANT SAFES



FS2252K



FS2254E

WORLD CLASS VERTICAL FIRE FILE FS2250K/E SERIES

						-		
		Drawers	Weight	[Dimensio	ns	RRP	
			KG	W	D	н		
FS2252K		2	140	525	675	720	£1353.00	•
FS2252E		2	140	525	675	720	£1508.00	•
FS2254K		4	266	525	675	1405	£1991.00	•
FS2254E		4	266	525	675	1405	£2146.00	• E
FSDPI08 -	Data protect	ion insert	20				£441.00	• •

(€♥♥♥♥♥♥♥

Electronic Locking (E), Key Locking (K). 90 Minutes fire protection for paper records & data when FSDPI08 is used. Water resistant seals prevent damage to contents against sprinkler systems. Able to accommodate Foolscap, A4 & A5 files using width adjustable rails. Independent drawer locking allows any combinations of open or locked drawers.

2^{YR} COMPONENT GUARANTEE

TO ORDER



(€ 😂 😂 🍥 🗐 🚳 🍥

TITAN FS1280E SERIES

	Litres	Weight	0	Dimensio	ns	RRP	
		KG	W	D	н		
S1281E	19	28	412	363	360	£320.00	•
FS1282E	25	34	350	430	410	£366.00	•
FS1283E	36	53	400	440	515	£413.00	•

60 Minutes fire protection for paper records & digital media, DVD's & USB sticks. Recommended for £2,000 overnight cash cover or £20,000 for valuables. High security electronic lock. Drop tested from 9.1 meters & suitable for base fixing (bolts supplied).



FS1912E FS1913E FS1914E



FIRE COMMANDER FS1910E SERIES

	Litres	Weight	Dimensions			RRP
		KG	W	D	н	
FS1911E	220	260	690	650	1160	£1828.00
FS1912E	338	340	690	650	1685	£2715.00
FS1913E	332	358	950	650	1160	£3186.00
FS1914E	626	554	1125	650	1685	£3691.00

Tested to the Swedish NT Fire 017 120 Paper standard, providing 120 minutes fire protection for paper documents. Tested to MTC DIP120 - 60DM Fire Test standard providing up to 60 minutes fire protection for DVDs, memory sticks and hard drives. Recommended for an overnight cash risk of £2,500.00 or £25,000.00 valuables. Fitted with a high security and user friendly electronic lock with clear LED display. Supplied with height adjustable shelves.





FIRE RANGER FS1510K/E SERIES

	Litres	Weight	D	imensio	ns	RRP
		KG	W	D	Н	
FS1511K	230	77	600	520	1225	£1078.00
FS1511E	230	77	600	520	1225	£1180.00
FS1512K	359	106	930	520	1225	£1388.00
FS1512E	359	106	930	520	1225	£1449.00
FS1513K	615	152	930	520	1950	£1737.00
FS1513E	615	152	930	520	1950	£1830.00
FS1514K	851	194	1255	520	1950	£2169.00
FS1514E	851	194	1255	520	1950	£2275.00

Electronic Locking (E), Key Locking (K). 30 Minutes fire protection for paper records. High security VDS Class 1 key lock or electronic locking with LED display. Recommended for £1,500 overnight cash cover or £15,000 for valuables. Height adjustable shelves that also include hanging rails for lateral files.



FSDPI03

DATA PROTECTION

RRP FSDPIO3 £366.00 • Insert for FS1510K/E Series (Except FS1511K/E) & FS1910E Series



SAFES







MADE TO ORDER

2^{YR} COMPONENT GUARANTEE

PRODUCT



ELECTRONIC KEY SAFES KS0030E SERIES

	Hooks	Weight	Г	Dimensio	ns	RRP		KC
		KG	w	D	н			КС
KS0031E	30	6.5	300	100	280	£138.00	•	КС
KS0032E	48	7.5	300	100	360	£146.00	•	КС
KS0033E	144	20	430	130	660	£241.00	•	КС

High quality electronic locking with override key lock (2 keys supplied). Suitable for 30, 48 & 144 keys. Coloured key rings & tags supplied. Key deposit slot allows keys to be deposited without opening the safe. Ready prepared for floor or wall fixing (bolts supplied).

	Hooks	Weight	C	Dimensio	ns	RRP	
		KG	W	D	н		
KC0601K	42	4	270	80	350	£80.00	•
KC0602K	64	6	300	80	450	£108.00	•
KC0603K	100	7	380	80	550	£140.00	•
KC0604K	200	11	380	140	550	£183.00	•
KC0605K	300	14	380	205	550	£268.00	•
KC0606K	400	20	730	140	550	£319.00	•
KC0607K	600	28	730	205	550	£436.00	•

Cabinets are manufactured with a high quality cylinder key lock supplied with 2 keys. Each unit comes with adjustable hook bars and number labels with pre-drilled fixing holes for wall mounting. Finished in a high quality durable powder coated finish.





SS0801E





SS0804E

COMPACT HOME / OFFICE SS0800E SERIES

	Litres	Weight	0	Dimensio	ns	RRP
		KG	W	D	н	
SS0801E	10	6	310	200	200	£97.00
SS0802E	17	8	350	250	250	£113.00
SS0803E	34	12	450	365	250	£171.00
SS0804E	51	19	350	310	500	£203.00
SS0805E	88	23	370	445	560	£248.00





SS1173K



LYNX SS1170 SERIES

SS1172K

	Litres	Weight	Dimensions			RRP	
		KG	W	D	Н		
SS1171K	11	20	350	300	280	£217.00	•
SS1172K	22	29	420	380	300	£241.00	•
SS1173K	52	52	420	380	605	£422.00	

Recommended for £3,000 overnight cash cover or £30,000 for valuables. Fitted with high security VdS Class 1 key lock (2 keys supplied). The door is secured by twin live locking bolts. Ready prepared for floor or wall fixing (bolts supplied).





FORTRESS SS1180K/E SERIES

	Litres	Weight	D	Dimensio	ns	RRP	
		KG	W	D	н		
SS1181K	7	15	350	300	220	£252.00	•
SS1181E	7	15	350	300	220	£409.00	•
SS1182K	24	25	450	350	350	£337.00	•
SS1182E	24	25	450	350	350	£497.00	•
SS1183K	42	37	450	350	550	£456.00	•
SS1183E	42	37	450	350	550	£616.00	•

ECB.S Certified & AIS (Association of Insurance Surveyors) Approved Electronic Locking (E), Key Locking (K). Tested to European S2 Security Standard (EN14450) providing £4,000 cash cover and £40,000 valuable cover. Anti drill plates for added security. High security VDS Class 1 double bitted key lock or electronic lock & time delay. Ready prepared for floor fixing (bolts supplied for concrete).

• Refer to trade price list. E&EO. All items are subject to VAT, where applicable.





Recommended for £1,000 overnight cash cover or £10,000 for valuables. Advanced user friendly electronic locking with high security anti-tamper or bounce solenoid locking system. Ready prepared for fixing to the floor or wall. Ready prepared for floor or wall fixing (bolts supplied). Fitted with bright internal LED light.



STANDARD LOCKERS



Supplied with a double coat hook in each compartment

2^{YR} COMPONENT GUARANTEE

SINGLE DOOR LOCKER

	D	imensio	ns	RRP					D	imensio	ns	RRP			
	W	D	н	Single	Nest of 2	Nest of 3			W	D	н	Single	Nest of 2	Nest of 3	
1830301	300	300	1800	£120.00	£232.00	£343.00	•	1830302	300	300	1800	£149.00	£314.00	£476.00	•
1830451	300	450	1800	£143.00	£277.00	£413.00	•	1830452	300	450	1800	£165.00	£321.00	£478.00	•
1845451	450	450	1800	£172.00	N/A	NA	•	1845452	450	450	1800	£193.00	NA	NA	•

Supplied with a top shelf

Supplied with no

internal fittings

and double coat hook



Supplied with no internal fittings

FIVE DOOR LOCKER

	C	Dimensio	ns	RRP				0	Dimensio	ns	RRP	
	W	D	н	Single	Nest of 2			W	D	н	Single	
1830305	300	300	1800	£204.00	£399.00	•	1830306	300	300	1800	£221.00	•
1830455	300	450	1800	£222.00	£434.00	•	1830456	300	450	1800	£236.00	•





THREE DOOR LOCKER

	D	imensio	ns	RRP				
	W	D	н	Single	Nest of 2	Nest of 3		
1830303	300	300	1800	£164.00	£318.00	£476.00	•	1830304
1830453	300	450	1800	£185.00	£359.00	£540.00	•	1830454
								1845454

FOUR DOOR LOCKER

	D	imensio	ns	RRP		
	W	D	н	Single	Nest of 2	
	300	300	1800	£179.00	£353.00	•
	300	450	1800	£200.00	£392.00	•
	450	450	1800	£232.00	NA	•
•	Refer to trade price	e list. E&EC). All items a	re subject to VAT	where applicable	2.

Supplied with no

internal fittings



Supplied with no internal fittings

EIGHT DOOR LOCKER

	[Dimensio	ns	RRP	
	W	D	Н	Single	
1830308	300	300	1800	£278.00	•
1830458	300	450	1800	£308.00	•

TWO DOOR LOCKER



Supplied with no internal fittings

SIX DOOR LOCKER







OPTIONS

	[Dimensio	ns	RRP	
	W	D	н	Single	
ST3030 - sloping top	300	300	150	£20.00	•
ST3045 - sloping top	300	450	150	£22.00	٠
ST4545 - sloping top	450	450	150	£24.00	•
4 Digit combination lock - with master key over	eride			POA	
Master key				POA	
Hanging rail				POA	
Number plate and key fob				POA	
£1 coin return or token return lock				POA	
Additional keys				POA	
Electronic combination lock				POA	
Fitting for padlock - specify at time of order				POA	
				123	





4 Digit Combination Hanging Rail Lock



£1 Coin Return or Token Return Lock



Electronic Combination Lock

MULTI-PURPOSE LOCKERS



COMBI LOCKER

COMBIEOCKER						CELAN & DINTI LOCKER
	[Dimensio	ns	RRP		
	W	D	н			
1845N	450	450	1800	£221.00	•	1845CD

- · Ideal for the storage of personal clothing and equipment
- The locker comes with a vertical hanging compartment and smaller storage compartments
- Supplied with grey carcass



CLEAN & DIRTY LOCKER

0	Dimensio	ns	RRP	
W	D	н		
450	450	1800	£194.00	•

2^{YR} COMPONENT GUARANTEE

TO ORDER

- Two vertical hanging compartments to seperate workwear and daywear
- Integral seat and stands are available along with a sloping top and lock options
- Supplied with a grey carcass



SINGLE DOOR LOCKER

	D	imensio	ns	RRP			[Dimensio	ns	RRP	
	W	D	н				W	D	н		
1830301W	300	300	1800	£124.00	•	1830302W	300	300	1800	£156.00	•
1830451W	300	450	1800	£149.00	•	1830452W	300	450	1800	£172.00	•

- Anti-bacterial powder coating RAL 9010
- Robust steel construction
- Contains AbbeysteelTM reduced CO2







TWO PERSON LOCKER

• A space saving unit for two users

compartment

TWO PERSON LOCKER						TWIN LOCKER			
	C	Dimensio	ons	RRP			[Dimensio	ns
	W	D	н				W	D	
1845TP	450	450	1800	£253.00	•	1845TW	450	450	18

- This space saving unit accommodates two users each having a slim vertical
- storage compartment with shelf and double coat hook
- A sloping top option available
- Supplied with a grey carcass

• Refer to trade price list. E&EO. All items are subject to VAT, where applicable.

н

RRP

1800 £229.00 •



FOUR DOOR LOCKER

	C	Dimensions			
	W	D	н		
1830304W	300	300	1800	£187.00	
1830454W	300	450	1800	£210.00	

- Anti-bacterial powder coating RAL 9010
- Robust steel construction
- Contains AbbeysteelTM reduced CO2

- Supplied with a grey carcass

• Each user would have a vertical hanging and a personal possession





ALL WHITE LOCKERS







TWO DOOR LOCKER

- Anti-bacterial powder coating RAL 9010
- Robust steel construction
- Contains AbbeysteelTM reduced CO2







SIX DOOR LOCKER

		Dimensions			
	W	D	н		
1830306W	300	300	1800	£229.00	•
1830456W	300	450	1800	£245.00	•

- Anti-bacterial powder coating RAL 9010
- Robust steel construction
- Contains AbbeysteelTM reduced CO2

PERSONAL EFFECTS LOCKERS

- High density storage
- 1800mm or 940mm high
- Improves workplace security
- Lock options available



FLOOR STANDING LOCKERS

		C	Dimensio	ns	RRP	
		W	D	н		
PEL20	20 Doors	450	380	1800	£539.00	•
PEL10	10 Doors	450	380	940	£328.00	•



•



2^{YR} COMPONENT GUARANTEE

TO ORDER

• Four and eight door available

- Available with charging ports, call sales for more details
- Supplied with two keys
- Keyless lock options available

WALL MOUNTABLE LOCKERS

			Dimens	sions	RRP
		W	D	н	
PEL4FT	4 Door	250	160	920	£210.00
PEL8FT	8 Door	250	160	920	£259.00
PEL4ST	4 Door with sloping top	250	160	920 / 990	£218.00
PEL8ST	8 Door with sloping top	250	160	920 / 990	£268.00



HIGH CAPACITY STORAGE CUPBOARDS





	No. of trays	Tray size	Tray colour	D	imensio	ns	RRP
		н		W	D	н	
724518OPA1	51	75	Opaque	1120	457	1830	£1407.00
724518RED1	51	75	Red	1120	457	1830	£1407.00
724518BLUE1	51	75	Blue	1120	457	1830	£1407.00
724510OPA2	27	150	Opaque	1120	457	1830	£1153.00
724518RED2	27	150	Red	1120	457	1830	£1153.00
724518BLUE2	27	150	Blue	1120	457	1830	£1153.00
724518OPA3	18	225	Opaque	1120	457	1830	£965.00
724518RED3	18	225	Red	1120	457	1830	£965.00
724518BLUE3	18	225	Blue	1120	457	1830	£965.00



MADE TO ORDER

- High density secure storage of small valuable items
- Cupboard dimensions 1830h x 1120w x 457d mm
- Choice of three tray sizes: 75, 150 and 225mm high
- Cupboards and trays delivered seperately



724518OPA2

DOOR FINISHES // FRAME FINISH							
MG	BL	DG	RD	//	MG		
MID GREY	BLUE	DARK GREY	RED		MID GREY		





DANGEROUS SUBSTANCE SAFETY CABINETS



DANGEROUS SUBSTANCE CABINETS

	Shelves	Sump	Sloping	Locking	D	imensio	ns	RRP
		capacity	top		W	D	н	
724818CSC	3	45Ltr	-	Yes	1220	457	1830	£695.00
723618CSC	3	36Ltr	Option	Yes	915	457	1830	£612.00
603618CSC	2	36Ltr	Option	Yes	915	457	1525	£575.00
393618CSC	1	30Ltr	Option	Yes	915	457	1000	£421.00
361818CSC	1	15Ltr	-	-	457	457	910	£321.00
283618CSC	1	30Ltr	Option	Yes	915	457	710	£384.00



ORDER

COMPONENT GUARANTEE

SLOPING TOP ADD ON		
	Dimensions	RRP

٠		W	D	н		
•	3618STUCSC	915	457	150	£103.00	•





LOW HEIGHT 3 DOOR

	C	Dimensio	ns	RRP			[Dimensio	ıs	RRP	
	W	D	н				W	D	Н		
1330303	300	300	1370	£145.00	•	303030C	300	300	300	£67.00	•
1330383	300	380	1370	£149.00	•	383838C	380	380	380	£74.00	•
1330453	300	450	1370	£156.00	•	454545C	450	450	450	£88.00	•
Special low height 1370mm high						 Ideal for utilising awkward areas 					
Reinforced doors						 Bolted to form stacks or nests 					
Lock options					Locking option						
 Perforated door option 						Perforated door option					

DOOR FINISHES // FRAME FINISH

GR



MINI DANGEROUS SUBSTANCE CABINETS

	Shelves	Sump	Sloping	Locking	0	Dimensio	ns	RRP	
		capacity	top		W	D	н		
243618CSC	1	30Ltr	Option	Yes	915	457	610	£375.00	•
243615CSC	1	15Ltr	-	Yes	915	381	610	£366.00	•
301818CSC	1	10Ltr	-	-	457	457	760	£313.00	•
281812CSC	1	10Ltr	-	-	457	305	710	£289.00	•
281412CSC	1	5Ltr	-	-	355	305	710	£278.00	•
241818CSC	1	10Ltr	-	-	457	457	610	£301.00	•
181812CSC	1	5Ltr	-	-	457	305	457	£275.00	•

IMPORTANT NOTICE:

In accordance with HSE guidelines and regulations, before these cabinets are placed into operational use, it is the responsibility of the user to ensure that the signage to be displayed is appropriate to the hazards associated with those chemicals or products to be stored within.

New GHS labelling will be supplied on dangerous substance cabinets, the primary label is the Flame meaning 'Flammable'...



STANDS WITH ADJUSTABLE FEET

	C	RRP			
	W	D	н		
3618STCSC	915	457	533	£136.00	•
1818STCSC	457	457	533	£129.00	•

Additional alternative labelling supplied loose includes 'Oxidizing' and Ö 'Explosive

Labels are easy peel type to allow switching of the primary label. Additional GHS signage and chemical information segregation chart supplied within each cabinet.





		Dimensio	ns	RRP	
	W	D	н		
513045QU	300	450	512	£83.00	•

- Ideal modular storage solution in difficult areas
- Pre-drilled for nesting
- Elite Guard Anti-bacterial powder coating
- Locking options
- Reinforced doors
- Perforated door option





CUBE

- υρ







DISABILITY LOCKER

	[Dimensions				
	W	D	н			
133030DL	300	300	1370	£137.00 •		
133045DL	300	450	1370	£153.00 •		

- Special height for disabled users
- Low level shelf
- Reinforced doors
- Double coat hook
- Locking options

PROJECT

// 07

Not up for colour matching across different ranges for a big project? Then don't. This UK made range of furniture has been carefully selected to allow you to choose full ranges with ease and have them delivered to your doorstep in an extremely timely fashion.

CONTENTS

- 98 Linnea Elevate Height Adjustable
- 100 Linnea Elevate Fixed Height
- 102 Linnea Bench
- 106 Linnea Accessories
- **108** Optima Plus Height Adjustable Desks
- 110 Optima Plus
- 112 Linnea & Optima Pedestals & Filing
- 114 Linnea & Optima Bookcases
- 115 Linnea & Optima Cupboards
- **116** Optima Tambours

- 117 Storage Units
- **118** Optima Plus Meeting Tables
- **120** Optima Plus Conference Tables



LINNEA ELEVATE - HEIGHT ADJUSTABLE



RRP

710 - 890 £1341.00 •

710 - 890 £1353.00 •

710 - 890 **£1367.00** •

710 - 890 £1380.00 •

Dimensions D

800

800

800

800

н

w

1200

1400

1600

1800





SINGLE RECTANGULAR

		Dimen	sions	RRP	
	W	D	н		
LER12/8/HA	1200	800	710 - 890	£1341.00 •	LER12/8/INT/HA
LER14/8/HA	1400	800	710 - 890	£1353.00 •	LER14/8/INT/HA
LER16/8/HA	1600	800	710 - 890	£1367.00 •	LER16/8/INT/HA
LER18/8/HA	1800	800	710 - 890	£1380.00 •	LER18/8/INT/HA

MADE TO ORDER MFC TOP FINISHES // FRAME FINISH



SINGLE RECTANGULAR EXTENSION



2 PERSON RECTANGULAR

	Dimensions			RRP			ions	RRP	
	W	D	н			W	D	н	
LE12/16/HA	1200	1600	710 - 890	£2506.00 •	LE12/16/INT/HA	1200	1600	710 - 890	£2480.00 •
LE14/16/HA	1400	1600	710 - 890	£2530.00 •	LE14/16/INT/HA	1400	1600	710 - 890	£2503.00 •
LE16/16/HA	1600	1600	710 - 890	£2557.00 •	LE16/16/INT/HA	1600	1600	710 - 890	£2530.00 •
LE18/16/HA	1800	1600	710 - 890	£2598.00 •	LE18/16/INT/HA	1800	1600	710 - 890	£2583.00 •

• Height adjustable 710 - 890mm via crank handle

Complete with cable trays

- Sliding tops
- For matching storage and tables see pages 112 121





2 PERSON RECTANGULAR EXTENSION

• Top size is 10mm shorter than stated width to avoid fingers trapping when used in bench layout

LINNEA ELEVATE - FIXED HEIGHT









[Dimensio	ns	RRP		
W	D	н			
1200	800	740	£715.00	•	LER12/8/INT
1400	800	740	£728.00	•	LER14/8/INT
1600	800	740	£740.00	•	LER16/8/INT
1800	800	740	£755.00	•	LER18/8/INT
	W 1200 1400 1600	W D 1200 800 1400 800 1600 800	1200 800 740 1400 800 740 1600 800 740	W D H 1200 800 740 £715.00 1400 800 740 £728.00 1600 800 740 £740.00	W D H 1200 800 740 £715.00 1400 800 740 £728.00 1600 800 740 £740.00



SINGLE RECTANGULAR EXTENSION

	Dimensions		Dimensions		Dimensions		Dimensions RRP					Dimensions			
	W	D	Н				W	D	н						
	1200	800	740	£715.00	•	LER12/8/INT	1200	800	740	£715.00					
	1400	800	740	£728.00	•	LER14/8/INT	1400	800	740	£728.00					
	1600	800	740	£740.00	•	LER16/8/INT	1600	800	740	£740.00					
	1800	800	740	£755.00	•	LER18/8/INT	1800	800	740	£755.00					



2 PERSON RECTANGULAR

	Dimensions I			RRP		[Dimensio	15	RRP
	W	D	н			W	D	н	
LE12/16	1200	1600	740	£1251.00	LE12/16/INT	1200	1600	740	£1224.00 •
LE14/16	1400	1600	740	£1276.00	LE14/16/INT	1400	1600	740	£1250.00 •
LE16/16	1600	1600	740	£1304.00	LE16/16/INT	1600	1600	740	£1276.00 •
LE18/16	1800	1600	740	£1332.00	LE18/16/INT	1800	1600	740	£1304.00 •

For matching storage and tables see pages 112 - 121

MADE TO ORDER MFC TOP FINISHES // FRAME FINISH







2 PERSON RECTANGULAR EXTENSION

LINNEA BENCH





SINGLE BENCH EXTENSION

25[™]

RRP

740 **£542.00** •

740 **£575.00** •

£520.00 •

£532.00 •

£556.00 • £566.00 •

н

740

740

740

740

D

800

800

800

800

800

w

1000 1200

1400

1600

1800

2000 800

TOP THICKNESS

5[°]

SINGLE BENCH

	[Dimensio	ons	RRP		
	W	D	н			
LR10/8	1000	800	740	£559.00	•	LR10/8/INT
LR12/8	1200	800	740	£568.00	•	LR12/8/INT
LR14/8	1400	800	740	£576.00	•	LR14/8/INT
LR16/8	1600	800	740	£583.00	•	LR16/8/INT
LR18/8	1800	800	740	£593.00	•	LR18/8/INT
LR20/8	2000	800	740	£602.00	•	LR20/8/INT

MADE TO ORDER MFC TOP FINISHES // FRAME FINISH





DOUBLE BENCH

	[Dimensio	15	RRP			[Dimensior	ıs	RRP
	w	D	н				W	D	н	
L10/16	1000	1600	740	£1016.00	•	L10/16/INT	1000	1600	740	£974.00 •
L12/16	1200	1600	740	£1047.00	•	L12/16/INT	1200	1600	740	£1005.00 •
L14/16	1400	1600	740	£1078.00	•	L14/16/INT	1400	1600	740	£1038.00 •
L16/16	1600	1600	740	£1111.00	•	L16/16/INT	1600	1600	740	£1067.00 •
L18/16	1800	1600	740	£1141.00	•	L18/16/INT	1800	1600	740	£1101.00 •
L20/16	2000	1600	740	£1175.00	•	L20/16/INT	2000	1600	740	£1133.00 •

Complete with central cable tray

• Sliding top option is available call sales for details

• For matching storage and tables see pages 112 - 121

• For matching meeting tables see pages 104 - 105





DOUBLE BENCH EXTENSION

ails - 121 05

LINNEA BENCH









RRP w D LCME12/5 1200 500 740 £549.00 LCME14/5 1400 £560.00 500 740 LCME16/6 1600 650 740 **£570.00**

• Other extensions available for compatibility with screens. Ask sales for details

STRAIGHT EXTENSION

	D	imensio	RRP		
	W	D	н		
LSME12/5	1200	500	740	£549.00	
LSME14/5	1400	500	740	£560.00	
LSME16/6	1600	650	740	£570.00	

• Other extensions available for compatibility with screens. Ask sales for details

CONFERENCE TABLE - TWO PIECE

		Dimensions		RRP	Dimensio		Dimensio	ns	RRP		
	Seats	W	D	н			Seats	W	D	н	
LCONF34	10	3400	1200	740	£1879.00 •	LCONF48	16	4800	1200	740	£2489.00 •
LCONF44	14	4400	1200	740	£2220.00 •						

MADE TO ORDER MFC TOP FINISHES // FRAME FINISH







MEETING TABLE

	D	imensio	ns	RRP		
	W	D	н			
LMT10/8	1000	800	740	£547.00	•	LCONF2
LMT12/8	1200	800	740	£559.00	•	LCONF2
LMT14/8	1400	800	740	£568.00	•	
LMT16/8	1600	800	740	£583.00	•	
LMT18/8	1800	800	740	£593.00	•	
LMT20/8	2000	800	740	£602.00	•	

CONFERENCE TABLE - ONE PIECE

		0	Dimensio	ns	RRP
	Seats	W	D	н	
F20	6	2000	1200	740	£1083.00
F24	8	2400	1200	740	£1307.00



• Also available with 1000, 1200 and 1600mm depths. Ask sales for details

104

CONFERENCE TABLE - THREE PIECE

LINNEA ACCESSORIES







SINGLE BENCH SCREEN

	0	Dimension	s	RRP		
	W	D	н			
ESS12	1173	27	375	£288.00	•	ESS12M
ESS14	1373	27	375	£316.00	•	ESS14M
ESS16	1573	27	375	£340.00	•	ESS16M
ESS18	1773	27	375	£370.00	•	ESS18M

• Fabric: Fully upholstered pinnable surface with aluminium trim

• Only compatible with Linnea Bench

FABRIC FINISH

	D	Dimensions					
	W	D	н				
м	1173	27	375	£374.00			
м	1373	27	375	£401.00			
м	1573	27	375	£456.00			
м	1773	27	375	£493.00			

 Fabric: Fully upholstered pinnable surface with aluminium trim • Only compatible with Linnea Bench

• All screens priced in Camira Advantage fabric. Ask sales for details on other fabrics



LINNEA CABLE TRAYS

		Di	mensions		RRP			Dimen	sions	RRP	
		W	D	н				W	н		
LRC	T10 4	470	222	75	£72.00	•	LRMP10	760	275	£139.00	•
LRC	T12 6	570	222	75	£87.00	•	LRMP12	960	275	£143.00	•
LRC	T14 8	370	222	75	£95.00	•	LRMP14	1160	275	£146.00	•
LRC	T16 10	070	222	75	£111.00	•	LRMP16	1360	275	£149.00	•
LRC	T18 1.	270	222	75	£126.00	•	LRMP18	1560	275	£153.00	•
LRC	T20 1-	470	222	75	£139.00	•	LRMP20	1760	275	£158.00	•

• Cable trays can be accessed from front or back of desk via the easy slot and hook design









		Dimens	sions	RRP		
	W	D	н			
LESS12	1173	27	375	£288.00	•	LESS
LESS14	1373	8 27	375	£316.00	•	LESS
LESS16	1573	8 27	375	£340.00	•	LESS
LESS18	1773	27	375	£370.00	•	LESS

• Fabric: Fully upholstered pinnable surface with aluminium trim

• Only compatible with Linnea Bench

106

DOUBLE BENCH SCREEN WITH MANAGEMENT RAIL

		D	imensio	ns	RRP	
		W	D	н		
•	LESS12M	1173	27	375	£374.00	•
•	LESS14M	1373	27	375	£401.00	•
•	LESS16M	1573	27	375	£456.00	•
•	LESS18M	1773	27	375	£493.00	•

• Fabric: Fully upholstered pinnable surface with aluminium trim

• Refer to trade price list. E&EO. All items are subject to VAT, where applicable.



LINNEA CABLE RISERS

LLCR



• Single channel cable riser (2 pack)



LINNEA MODESTY PANELS





OPTIMA PLUS HEIGHT ADJUSTABLE DESKS





25^{MM} TOP THICKNESS

5[°]

WAVE DESK



 Image: Control of the second secon

RADIAL DESK

			Dimension	S	RRP
		W	D	н	
OPC14LH/HA	L/H	1400	800 / 1200	650 - 850	£1344.00 •
OPC16LH/HA	L/H	1600	800 / 1200	650 - 850	£1368.00 •
OPC18LH/HA	L/H	1800	800 / 1200	650 - 850	£1403.00 •
OPC14RH/HA	R/H	1400	800 / 1200	650 - 850	£1344.00 •
OPC16RH/HA	R/H	1600	800 / 1200	650 - 850	£1368.00 •
OPC18RH/HA	R/H	1800	800 / 1200	650 - 850	£1403.00 •

800 DEEP RECTANGULAR DESK

			Dimens	sions	RRP		OPW12
		W	D	н			OPW14
OPR8	/HA	800	800	650 - 850	£884.00	•	OPW16
OPR1	0/HA	1000	800	650 - 850	£924.00	•	OPW18
OPR1	2/HA	1200	800	650 - 850	£942.00	•	OPW12
OPR1	4/HA	1400	800	650 - 850	£964.00	•	OPW14
OPR1	6/HA	1600	800	650 - 850	£975.00	•	OPW16
OPR1	8/HA	1800	800	650 - 850	£1000.00	•	OPW18

			Dimension	s	RRP
		W	D	н	
OPW12LH/HA	L/H	1200	800 / 1000	650 - 850	£1040.00
OPW14LH/HA	L/H	1400	800 / 1000	650 - 850	£1065.00
OPW16LH/HA	L/H	1600	800 / 1000	650 - 850	£1088.00
OPW18LH/HA	L/H	1800	800 / 1000	650 - 850	£1111.00
OPW12RH/HA	R/H	1200	800 / 1000	650 - 850	£1040.00
OPW14RH/HA	R/H	1400	800 / 1000	650 - 850	£1065.00
OPW16RH/HA	R/H	1600	800 / 1000	650 - 850	£1088.00
OPW18RH/HA	R/H	1800	800 / 1000	650 - 850	£1111.00



- Easy to use height adjustable crank handle
- Handle folds away neatly when not in use
- For matching storage and tables see pages 112 121

MADE TO ORDER MFC TOP FINISHES





OPTIMA PLUS





25™

TOP THICKNESS

5^{YI}

WAVE DESK



CRESCENT DESK


DER

			Dimensions		RRP	
		W	D	н		
OPC14LH	L/H	1400	800 / 1200	740	£689.00	•
OPC16LH	L/H	1600	800 / 1200	740	£712.00	•
OPC18LH	L/H	1800	800 / 1200	740	£741.00	•
OPC14RH	R/H	1400	800 / 1200	740	£689.00	•
OPC16RH	R/H	1600	800 / 1200	740	£712.00	•
OPC18RH	R/H	1800	800 / 1200	740	£741.00	•

800 DEEP RECTANGULAR DESK

	D	imensio	ns	RRP		OPW12LH
	W	D	н			OPW14LH
OPR8	800	800	740	£418.00	•	OPW16LH
OPR10	1000	800	740	£436.00	•	OPW18LH
OPR12	1200	800	740	£453.00	•	OPW12RH
OPR14	1400	800	740	£469.00	•	OPW14RH
OPR16	1600	800	740	£481.00	•	OPW16RH
OPR18	1800	800	740	£501.00	•	OPW18RH

RRP w D L/H 1200 800 / 1000 740 £536.00 • LH L/H 1400 800 / 1000 740 £563.00 • L/H 1600 800 / 1000 740 £582.00 • LH L/H 1800 800 / 1000 740 £600.00 • 800 / 1000 740 £536.00 • ۶н R/H 1200 RH R/H 1400 800 / 1000 740 £563.00 • R/H 740 £582.00 • RH 1600 800 / 1000 800 / 1000 740 **£600.00** • RH R/H 1800



- For matching storage and tables see pages 112 121

MADE TO ORDER MFC TOP FINISHES





LINNEA & OPTIMA PEDESTALS & FILING









HIGH 3 DRAWER MOBILE PEDESTAL

	[Dimensio	ns	RRP		
	W	D	н			
DMPF	420	600	640	£324.00	•	DMP

MADE TO ORDER TOP FINISHES

A JUTUMN BEECH CHESTER ENGLISH GREY CARY WALNUT GREY LAURENTI LAURENTI HERACSKA

• 2 single drawers

• Lockable, includes 2 keys

HIGH 4 DRAWER MOBILE PEDESTAL

	C	Dimensio	ns	RRP				Dimensio	ns	RRP	
	W	D	н				W	D	н		
	420	600	640	£324.00	•	DMP4	420	600	640	£324.00	
rs and 1 filing drawer						• 4 single drawers					

• Lockable, includes 2 keys

NNO WH



NARROW MOBILE PEDESTAL

	C	Dimensio	ns	RRP			[Dimensio	ns	RRP	
	W	D	н				W	D	н		
DMPF/N	300	600	640	£307.00	•	DHPF	420	600	740	£341.00	•
						DHPF/8	420	800	740	£449.00	•

• 2 single drawers and 1 filing drawer

• Lockable, includes 2 keys







FILING CABINETS

							mension	5	RRP
W	D	н				W	D	н	
FC2 - 2 DRAWER 468	600	740	£351.00	•	NSF2/5	800	500	740	£649.00 •
FC3 - 3 DRAWER 468	600	1075	£441.00	•	NSF2/6	800	600	740	£685.00 •
FC4 - 4 DRAWER 468	600	1400	£522.00	•					

Central locking with anti-tilt mechanism

• Lockable, includes 2 keys

• Foolscap filing

LOW 2 DRAWER MOBILE PEDESTAL

LOW 3 DRAWER MOBILE PEDESTAL

	C	Dimensio	ns	RRP			0	imensio	ns	RRP
	w	D	н				W	D	н	
MPF - 2 DRAWER	420	600	480	£256.00	•	MP3 - 3 DRAWER	420	600	480	£256.00
1 single drawers and 1 filing drawer						• 3 single drawers				
ockable, includes 2 keys										

• Refer to trade price list. E&EO. All items are subject to VAT, where applicable

112



DESK HIGH PEDESTALS

- 2 single drawers and 1 filing drawer
- Lockable, includes 2 keys



SIDE FILING UNITS

- 2 filing drawers with built in anti-tilt mechanism
- Lockable, includes 2 keys
- Foolscap filing

LINNEA & OPTIMA BOOKCASES





MADE TO ORDER MFC TOP FINISHES // FRAME FINISH



- Wide range of colours available
- 18mm top and back panels
- All shelves fully adjustable

	Shelves	C	Dimensio	ns	RRP	
		w	D	н		
BS7	1	800	300	740	£216.00	•
BS10	2	800	300	1000	£239.00	•
BS12	3	800	300	1200	£291.00	•
BS16	4	800	300	1600	£311.00	•
BS18	4	800	300	1800	£325.00	•
BS20	5	800	300	2000	£397.00	•





MADE TO ORDER MFC TOP FINISHES // FRAME FINISH









5

- 18mm top and back panels
- All shelves fully adjustable
- Optional handle styles available, call sales for details

	Shelves	0	Dimensio	ns	RRP	
		W	D	н		
SC12	2	800	400	1200	£458.00	•
SC16	3	800	400	1600	£522.00	٠
SC18	3	800	400	1800	£585.00	٠
SC20	4	800	400	2000	£650.00	٠
25mm TOP PANEL						
SC7 - Including 1 shelf	1	800	400	740	£407.00	•

OPTIMA TAMBOURS



STORAGE UNITS







N



- Complete with system storage unit skins
- Supplied in silver as standard. For white tambour door, suffix code with /**WH**
- Supplied empty, see page 117 for internal fittings

	D	imensio	ns	RRP	
	W	D	н		
NSSC7ST	1050	500	740	£732.00	•
NSSC12ST	1050	500	1200	£861.00	•
NSSC16ST	1050	500	1600	£927.00	•
NSSC18ST	1050	500	1800	£1023.00	•
NSSC20ST	1050	500	2000	£1121.00	•



DESK HIGH STORAGE UNITS

	Dimensions		RRP			Dim		ns	RRP		
	W	D	н				W	D	н		
NSU8/4	800	400	740	£384.00	•	TCG8H	800	350	860bv	£498.00	•
NSU12/4	1200	400	740	£495.00	٠						
NSU16/4	1600	400	740	£603.00	•						

INTERNAL STORAGE ACCESSORIES


SLOTTED FILING SHELF	RRP	
BIT10SSPDPS - Shelf	£57.00	
SHDV85P5P5 - 5 x Dividers	£62.00	•
LATERAL FILING CRADLE		
Adjustable lateral filing cradle, between 250 & 350mm centres		
BIT10LRPS - 1 Shelf	£45.00	•
PULL OUT VERTICAL FILING CRADLE		
Two cross bars to accept foolscap filing side on. Foolscap front to back		
A4 front to back		
BIT10RFAPS	£127.00	•
STANDARD SHELF		
BIT10BSPS - 1 Shelf	£34.00	•
PULL OUT REFERENCE SHELF		
System storage unit skins are required for this shelf		
BIT10RSPS	£120.00	







TOP STORAGE UNIT



OPTIMA PLUS MEETING TABLES







MEETING EXTENSION - ROUND LEG

	D	imensior	15	RRP			1	Dimensio	15	RRP	
	w	D	Н				W	D	Н		
OPDWSCMT18	1800	800	740	£703.00	•	OPDWSCMT	2000	800	740	£716.00	•

Complete with 120mm diameter support leg on 300mm diameter base

Suitable for 1800mm wide double wave desking



RECTANGULAR MEETING TABLE

OPRMT12 OPRMT14

OPRMT16

OPRMT18



DOUBLE D ENDED MEETING TABLE

D	imensio	ıs	RRP			D	imensior	IS	RRP
w	D	Н				W	D	н	
1200	800	740	£485.00	•	OPDDMT20	2000	800	740	£721.00
1400	800	740	£503.00	•	OPDDMT22	2200	800	740	£740.00
1600	800	740	£516.00	•	OPDDMT24	2400	800	740	£752.00
1800	800	740	£532.00	•	OPDDMT26	2600	800	740	£769.00

MADE TO ORDER MFC TOP FINISHES // FRAME FINISH







MEETING EXTENSION - DOUBLE LEG

Complete with 2 x 60mm diameter support legs

• Suitable for 2000mm wide double wave desking

OPTIMA PLUS CONFERENCE TABLES







DOUBLE ENDED CONFERENCE TABLE

	1	Dimensio	ns	RRP		
	W	D	н			
OPCONF1CA	2000	1200	740	£878.00	•	OP
OPCONF1CB	2400	1200	740	£1051.00	•	OP

• 120mm diameter legs on 685mm diameter base

• Seating up to 8 people

PLUS RECTANGULAR CONFERENCE TABLES

		[Dimensions					
		W	D	н				
OPCO	ONF1SA	2000	1200	740	£878.00			
OPCO	ONF1SB	2400	1200	740	£1051.00			

• 120mm diameter legs on 685mm diameter base

Seating up to 8 people



DOUBLE D ENDED CONFERENCE TABLES

	Sections	Dimensions		ns	RRP		
		W	D	н			,
OPCONF1A	1	2000	1200	740	£878.00	•	
OPCONF2	2	3400	1200	740	£1753.00	•	
OPCONF3	3	4800	1200	740	£2239.00	•	

MADE TO ORDER MFC TOP FINISHES // FRAME FINISH





• Refer to trade price list. E&EO. All items are subject to VAT, where applicable.



- 'I' frame leg configuration with modesty panel
- OPCONF1A supplied with 1 x 1320mm underframe. Seats up to 8 people
 OPCONF2 supplied in 2 x 1700mm sections with 2 x 1320mm
- underframes. Seats up to 10 people
 OPCONF3 supplied in 2 x 1700mm sections and 1 x 1400mm centre section with 3 x 1320mm underframes. Seats up to 14 people

EXECUTIVE DESKING

// 08

Need something a little fancier? You'll find it here. This range is designed to add a touch of high end to your office without compromising on comfort or style.

0

E&EO. All items are subject to VAT, where applicab

CONTENTS

124 E-Space

128 Regent

130 Regent Bookcases & Cupboards



E SPACE

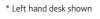


36^{MM} TOP THICKNESS

5^{YR}



* Left hand desk shown



DESK

* Right hand desk shown

DESK						2 DRAWER PEDE
		Dimensions		RRP		
		W	D	н		
ES605CAP	R/H	2200	1190	750	£567.00	ES600CAP
ES604CAP	L/H	2200	1190	750	£567.00	ES602CAP

2 DRAWER PEDESTAL DESK

			C	Dimensio	ns	RRP
			W	D	н	
0	ES600CAP	R/H	2200	1190	750	£764.00
0	ES602CAP	L/H	2200	1190	750	£764.00

3 DRAWER PEDESTAL DESK

		0	RRP		
		W	D	н	
ES601CAP	R/H	2200	1190	750	£734.00
ES603CAP	L/H	2200	1190	750	£734.00



- Hard wearing MFC in cappuccino wood finish
- Left and right hand desk options
- 36mm top and 50mm wide leg panels
- Brushed aluminium handles
- Lockable drawers
- Pedestals include a pen tray drawer



TOP FINISH // FRAME FINISH



E SPACE





RETURN 3 DRAWER

RETURN 2 DRAWER

	D	Dimensions				
	W	D	н			
ES606CAP	1380	480	700	£469.00		

	W	D	н	
ES607CAP	1380	480	700	£440.00



CIRCULAR MEETING TABLE

36[™]

RRP

Dimensions

THICKNESS

	[Dimensio	ns	RRP
	W	D	н	
S609CAP	1200	1200	750	£441.00



2 DRAWER MOBILE PEDESTAL

	C	Dimensions			
	W	D	н		
ES622CAP	406	550	640	£256.00	



FINISH

Hard wearing MFC in cappuccino wood finish

Brushed aluminium handlesPedestals include a pen tray drawer

• Lockable

3 DRAWER MOBILE PEDESTAL

	RRP		I	Dimensio	ns	RRP
н			W	D	н	
40	£256.00	ES621CAP	406	550	640	£235.00



HIGH STORAGE CABINET

	Shelves	Dimensions		ns	RRP
		W	D	н	
ES624CAP	3	806	425	1900	£571.00



LOW CABINET

	Shelves	[Dimensions		
		W	D	н	
ES626CAP	1	806	425	825	£283.00



BARREL SHAPED TABLE

	Dimensions			RRP
	W	D	н	
ES608CAP	2200	1000	750	£541.00



HIGH STORAGE CABINET WITH GLASS DOORS

	Shelves	Dimensions		ns	RRP
		w	D	н	
ES625CAP	3	806	425	1900	£809.00

REGENT






BOW FRONTED EXECUTIVE DESK

RECTANGULAR EXECUTIVE DESK

	D	imensio	ns	RRP		C	Dimensio	ns	RRP
	W	D	н			W	D	н	
TR2090	2000	900	750	£553.00	TR1890	1800	900	750	£503.00



SIDE RETURN

RECTANGULAR W

36^{MM} TOP THICKNESS

5

	D	imensio	ns	RRP			Dimensio	ns	RRP
	W	D	н			W	D	н	
TR1060	1000	600	750	£252.00	TRUDP3	435	565	700	£402.00

// NOTE: Fits both left & right sides of desk





MEETING TABLE

	[Dimensions		
	W	D	н	
TR1200MT	1200	1200	750	£377.00



UNDER DESK PEDESTAL





BOARDROOM TABLE

	Dimensions			RRP
	W	D	н	
TR1810BT	1800	1150	750	£483.00
TR2410BT	2400	1250	750	£603.00

REGENT BOOKCASES & CUPBOARDS





 Part of our Regent range with premium wood finishes and chrome detailing • Chrome glide feet for a stylish look

36^{MM} TOP THICKNESS

5^{YR}

COMPONENT GUARANTEE

		Shelves	Dimensions		ensions		RRP
			W	D	н	S	
TR8040	Bookcase	1	1005	404	800	-	£302.00
TR1640	Bookcase	3	1005	404	1560	765	£503.00
TR8040CP	Cupboard	1	1005	404	800	-	£428.00
TR1640CP	Cupboard	3	1005	404	1560	765	£704.00











- Part of our Regent range with premium wood finishes and chrome detailing
- A tall cupboard with split frosted glass doors in dark walnut or nova oak
- Chrome adjustable feet to avoid marking floors

	Shelves		Dimensions		RRP	
		W	D	н	S	
TR1640GCP	3	1005	404	1560	765	£855.00



MEETING TABLES

// 09

While you're not always in control of the agenda at meetings, you can be in control of what you choose to sit at during them. The style needn't be compromised for comfort with this range of product, nor should space constrictions; as we've included products that make flexible meeting spaces easy.

CONTENTS

- 134 Plateau
- 136 Plateau High138 Meeting Tables
- 140 Reflex
- **141** Lux

132

- 142 Windsor
- 143 Aerofoil
- 144 Fraction Infinity Tables
- 146 Tilting Tables
- 147 Economy Tilting Tables

- **148** Union Folding Tables
- 150 One Tables
- 151 Contract Blocks152 Picnic
- 154 Modular Tables
- 155 Summit
- 156 Start 18 Multipurpose
- 158 Contract Tables

E&EO. All items are subject to VAT, where applicable

160 Coffee Tables



PLATEAU



ROUND MEETING TABLE

	[RRP			
	W	D	н		
ZPLA1200D	1200	1200	740	£727.00	Z
ZPLA1400D	1400	1400	740	£773.00	Z



5^{YR} COMPONENT GUARANTEE

25^{MM} TOP THICKNESS

SQUARE MEETING TABLE

	RRP		1	Dimensio	ns	RRP
н			W	D	н	
740	£727.00	ZPLA1414S	1400	1400	740	£952.00
740	£773.00	ZPLA1616S	1600	1600	740	£1012.00



RECTANGULAR MEETING TABLE

	[Dimensions		
	W	D	н	
ZPLA1680R	1600	800	740	£881.00
ZPLA1890R	1800	900	740	£921.00
ZPLA2010R	2000	1000	740	£967.00
ZPLA2210R	2200	1000	740	£986.00
ZPLA2412R	2400	1200	740	£1088.00
ZPLA2814R	2800	1400	740	£1555.00



BARREL MEETING TABLE

	C	Dimensions		
	W	D	н	
ZPLA2010B	2000	1000	740	£981.00
ZPLA2412B	2400	1200	740	£1102.00



LOW STOOL						BENCH
			Dimensions			
		W	D	н		
SPS-LSTL	Plain top	375	375	500	£408.00	SP-SPS-N
SPS-LSTL-BTN	Button Top	375	375	500	£413.00	SP-BEN-N

ANT

TOP FINISHES // FRAME FINISH

wнт //

ок







			D	imensio	ns	RRP
			W	D	н	
8.00	SP-SPS-N	Plain top	1180	375	500	£684.00
3.00	SP-BEN-N	Button top	1180	375	500	£721.00

FABRIC FINISH







PLATEAU HIGH



HIGH TABLE

	C	Dimensions		
	W	D	н	
ZPLAP1410R	1400	1000	830	£1206.00
ZPLAP1610R	1600	1000	830	£1257.00
ZPLAP1810R	1800	1000	830	£1307.00
ZPLAP2010R	2000	1000	830	£1357.00
ZPLAP2210R	2200	1000	830	£1407.00
ZPLAP2410R	2400	1000	830	£1458.00

5^{YR} COMPONENT GUARANTEE

25^{MM} TOP THICKNESS

HIGH STOOL

		Dimensions			RRP
		W	D	н	
SP-SPS-HSTL	Plain	375	375	830	£603.00
SP-SPS-HSTL-BTN	Button	375	375	830	£614.00

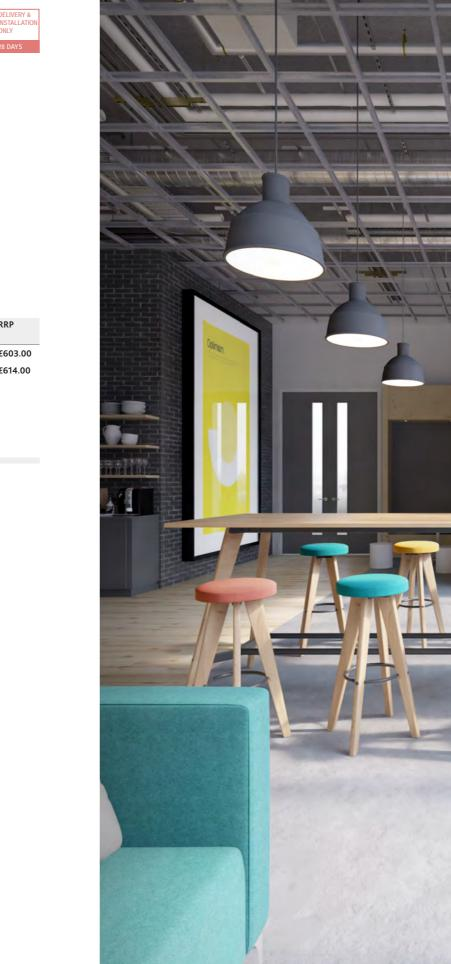
TOP FINISHES // FRAME FINISH





FABRIC FINISH

// NOTE: Priced in Camira Rivet





MEETING TABLES



ALTO HIGH BENCH



HARMONY HIGH BENCH

	Dimensions			RRP	
	W	D	н		
AB22/12	2200	1200	1050	£1323.00 •	HB14/9
AB24/12	2400	1200	1050	£1385.00 •	HB16/9
AB26/12	2600	1200	1050	£1449.00 •	HB18/9
AB28/12	2800	1200	1050	£1511.00 •	HB20/9*
AB30/12	3000	1200	1050	£1574.00 •	* Model includes support frame

	RRP	ons	imensio	D	
		н	D	W	
•	£685.00	1050	900	1400	
•	£712.00	1050	900	1600	
•	£739.00	1050	900	1800	
•	£767.00	1050	900	2000	

5^{YR} COMPONENT GUARANTEE

ADE O RDER



LOCO BENCH

	I	Dimensions			
	W	D	н		
LB14/8	1400	800	740	£602.00	•
LB16/8	1600	800	740	£630.00	•
LB18/8	1800	800	740	£658.00	•
LB20/8	2000	800	740	£685.00	•

MFC TOP FINISHES







LOCO SEAT

	C	RRP		FSP		
	w	D	н			FSP
LBS13	1300	330	450	£455.00	•	ISP1
LBS15	1500	330	450	£477.00	•	ISP1
LBS17	1700	330	450	£499.00	•	ISP1
LBS19	1900	330	450	£520.00	•	ISP1



LOCO SEAT PADS

		D	imensio	ns	RRP	
		W	D	н		
FSP13	Full length seat pad	1300	330	450	£170.00	
FSP15	Full length seat pad	1500	330	450	£188.00	
FSP17	Full length seat pad	1700	330	450	£198.00	
FSP19	Full length seat pad	1900	330	450	£212.00	
ISP13	3 individual seat pads	1300	330	450	£177.00	
ISP15	3 individual seat pads	1500	330	450	£195.00	
ISP17	3 individual seat pads	1700	330	450	£209.00	
ISP19	3 individual seat pads	1900	330	450	£219.00	

• Refer to trade price list. E&EO. All items are subject to VAT, where applicable.



REFLEX



1

RRP

MFC

740 £1380.00

740 £1986.00

£1257.00

£1558.00

£1684.00

£1808.00

£1925.00

н

740

740

740

740

740

Dimensions

D

1000

1000

1200

1200

1200

1400

2800 1400

W

1600

1800

2000

2200

2400

2600

ONE PIECE RECTANGULAR MEETING TABLE

ONE PIECE OCTAGONAL CONFERENCE TABLE

	0	Dimensio	ns	RRP	
	W	D	н	MFC	
ROCT2400	2400	1000	740	£1823.00	RMT16/10
ROCT2600	2600	1200	740	£1882.00	RMT18/10
ROCT2800	2800	1200	740	£1958.00	RMT20/12
ROCT3000	3000	1400	740	£2824.00	RMT22/12

• ROCT3000 features a shared cable tray



TWO PIECE RECTANGULAR MEETING TABLE

	C	Dimensions		
	W	D	н	MFC
RMT30/14	3000	1400	740	£2659.00
RMT32/14	3200	1400	740	£2715.00
RMT36/14	3600	1400	740	£2826.00
RMT40/14	4000	1400	740	£2936.00
RMT44/14	4400	1400	740	£3047.00
RMT48/14	4800	1400	740	£3156.00

Shared centre leg



Adjustable levelling feet

Tapered angled legs with steel subframe

RMT24/12

RMT26/14

RMT28/14





LUX



1000 DEEP RECTANGULAR MEETING TABLE

		Dimensio	ns	RRP
W D H MFC	W	D	н	MFC
LUXMT12/10 1200 1000 725 £1145.00 • LUXOCT2600	2600	1200	725	£1882.00
LUXMT14/10 1400 1000 725 £1201.00 • LUXOCT2800	2800	1200	725	£1958.00 🖕
LUXMT16/10 1600 1000 725 £1258.00 •				
LUXMT18/10 1800 1000 725 £1380.00 •				
LUXMT20/10 2000 1000 725 £1505.00 •				
LUXMT22/10 2200 1000 725 £1628.00 •				
LUXMT24/10 2400 1000 725 £1752.00 •				
LUXMT26/10 2600 1000 725 £1814.00 •				
LUXMT28/10 2800 1000 725 £1877.00 •				



1400 DEEP RECTANGULAR MEETING TABLE

	0	Dimensio	ıs	RRP
	W	D	н	MFC
LUXMT16/14	1600	1400	725	£1366.00 •
LUXMT18/14	1800	1400	725	£1490.00 •
LUXMT20/14	2000	1400	725	£1617.00 •
LUXMT22/14	2200	1400	725	£1738.00 •
LUXMT24/14	2400	1400	725	£1863.00 •
LUXMT26/14	2600	1400	725	£1925.00 •
LUXMT28/14	2800	1400	725	£1986.00 •



5^{rr} Component GUARANTEE MADE TO ORDER



1200 DEEP OCTAGONAL CONFERENCE TABLE

- Tapered oak angled legs as standard
- Steel sub frame
- Adjustable levelling feet
- Supplied with horizontal three channel cable management when ordered with a power module. See page 143

MFC FINISHES



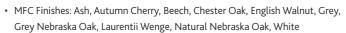
FRAME FINISHES



// MEETING TABLES

WINDSOR

• Gives a distinct and traditional appeal to any meeting or boardroom Hand finished





AEROFOIL

• A beautiful yet practical solution to your meeting room Optional power modules can be incorporated • MFC Finishes: Ash, Autumn Cherry, Beech, Chester Oak, English Walnut, Grey, Grey Nebraska Oak, Laurentii Wenge, Natural Nebraska Oak, White • Metalwork Finishes: Silver, Black Graphite, White



OVAL CONFERENCE TABLE

OVAL CONFERENCE TABLE					DOUBLE D ENDED CONFERENCE	TAB	LE		
	I	Dimensio	ns	RRP		D	Dimensior	15	RRP
	W	D	н	MFC		W	D	н	MFC
OVT24	2400	1200	740	£1298.00 •	DDT24	2400	1200	740	£1298.00 •

Arrowhead leg base with modesty panel. Seating up to 8 people



BARREL CONFERENCE TABLE

		Dimensions						Di	m
	W	D	н	MFC			V	N	
BST24	2400	1200	740	£1298.00	•	CONF2AL	34	100	12

Arrowhead leg base with modesty panel. Seating up to 8 people



Arrowhead leg base with modesty panel. Seating up to 8 people



DOUBLE D ENDED CONFERENCE TABLE

D	imensior	ıs	RRP		[Dimensio	ns	RRP	
w	D	н	MFC		W	D	н	MFC	
400	1200	740	£1298.00 •	CONF2AL	3400	1200	740	£1849.00	•

 Arrowhead leg base with modesty panel. Seating up to 10 people • Supplied in 2 x 1700mm sections





• Refer to trade price list. E&EO. All items are subject to VAT, where applicabl



BARREL SHAPED BOARDROOM TABLE

	[Dimensions		RRP			Dimensions		RRP	
	W	D	н	MFC			W	D	н	MFC
ABT26	2600	1300	740	£2111.00	•	ABT40	4000	1300	740	£3229.00 •
ABT28	2800	1300	740	£2186.00	•	Barrol chapad top with alliptical baco wi	th cilver		uariah	+

· Barrel shaped top with elliptical base with silver extruded upright

Horizontal & vertical cable management. Seating up to 8 people



POWER MODULE TYPE 1

	RRP
PPM2/S	£262.00
PPM2/B	£337.00



PPM2/W £337.00

• 2 x Power sockets, 3.15 Amps individually fused

· Available in black, silver & white

POWER & DATA MODULE TYPE 1

- RRP PPMD2/S £352.00
- PPMD2/B £424.00
- PPMD2/W £428.00
- 2 x Power sockets, 3.15 Amps individually fused & 2 x Cat5e data sockets
- Includes 3 metre data cable
- Available in black, silver & white

POWER & DATA MODULE COLOURS



Silver with Grey trim / S $\,$ Black with Black trim / $B\,$ White with Grey trim / $W\,$ (Standard lead time) (4 week lead time) (4 week lead time)



BARREL SHAPED BOARDROOM TABLE

- Barrel shaped top with elliptical base with silver extruded upright
- Horizontal & vertical cable management
- Seating up to 12 people. Supplied in 2 x 2000mm sections



POWER MODULE TYPE 2

	RRP	
PPM4/S	£359.00	•
PPM4/B	£475.00	•
PPM4/W	£475.00	•

- 4 x Power sockets, 3.15 Amps individually fused
- Available in black, silver & white



POWER & DATA MODULE TYPE 2

	RRP	
PPMD4/S	£432.00	•
PPMD4/B	£549.00	•
PPMD4/W	£549.00	•

- 4 x Power sockets, 3.15 Amps individually fused & 2 x Cat5e data sockets
- Includes 3 metre data cable
- Available in black, silver & white

MAINS CABLE - BLACK PLUG

	Length	RRP	
3M	3000	£18.00	•
5M	5000	£22.00	•
7M	7000	£27.00	•



FRACTION INFINITY TABLES







SQUARE MEETING TABLES

	C	Dimensions		
	W	D	Н	
ZFIMT1212	1200	1200	740	£404.00
ZFIMT1414	1400	1400	740	£449.00
ZFIMT1616	1600	1600	740	£510.00

RECTANGULAR MEETING TABLES

	C	Dimensions		
	W	D	н	
ZFIMT1408	1400	800	740	£333.00
ZFIMT1608	1600	800	740	£354.00
ZFIMT1808	1800	800	740	£364.00
ZFIMT2010	2000	1000	740	£476.00
ZFIMT2412	2400	1200	740	£601.00

TOP FINISHES // FRAME FINISHES

• A modern twist on the traditional 4 leg table

to our sales team for further information

together or collaborative spaces

• Intermediate legs facilitate larger tables to support teams working

• There are an infinite amount of configurations and sizes, please speak





TILTING TABLES



D-END

	C	Dimensions		
	W	D	н	
OTT1470DEND	1400	700	720	£573.00
OTT1680DEND	1600	800	720	£584.00



25^{MM} TOP THICKNESS

TRAPEZOIDAL

D	Dimensions		
W	D	н	
1400	700	720	£573.00
1600	800	720	£584.00
	W 1400	W D 1400 700	W D H 1400 700 720





ECONOMY D-END

	D	Dimensions F		RRP	Dimensions		ns	RRP	
	W	D	Н			W	D	н	
OETT1470DEND	1400	700	720	£337.00	OETT1680TRAP	1600	800	720	£362.00
OETT1680DEND	1600	800	720	£362.00					



RECTANGULAR


	I	Dimensions		
	W	D	н	
OTT1270	1200	700	720	£563.00
OTT1280	1200	800	720	£565.00
OTT1470	1400	700	720	£573.00
OTT1480	1400	800	720	£575.00
OTT1670	1600	700	720	£584.00
OTT1680	1600	800	720	£587.00
OTT1880	1800	800	720	£598.00



- Available with a silver frame
- Can be stacked or nested
- · Ideal for multi-functional rooms where space is at a premium
- Lockable castors

TOP FINISHES // FRAME FINISH





E&EO. All items are subject to VAT, where applicable.



ECONOMY RECTANGULAR

	Dimensions			RRP
	W	D	н	
OETT1270	1200	700	720	£311.00
OETT1280	1200	800	720	£311.00
OETT1470	1400	700	720	£337.00
OETT1480	1400	800	720	£337.00
OETT1670	1600	700	720	£362.00
OETT1680	1600	800	720	£362.00





ECONOMY TRAPEZOIDAL

• Only order with 800 depth Rectangular

- A mobile table with manual adjustment thumb wheels to tilt top
- Available with a silver frame
- Can be stacked or nested
- Ideal for multi-functional rooms where space is at a premium
- Lockable castors

TOP FINISHES // FRAME FINISH



UNION FOLDING TABLES








RECTANGULAR

	D	imensio	RRP			
	W	D	н	SILVER	CHROME	
OUFT1270	1200	700	725	£322.00	£332.00	
OUFT1280	1200	800	725	£322.00	£332.00	
OUFT1470	1400	700	725	£342.00	£352.00	
OUFT1480	1400	800	725	£342.00	£352.00	
OUFT1670	1600	700	725	£352.00	£362.00	
OUFT1680	1600	800	725	£352.00	£362.00	

TRAPEZOIDAL

	Dimensions			RRP	
	W	D	н	SILVER	CHROME
OUFT1680TRAP	1600	800	725	£382.00	£392.00





- Fold flat legs for easy storage
- Chrome and silver leg options
- Ideal for multifunctional rooms where space is at a premium

TOP FINISHES // FRAME FINISHES



ONE TABLE



RECTANGULAR

Dimensions			RRP
W	D	н	
1200	800	730	£201.00
1400	800	730	£222.00
1600	800	730	£242.00
1800	800	730	£262.00
	w 1200 1400 1600	W D 1200 800 1400 800 1600 800	W D H 1200 800 730 1400 800 730 1600 800 730



CIRCULAR

OFPCMT10D OFPCMT12D

0	RRP		
W	D	Н	
1000	1000	730	£209.00
1200	1200	730	£229.00

25^{MM} TOP THICKNESS



BOARDROOM TABLE 2400

BOARDROOM TABLE 1800					BOARDROOM TABLE 2400				
	Dimensions R		RRP		Dimensions			RRP	
	W	D	н			W	D	н	
OFPBD1800	1800	1200	730	£260.00	OFPBD2400	2400	1200	730	£337.00







ROUND MEETING TABLE

	I	Dimensions			
	W	D	н		
TES1100D	1100	1100	730	£260.00	



D-END MEETING TABLE

W 1800	D 1000	H 730	£549.00
1800	1000	730	£540.00
		750	LJ+5.00
2400	1200	730	£658.00
2400	1200	730	£463.00
	2.00	2100 1200	2100 1200 150





CONTRACT BLOCKS



CONTRACT BLOCK SQUARE

W D H W D	н	
CH2697 1000 1000 725 £347.00 CH2696 1000 1000	725	£319.00

TOP FINISHES // FRAME FINISH







25^{MM} TOP THICKNESS



CONTRACT BLOCK SEMI



PICNIC



RRP

740 **£592.00** 740 **£603.00**

740 **£691.00**






LOW TABLE

BENCH					LOW TABLE			
	C	Dimensio	ns	RRP		C	imensio	ns
	W	D	н			W	D	н
PCB1435 (FITS 1600 LOW TABLE)	1400	350	410	£429.00	PCTL1680	1600	800	740
PCB1635 (FITS 1800 LOW TABLE)	1600	350	410	£450.00	PCTL1880	1800	800	740
PCB1835 (FITS 2000 LOW TABLE)	1800	350	410	£462.00	PCTL2000	2000	800	740



HIGH TABLE

	D	Dimensions			
	W	D	н		
PCTH1680	1600	800	1100	£647.00	
PCTH1880	1800	800	1100	£658.00	
PCTH2000	2000	800	1100	£734.00	



- 25mm top thickness
- Heavy duty frame (KD)
- Two table height options available



MODULAR TABLES





5^{YR} COMPONENT GUARANTEE

25^{MM} TOP THICKNESS

TO ORDER

RRP MFC

£552.00 •

н 740

D

690

1600

RECTANGULAR

TR18

	D	Dimensions		RRP		
	W	D	н	MFC		
TR8	800	800	740	£267.00	•	TSC16
TR10	1000	800	740	£278.00	•	
TR12	1200	800	740	£292.00	•	
TR14	1400	800	740	£317.00	•	
TR16	1600	800	740	£340.00	•	

740 **£366.00** •

800

1800



TRAPEZOIDAL

	D	Dimensions			
	W	D	н	MFC	
TT14	1400	690	740	£506.00	
TT16	1600	690	740	£552.00	



- MFC top with welded underframe
- 40mm diameter tubular legs

Edging Finishes	RRP
White with Black	POA
White with Laurenti Wegne	POA
White with Plywood Effect	POA

MFC FINISHES







• Refer to trade price list. E&EO. All items are subje

SUMMIT




RECTANGULAR DESK

	D	imensio	ns	RRP		C	imensio	ns	RRP
	W	D	н			W	D	н	
TSMT1680REC	1600	800	730	£315.00	TSMT80DSEM	1600	800	730	£343.00

TOP FINISHES // FRAME FINISH







25^{MM} TOP THICKNESS



SEMI-CIRCULAR DESK

START 18 MULTIPURPOSE





18



RECTANGULAR DESK


	C	Dimensions			
	W	D	н		
OMPT1280REC	1200	800	730	£134.00	
OMPT1680REC	1600	800	730	£144.00	
OMPT1880REC	1800	800	730	£150.00	

SEMI-CIRCULAR DESK

	C	Dimensions				
	W	D	Н			
OMPT1680SEMI	1600	800	730	£254.00		

TRAPEZOIDAL DESK

	D	Dimensions			
	W	D	н		
OMPT1680TRAP	1600	692	730	£254.00	



- A range of tables in four different shapes to enable you to make the best use of your space
- Flatpack frame construction
- Ideal for constructing meeting or boardroom tables of different shapes

TOP FINISHES // FRAME FINISHES



CONTRACT TABLES



25^{MM} TOP THICKNESS

5

LOW TABLE

	I	Dimensions			
	W	D	н		
CH2683	600	600	430	£276.00	
CH2693	800	800	430	£330.00	

	[Dimensions		
	W	D	н	
CH2684	600	600	725	£309.00
CH2694	800	800	725	£363.00



HIGH TABLE

	0	Dimensions			
	W	D	н		
CH2685	600	600	1105	£395.00	
CH2695	800	800	1105	£435.00	



E&EO. All items are subject to VAT, where applicable





COFFEE TABLES





5^{YR}

RRP

WOODEN SQUARE TABLE

		Dimensions			RRP		
		W	D	н			
MMIT-1		555	555	400	£472.00	•	MN
	FINISH						•
	WH						• •



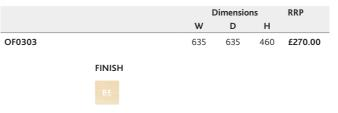
Dimensions

- H
 W
 D
 H

 100
 £472.00
 •
 MMIT-2
 1295
 555
 400
 £726.00
 •
 - Four leg wooden frame
 - White top and a natural finish for the legs



ICEBERG SQUARE TABLE





SPIRIT FROSTED GLASS TOP TABLE

	Dimensions			RRP
	W	D	н	
ST10C Chrome Wire Base	680	680	420	£365.00
EINICHES				





SPIRIT WOODEN TOP TABLE

	E	Dimensions				
	W	D	н			
ST11C Chrome Wire Base	680	680	420	£275.00	•	

• Perfect for breakout and reception areas



ASTRAL LOW

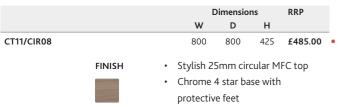
	I	Dimensions		
	W	D	н	
CH2677	600	600	420	£205.00



FR: Low
Material: Wood veneer or high gloss lacquer



CIRCULAR COFFEE TABLE





ICEBERG RECTANGULAR TABLE

	D	Dimensions		
	W	D	н	
OF0302	1220	635	460	£393.00

• Ideal for reception areas



TRIPOD COFFEE TABLE

	Dimensions			RRP
	W	D	н	
CH2670	500	500	410	£117.00
CH2671	500	500	455	£128.00
CH2672	750	750	520	£188.00
FINISH				

RECEPTION

//10

Great first impressions are essential, and nothing says welcome more than a new open space featuring a contemporary reception unit and a big smile. With our modular units, space needn't ever be an issue - create your own.

CONTENTS

0

- 164 Invite Reception
- 168 Modular Reception
- 170 Reception



INVITE RECEPTION



CONVEX 90° BASE UNITS

	Dimensions			RRP		
	R	D	н			
PRUTR9-8P	900	800	727	£642.00	•	PRUTCR12-8P
PRUTR12-8P	1200	800	727	£913.00	•	

// NOTE: Please specify if pre-drilling to accept shelf is required (included in price)



CONVEX 90° BASE UNITS WITH COUNTER TOPS

	Dimensions			RRP	
	R	D	н		
PRUTR9-8C	900	800	1192	£1029.00 •	PRUTO
PRUTR12-8C	1200	800	1192	£1300.00 •	



// NOTE: Please specify if pre-drilling to accept shelf is required (included in price)

RRP

727 **£813.00** •

Dimension D н

800

R

1200

CONCAVE 90° BASE UNIT WITH COUNTER TOP

CONCAVE 90° BASE UNIT

	D	ns	RRP	
	R	D	н	
PRUTCR12-8C	1200	800	1192	£1200.00



CONVEX 45° BASE UNITS

	D	imensio	ns	RRP			D	imensior	ıs	RRP	
	R	D	н				R	D	н		
PRUTS9-8P	900	800	727	£642.00	•	PRUTCS12-8P	1200	800	727	£813.00	•
PRUTS12-8P	1200	800	727	£813.00	•						
PRUTS18-8P	1800	800	727	£933.00	•						

// NOTE: Please specify if pre-drilling to accept shelf is required (included in price)



CONVEX 45° BASE UNIT WITH COUNTER TOPS

	Dimensions R D H 900 800 727 1200 800 727 1800 800 727		RRP		C	imensio	ns	RRP	
	R	D	н			R	D	н	
PRUTS9-8C	900	800	727	£1029.00 •	PRUTCS12-8C	1200	800	1192	£1200.00 •
PRUTS12-8C	1200	800	727	£1300.00 •					
PRUTS18-8C	1800	800	727	£1495.00 •					



RECTANGULAR BASE UNITS

	D	imensio	ns	RRP	
	W	D	Н		
PRUT08-8P	800	727	800	£368.00	•
PRUT10-8P	1000	727	800	£415.00	•
PRUT12-8P	1200	727	800	£430.00	• WHEELCHAIR A
PRUT14-8P	1400	727	800	£435.00	•
PRUT16-8P	1600	727	800	£454.00	•
PRUT18-8P	1800	727	800	£485.00	• PRUT16-8W
PRUT20-8P	2000	727	800	£513.00	PRUT18-8W



£430.00	•	WHEELCHAIR ACCESS BASE UN	NITS				
£435.00	•		D	imensio	ns	RRP	
£454.00	•		W	D	н		
£485.00	•	PRUT16-8W	1600	800	727	£454.00	•
£513.00	•	PRUT18-8W	1800	800	727	£485.00	•



RIPPLE BASE UNIT

	Dimensions W D H 1200 1050 727 g to accept shelf is required (included in MFC FINISHES ANT A BAR			RRP						Dimensio	ns	RRP
	W	D	н						W	D	н	
PRUTRP12-8P	1200	1050	727	£813.00	•	PRUTRP12-8C			1200	1050	1192	£1299.00 •
// NOTE: Please specify if pre-drilling to accept shelf is required (included in price)												
MFC FINIS	SHES											
ANT	A AC	BAR	BE	CON GO	E	GRY LOK MA	NEO VO	w	и			



// NOTE: Please specify if pre-drilling to accept shelf is required (included in price)



CONCAVE 45° BASE UNIT

// NOTE: Please specify if pre-drilling to accept shelf is required (included in price)



CONCAVE 45° BASE UNIT WITH COUNTER TOP



RIPPLE BASE UNIT WITH COUNTER TOP

INVITE RECEPTION



PEDESTALS

	Drawers	0	Dimensio	ns	RRP		
		W	D	н			
PDHP82	2	434	800	727	£373.00	•	PSD04-8
PDHP83	3	434	800	727	£373.00	• .	Shelf included
PDHP84	4	434	800	727	£373.00		Available in RH or LH



DOUBLE DOOR CUPBOARDS

Shelf included

	D	imensio	ns	RRP	
	W	D	н		
PSD08-8	800	800	727	£468.00	•
PSD10-8	1000	800	727	£505.00	•



HATCH MODULE

SINGLE DOOR CUPBOARD

D	ns	RRP		
W	D	н		
1000	800	727	£500.00	•

RRP

727 £395.00 •

Dimensions W D H

800

434

Available in RH or LH

• Hatch module must be attached to either a wall or an adjacent desk

Fixings not included

Cut-Back Leg

PRHM-8



// NOTE 1: These Receptions are delivered built-up. Therefore customers must complete a questionnaire about access.

// NOTE 2: When situated against a wall, the Lift-up Hatch and Gate unit must be firmly secured to wall. This is the customers responsibility and instructions will be left with the unit.



Lift-Up Hatch and Gate (See Note 2)



Pigeon Hole Option



STRAIGHT RECEPTION SHELVES

	C	Dimensio	ns	RRP				D	imensior	ıs	RRP	
	W	D	н	MFC	GLASS			W	D	н	MFC	GLASS
PRS08	800	325	245	£197.00	£355.00	•	PRSRP12	1200	325	245	£249.00	£1371.00 •
PRS10	1000	325	245	£206.00	£375.00	•						
PRS12	1200	325	245	£214.00	£420.00	•						
PRS14	1400	325	245	£226.00	£461.00	•						
PRS16	1600	325	245	£239.00	£511.00	•						
PRS18	1800	325	245	£248.00	£555.00	•						
PRS20	2000	325	245	£258.00	£611.00	•						



90° RECEPTION SHELVES

		D	imensio	ns	RRP					D	imensio	ns	RRP		
		W	D	н	MFC	GLASS				W	D	н	MFC	GLASS	
PRSR9	Convex	900	325	245	£216.00	£934.00	•	PRSS9	Convex	900	325	245	£218.00	£934.00	•
PRSR12	Convex	1200	325	245	£247.00	£1371.00	•	PRSS12	Convex	1200	325	245	£249.00	£1371.00	•
PRSR18	Convex	1800	325	245	£310.00	£1681.00	•	PRSCS12	Concave	1200	325	245	£217.00	£934.00	•
PRSCR12	Concave	1200	325	245	£217.00	£934.00	•								



COUNTER TOP UNITS

	C	Dimensio	ns	RRP							
	W	D	н								
PRCT08	800	325	465	£207.00	•						
PRCT10	1000	325	465	£223.00	•	PIGEON HOLE UNIT					
PRCT12	1200	325	465	£238.00	•			Dimensi	ons	RRP	
PRCT14	1400	325	465	£250.00	•		w	D	Н		
PRCT16	1600	325	465	£266.00	•	PRPHU	56	300	439	£224.00	•
PRCT18	1800	325	465	£278.00	•						
PRCT20	2000	325	465	£288.00	•	• Unit can be sited under any rectan	igular count	er top uni	t		



RIPPLE RECEPTION SHELVES



45° RECEPTION SHELVES



iny rectangula er top u

MODULAR RECEPTION





25[™]

TOP THICKNESS

5[°]

STRAIGHT UNITS

	Dimensions		RRP	
	W	D	н	
RCM800SBU	800	800	742	£270.00
RCM1200SBU	1200	800	742	£332.00
RCM1600SBU	1600	800	742	£373.00

FINISHES

BEECH

DARK WALNUT

GREY OAK

NOVA OAK

CORNER UNIT				
	C	Dimensio	ns	RRP
	W	D	н	
RCMCB	800	800	742	£337.00

wн


STRAIGHT TOPS

	D	imensio	ns	RRP		C	Dimensio	ns	RRP
	W	D	н			W	D	н	
RCM800SHU	800	315	400	£172.00	RCMCH	800	800	400	£239.00
RCM1200SHU	1200	315	400	£182.00					
RCM1600SHU	1600	315	400	£234.00					

Combine base units and optional counter tops to create your ideal solution

• 25mm top thickness

• Reception units are offered in 6 wood finishes to compliment your office





CORNER TOP

UNITS

RCA1400

RCA1600

RECEPTION





25^{MM} TOP THICKNESS

UNIT WITH EXTENSIONS

	D	imensio	ns	RRP
	W	D	н	
RCA1400EX	2400	890	1165	£746.00
RCA1600EX	2600	890	1165	£800.00



- A self-contained reception unit with a high shelf and private desk with cable port
- Extension unit available for extra space or to allow access for wheelchair users
- A light is also available to illuminate the back of the unit

LIGHTING PACK

RCALIGHT		

TOP & SIDE FINISHES // EXTENTION LEG FINISHES

£167.00

RRP

RRP

£575.00

1165 **£631.00**

D

890

890

н

1165

w

1460

1660





E&EO. All items are subject to VAT, where applicable



RECEPTION MIX & MATCH

The reception desk has the option to separately pick the finish of the tops and sides, enabling you to mix finishes and create a reception unit that fits in with the office decor.

When ordering, select the finish for <u>Box A</u> to choose the desk and reception tops and select the finish for <u>Box B</u> to choose the front and side panel finish.

Box A

WELCOME



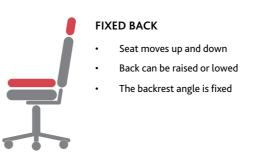
THINGS TO CONSIDER

The correct office chair is a very important decision to make. The right chair promotes good posture and comfort, which enhances productivity and ensures a happy, competent workforce. The average office chair can be in use for 1900 hours over the course of a year. Our selection of office seating ranges from operator, through to executive and posture seating.

IMPORTANT THINGS TO CONSIDER:



MECHANISM USER GUIDE



ASYNCHRO / ASYNCHRO TORSION

- Seat moves up and down
- Back can be raised or lowered
- Backrest angle can be fixed or set to free float
- Seat angle can be fixed to desired angle
- Torsion control knob can be adjusted to match body weight

SYNCHRO

- Seat moves up and down
- Backrest and seat angle can be fixed or set to free float (2:1 ratio)
- Synchro chairs can be fixed in either 3, 4 or 5 positions
- Torsion control knob can be adjusted to match body weight

RATCHET BACK

Back can be raised or lowered independently of chair functions

SEAT SLIDE

Seat depth can be increased or decreased independently of chair functions

Want to match your own décor? We offer an exciting unlimited fabrics service which allows you to choose your own fabric, and we'll do the rest. Look out for our unlimited fabrics icon on all products included in this service. Please see pages 414 - 419 for fabric options on seating.



PERMANENT CONTACT (PCB)

- Seat moves up and down
- Back can be raised or lowed
- Backrest angle can be fixed or set to free float - i.e. in 'permanent contact' with your back is fixed



LOCK TILT

- Seat moves up and down
- Tilt of chair can be locked or set to free float
- Torsion control knob can be adjusted to match body weight



KNEE - TILT

- Seat moves up and down
- Backrest and seat angle can be fixed or set to free float (2:1 ratio)
- Knee tilt chairs can be fixed in either 3, 4 or 5 positions
- Torsion control knob can be adjusted to match body weight



LUMBAR SUPPORT

- Backrest provides support for the natural 'S' shape of the spine
- Prevents slumping and reduces stress on the spine and pelvis



STACKING CHAIR

- Designed to be safely stacked
- Recommended number of chairs per stack is stated in product details if relevant



SEATING FAMILIES

// 11

There's nothing quite like family, and we understand this. Just like family, you might share the same name, but everybody has unique qualities. Our seating family section showcases a range of seating family ranges that allow for consistency without compromising on tailoring for individual uses.

.

CONTENTS


- 176
 Rome

 180
 Vogue
- 182 Denali
- 184 Air Task
- 186 Milan



ROME MESH HB





5^{YR}

2^{YR} UPHOLSTERY GUARANTEE **115^{кд}** WEIGHT TOLERANCE



£302.00

£58.00

£68.00

£47.00

// WH GR BK

8^H

HOURS USAGE

115^{KG}

WEIGHT TOLERANCE

FABRIC FINISHES // FRAME FINISHES

вк

2^{YR} UPHOLSTERY GUARANTEE

BL

5^{YR}

OMPONENT

ARANTEE



// NOTE: Model shown is CH7000 + AC7008

ROME MESH HB + HEADREST





	Seat Dimensions	Back Dimensions	RRP
CH7001 // ROME MESH HB + HEADREST	D490 W500 H450 - 580	W460 H560	£352.00
AC7008 // 1D ADJUSTABLE ARMS			£58.00
AC7009 // 3D ADJUSTABLE ARMS			£68.00
AC7010 // FIXED ARMS			£47.00

FABRIC FINISHES // FRAME FINISHES

Fabric: 100% Man-made Mechanism: Synchro / torsion

FR: Med



E&EO. All items are subject to VAT, where applicable.

ROME HB + HEADREST





Featuring a synchro mechanism to enable the user to adjust both height and tilt level

5^{YR}

- Only available in Mirage fabric
- // NOTE: Only black frame is stocked with blue & black fabric

Seat	Dimensions	Back Dimensions	RRP
CH7011 // ROME HB + HEADREST D495	5 W500 H430 - 560	W440 H520	£372.00
AC7008 // 1D ADJUSTABLE ARMS			£58.00
AC7009 // 3D ADJUSTABLE ARMS			£68.00
AC7010 // FIXED ARMS			£47.00
FR: Med Fabric: 100% Man-made Mechanism: Synchro / torsion / ratchet	BL BK	HES // FRAME FINISH	ES GR BK

5^{YR}

RANTEE

2^{YR}

UPHOLSTERY GUARANTEE

115^{KG}

WEIGHT TOLERANCE

8^H

HOURS USAGE

2^{YR} UPHOLSTERY GUARANTEE

115^{кс} WEIGHT TOLERANCE

8^H HOURS USAGE



FR: Med Fabric: 100% Man-made

ROME HB





- Featuring a synchro mechanism to enable the user to adjust both height and tilt level
- Only available in Mirage fabric
- // NOTE: Only black frame is stocked with blue & black fabric

	Seat Dimensions	Back Dimensions	RRP
CH7010 // ROME HB	D495 W500 H430 - 560	W440 H520	£352.00
AC7008 // 1D ADJUSTABLE ARMS			£58.00
AC7009 // 3D ADJUSTABLE ARMS			£68.00
AC7010 // FIXED ARMS			£47.00

FABRIC FINISHES // FRAME FINISHES

FR: Med Fabric: 100% Man-made Mechanism: Synchro / torsion / ratchet back



ROME MB





AC7010 // FIXED ARM

FR: Med

// NOTE: Model shown is CH7013 + AC7010

Fabric: 100% Man-made



8^H

HOURS



- Featuring a synchro mechanism to enable the user to adjust both height and tilt level
- Only available in Mirage fabric
- // NOTE: Only black frame is stocked with blue & black fabric

	Seat Dimensions	Back Dimensions	RRP
CH7012 // ROME MB	D495 W500 H430 - 560	W440 H450	£342.00
AC7008 // 1D ADJUSTABLE ARMS			£58.00
AC7009 // 3D ADJUSTABLE ARMS			£68.00
AC7010 // FIXED ARMS			£47.00
	FABRIC FINIS	HES // FRAME FINIS	HES

BL BK // wн

Mechanism: Synchro / torsion / ratchet back



115^{KG} WEIGHT TOLERANCE



GR ВК



- Supplied with a chrome cantilever base
- Only available in Mirage fabric
- // NOTE: Only black frame is stocked with blue & black fabric

	Seat Dimensions	Back Dimensions	RRP
// SITOR	D490 W500 H480	W440 H450	£342.00
/ MS			£47.00

BL BK // WH GR BK

VOGUE HB + HEADREST





5^{YR}

- A black high back executive mesh chair with a built-in headrest
- Supplied with 2D adjustable arms

FR: Low

Fabric: Mesh / 100% Man-made

Mechanism: Synchro 4 Arms: 2D adjustable

• Synchro mechanism to adjust height and tilt

	Seat Dimensions	Back Dimensions	RRP
CH2621 // VOGUE HB + HEADREST	D500 W500 H450 - 540	W465 H725	£374.00

FABRIC FINISH

115^{KG}

WEIGHT TOLERANCE

8^H

HOURS USAGE

вк

2^{YR} FABRIC GUARANTEE

5^{YR}

RANTEE

2^{YR} UPHOLSTERY GUARANTEE

115^{KG} WEIGHT TOLERANCE BH HOURS USAGE

VOGUE HB





- A black high back mesh office chair with a chrome base
- Supplied with 2D adjustable arms
- Synchro mechanism to adjust height and tilt

	Seat Dimensions	Back Dimensions	RRP
CH2622 // VOGUE HB	D500 W500 H480 - 560	W465 H555	£341.00

FR: Low Fabric: Mesh / 100% Man-made Mechanism: Synchro 4 Arms: 2D adjustable

FABRIC FINISH



VOGUE VISITOR











• A black mid back mesh visitor chair with cantilever base

	Seat Dimensions	Back Dimensions	RRP
// 'ISITOR	D500 W500 H435	W465 H555	£276.00

FABRIC FINISH

вк

DENALI HB





5^{YR}

• A contemporary high back mesh chair with swivel base & built-in mesh headrest

2^{YR} UPHOLSTERY GUARANTEE

115^{KG} WEIGHT TOLERANCE

• Supplied with height adjustable arms and in-built adjustable lumbar support

5^{YR}

COMPONENT

ARANTEE

	Seat Dimensions	Back Dimensions	RRP
CH3300BK // DENALI HB + HEADREST	D500 W490 H450 - 525	W475 H650	£188.00

Fabric: Mesh / 100% Man-made Mechanism: Lock tilt / lumbar support / torsion Arms: 1D adjustable arms

FR: Low



115^{KG}

WEIGHT TOLERANCE

8^H

HOURS USAGE

2^{YR}

UPHOLSTERY GUARANTEE

DENALI MB





- A contemporary mid back mesh chair with black swivel base
- Supplied with black fixed arms

	Seat Dimensions	Back Dimensions	RRP
CH3301BK // DENALI MB	D490 W470 H430 - 530	W475 H575	£155.00

FR: Low Fabric: Mesh / 100% Man-made Mechanism: Lock tilt / torsion Arms: Fixed

FABRIC FINISH



E&EO. All items are subject to VAT, where applicable.

DENALI VISITOR



FR: Low Arms: Fixed







 A contemporary mid back mesh chair with a chrome cantilever base • Supplied with black fixed arms

Chrome cantilever base and skid feet

	Seat Dimensions	Back Dimensions	RRP
BK // 'ISITOR	D490 W470 H450	W475 H575	£155.00

Fabric: Mesh / 100% Man-made

FABRIC FINISH



2-13-42 下可任 「日本を行きた

AIR TASK MESH BACK



• Breathable, height adjustable double membrane mesh back

5^{YR}

2^{YR} UPHOLSTERY GUARANTEE

150^{KG} WEIGHT TOLERANCE

TO ORDER

- Mechanical back rake mechanism
- Seat height adjustment
- Moulded base

- Priced in Camira Advantage
- For options, see page 185

	Seat Dimensions	Back Dimensions	RRP	
AIR01B // WITH NO ARMS	D450 W480 H450 - 570	W420 H500 - 560	£186.00	•
AIR02B // WITH FIXED "T" ARMS	D450 W480 H450 - 570	W420 H500 - 560	£231.00	•
AIRO3B // WITH 1D ARMS	D450 W480 H450 - 570	W420 H500 - 560	£247.00	•

FR: Low Fabric: Mesh / 100% Man-made Mechanism: Back rake







AIR TASK RIBBED BACK

- Stylish, height adjustable ribbed upholstered back
- Mechanical back rake mechanism
- Seat height adjustment
- Moulded base
- Priced in Camira Advantage
- For options, see page 185

	Seat Dimensions	Back Dimensions	RRP	
AIR04B // WITH NO ARMS	D450 W480 H450 - 570	W420 H500 - 560	£193.00	•
AIR05B // WITH FIXED "T" ARMS	D450 W480 H450 - 570	W420 H500 - 560	£238.00	•
AIRO6B // WITH 1D ARMS	D450 W480 H450 - 570	W420 H500 - 560	£256.00	•

FR: Low Fabric: Mesh / 100% Man-made Mechanism: Back rake



AIR VISITOR MESH BACK



Mechanism: Back rake



// NOTE: Model shown is AIR04B

184

5 ^{YR}	
COMPONENT	
GUARANTEE	

2^{YR} UPHOLSTERY GUARANTEE



8H HOURS USAGE

• A contemporary mid back mesh chair with a black cantilever base • Supplied with black fixed arms

- Black cantilever base and skid feet
- Priced in Camira Advantage

	Seat Dimensions	Back Dimensions	RRP	
/ DARMS	D450 W480 H460	W420 H520	£150.00	•
"/ "ED "T" ARMS	D450 W480 H460	W420 H520	£194.00	•

Fabric: Mesh / 100% Man-made

FABRIC FINISH

MILAN SWIVEL





5^{YR}

- Swivel chair on a chrome base with black castors
- Available in a wide range of seat colours
- // NOTE: Stocked in PU, unlimited in Mirage fabric

	Seat Dimensions	Back Dimensions	RRP
H 7005 // ILAN SWIVEL	D420 W475 H395 - 525	W430 H400	£382.00

2^{YR}

UPHOLSTERY GUARANTEE

2^{YR} UPHOLSTERY GUARANTEE

115^{кс} WEIGHT TOLERANCE

8

HOURS USAGE

FR: Med Fabric: Leather look / 100% Man-made Mechanism: Lock tilt Arms: Fixed



115^{KG}

WEIGHT TOLERANCE

8⁺

HOURS USAGE

MILAN CONFERENCE





5^{YR}

COMPONENT


- Swivel chair on a chrome base
- Available in a wide range of seat colours
- // NOTE: Stocked in PU, unlimited in Mirage fabric

	Seat Dimensions	Back Dimensions	RRP
CH7008 // MILAN 4 STAR	D420 W470 H470	W435 H400	£402.00

PU FINISH // FABRIC FINISH



E&EO. All items are subject to VAT, where applicable.



MILAN 4-LEG





- Chrome 4 leg frame
- Available in a wide range of seat colours
- // NOTE: Stocked in PU, unlimited in Mirage fabric

	Seat Dimensions	Back Dimensions	RRP
CH7007 // MILAN 4-LEG	D425 W480 H460	W435 H365	£262.00

2^{YR}

UPHOLSTERY



115^{KG}

8

USAGE

HOURS USAGE

MILAN SKID





5^{YF}

- Visitor chair frame with skid frame
- Available in a wide range of seat colours // NOTE: Stocked in PU, unlimited in Mirage fabric

	Seat Dimensions	Back Dimensions	RRP
CH7006 // MILAN SKID BASE	D425 W475 H465	W435 H390	£277.00

PU FINISH // FABRIC FINISH



E&EO. All items are subject to VAT, where applicable.

MILAN BAR STOOL











	Seat Dimensions	Back Dimensions	RRP
// Ar stool	D370 W410 H760	W390 H210	£262.00



TASK SEATING

CONTENTS

- 192 Willow **193** Ash **194** Kind 196 Kind Mesh 198 Maldini 199 Zico 199 Scuba 200 Kempes 200 Fonseca 2
- 201 Marlos

201 Carbon 202 Spark **202** Vida 203 Air Task 203 Start Mesh

E&EO. All items are subject to VAT, where applicab



WILLOW





 $\mathbf{10}^{\text{YR}}$

COMPONENT GUARANTEE

- High back with lumbar support and breathable mesh for comfort all day
- 2D adjustable arms
- Fully ergonomic and stylish design

	Seat Dimensions	Back Dimensions	RRP
0736 // LOW	D510 W505 H470 - 585	W540 H730	£703.00

2^{YR} UPHOLSTERY GUARANTEE

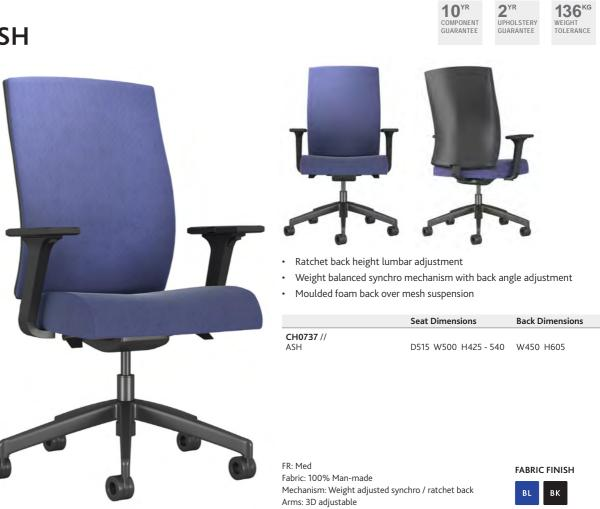
136^{KG} WEIGHT TOLERANCE

FR: Med Fabric: 100% Man-made Mechanism: 2 lever synchro / torsion / seat slide / height adjustable lumbar Arms: 2D adjustable





ASH





	Seat Dimensions	Back Dimensions	RRP
//	D515 W500 H425 - 540	W450 H605	£599.00

2^{YR}

10^{YR}

8^H HOURS USAGE

KIND FULL BACK TASK CHAIR

TASK CHAIR	5 ^{YR} COMPONENT GUARANTEE	2 ^{YR} UPHOLSTERY GUARANTEE	150 ^{KG} WEIGHT TOLERANCE	8-10 ^H HOURS USAGE	MADE TO ORDER 20 DAYS	KIND HB TASK CHAIF	ł
• Fixed aluminium a	rms						



// NOTE: Shown with optional Chrome Base

Upholstered seat & back

- Height adjustable back
- Chrome gas lift
- Polished base with 60mm hard castors
- Priced in Camira Advantage
- // NOTE: See page 196 for options

	Seat Dimensions	Back Dimensions	RRP
KDT32C // FIXED ALUMINIUM ARMS	D440 W460 H460-580	W450 H600-760	£544.00 •

2^{YR} UPHOLSTERY GUARANTEE

150кс WEIGHT TOLERANCE

FR: Low Fabric: 100% Man-made Mechanism: Synchronised mechanism with seat slide Arms: Fixed

5^{YR}

COMPONENT GUARANTEE




8-10^H

HOURS USAGE



FR: Low Fabric: 100% Man-made Mechanism: Body weight responsive

KIND MB TASK CHAIR



KIND FULL BACK WITH HEADREST

- Headrest is standard and not adjustable
- Upholstered seat & back
- Height adjustable back
- Polished base with 60mm hard castors
- Chrome gas lift
- Priced in Camira Advantage
- // NOTE: See page 196 for options

	Seat Dimensions	Back Dimensions	RRP
KDT42C // FIXED ALUMINIUM ARMS	D440 W460 H460-580	W450 H770-830	£634.00

Fabric: 100% Man-made Mechanism: Synchronised mechanism with seat slide



• Refer to trade price list. E&EO. All items are subject to VAT, where applicable.



194

5 ^{YR}	
COMPONENT	
GUARANTEE	

2^{YR} UPHOLSTERY GUARANTEE







Upholstered seat & back

- Height adjustable back
- 60mm hard castors
- Body weight responsive mechanism
- Black nylon base
- Priced in Camira Advantage
- // NOTE: See page 196 for options

	Seat Dimensions	Back Dimensions	RRP	
KDT21B // WITH NO ARMS	D440 W460 H440-560	W450 H620-680	£296.00	•
KDT23B // WITH 2D ARMS	D440 W460 H440-560	W450 H620-680	£368.00	•

FABRIC FINISH

5^{YR} COMPONENT GUARANTEE 2^{YR} UPHOLSTERY GUARANTEE

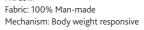
150^{KG} WEIGHT TOLERANCE 8-10^H HOURS USAGE

Upholstered seat & back

- Height adjustable back
- 60mm hard castors
- Body weight responsive mechanism
- Black nylon base
- Priced in Camira Advantage
- // NOTE: See page 196 for options

	Seat Dimensions	Back Dimensions	RRP	
KDT11B // WITH NO ARMS	D440 W460 H440-560	W450 H520-580	£288.00	•
KDT13B // WITH 2D ARMS	D440 W460 H440-560	W450 H520-580	£362.00	•

FABRIC FINISH



FR: Low

KIND MESH HIGH BACK CHAIR





- Dual mesh back with upholstered seat
- Mesh priced is Gabriel Omega, from which 9 colours are available
- Black nylon base with 60mm hard castors as standard

Priced in Camira Advantage

	Seat Dimensions	Back Dimensions	RRP	
KDT01B // NO ARMS	D440 W450 H440-560	W450 H620	£316.00	•
KDT02B // WITH FIXED ARMS	D440 W450 H440-560	W450 H620	£367.00	•
KDT03B // WITH 2D ARMS	D440 W450 H440-560	W450 H620	£389.00	•

5 YR
COMPONENT
GUARANTEE2 YR
UPHOLSTERY
GUARANTEE150 KG
WEIGHT
TOLERANCE8-10 H
HOURS
USAGE

0 RDER

FR: Low Fabric: Mesh / 100% Man-made Mechanism: Body weight responsive mechanism with adjustable lumbar support



// NOTE: Model shown is KDT03B with Chrome Base (C)

KIND CHAIR OPTIONS

Options	RRP	
KDSY // SYNCHRO MECHANISM	£45.00	•
KDSYT // SYNCHRO WITH SEAT TILT	£55.00	•
KDSS // SEAT SLIDE	£30.00	•
KDC // CHROME BASE	£101.00	•
KDCG // CHROME GAS LIFT	£8.00	•
KDHR // ADJUSTABLE HEAD REST (KDT21B & KDT23B & MESH ONLY)	£75.00	•
KDIL // INFLATABLE LUMBAR - NOT AVAILABLE FOR MESH	£38.00	•



MALDINI





5^{YR}

- Supplied with white height adjustable arms
- Aluminium base
- Height adjustable headrest
- Seat slide and adjustable lumbar support

	Seat Dimensions	Back Dimensions	RRP
CH0782WH // MALDINI BLACK	D500 W520 H460 - 555	W480 H560	£311.00
CH0782WHBL // MALDINI BLUE	D500 W520 H460 - 555	W480 H560	£311.00

FR: Low Fabric: Mesh / 100% Man-made Mechanism: Asynchro / seat slide / torsion Arms: 1D adjustable



115^{KG} 8^H WEIGHT TOLERANCE USAGE



E&EO. All items are subject to VAT, where applicable.

ZICO



FR: Low Fabric: Mesh Mechanism: Arms: Fixed

SCUBA





- Supplied Contem
- Black se

CH0792GI SCUBA

FR: Low Arms: Fixed









• Supplied with fixed arms to match the frame

• Discreet PCB mechanism with small levers, for a stylish and functional look Aluminium base

	Seat Dimensions	Back Dimensions	RRP
//	D470 W470 H460 - 550	W440 H495	£238.00
sh n: PCB d		MESH FINISH // FRA ВК // WH	ME FINISHE
		AR 115KG WEIGHT TOLERANCE	8H HOURS USAGE
Ļ			
		•	
ed with fixed arms to mporary mesh chair seat and grey mesh l	with chrome base		

	Seat Dimensions	Back Dimensions	RRP
GR //	D500 W510 H420 - 520	W465 H570	£311.00

Fabric: Mesh / 100% Man-made Mechanism: Lock-tilt / torsion

FABRIC FINISH // FRAME FINISH



KEMPES





• A modern, stylish black mesh-backed office chair with a built-in headrest

5^{YR}

- Supplied with height adjustable arms
- Padded foam seat with textured covering

	Seat Dimensions	Back Dimensions	RRP
CH0780 // KEMPES	D500 W490 H410 - 510	W400 H490	£270.00

FABRIC FINISH

115^{KG}

WEIGHT TOLERANCE

8^H

HOURS USAGE

вк

2^{YR}

UPHOLSTERY GUARANTEE

2^{YR} UPHOLSTERY GUARANTEE

115^{KG} WEIGHT TOLERANCE





FR: Low

Fabric: Mesh / 100% Man-made

Mechanism: Lock tilt / torsion

Arms: 1D adjustable

FR: Medium

Arms: Fixed

Fabric: Mesh / Leather look

Mechanism: Lock tilt / torsion

• A high back executive chair with a plush padded headrest and sides to hug the body

2^{YR}

COMPONENT

JARANTEE

- Ample padding in seat to provide all-day comfort
- Supplied with black fixed arms and chrome base

	Seat Dimensions	Back Dimensions	RRP
CH2404 //			
FONSECA 2	D500 W490 H470 - 565	W490 H740	£211.00

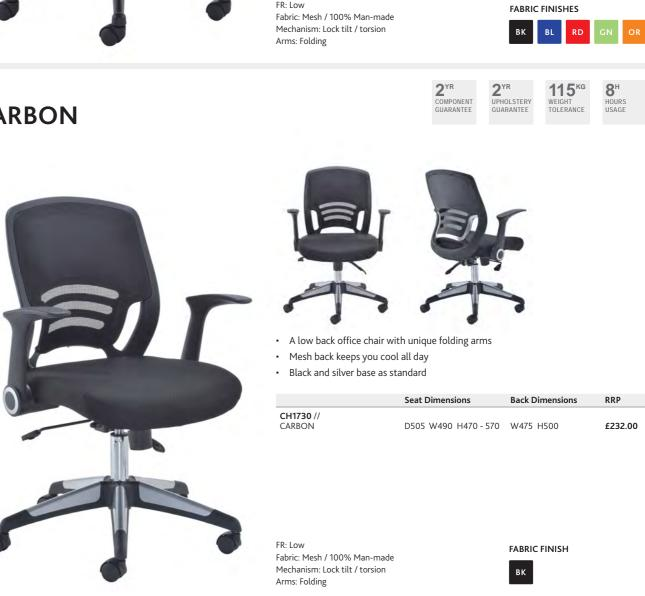
FABRIC FINISH

вк

MARLOS



CARBON













• Folding flip-up arms • Modern, stylish mesh-backed office chair • Available in five colours

	Seat Dimensions	Back Dimensions	RRP
1/	D500 W520 H450 - 545	W490 H580	£184.00

SPARK

VIDA





5^{YR}

- Sliding seat as standard
- Modern design with a synchronous mechanism, a mesh back and 1D adjustable arms

2^{YR} UPHOLSTERY GUARANTEE

115^{KG} WEIGHT TOLERANCE

	Seat Dimensions	Back Dimensions	RRP
CH0781 // SPARK	D470 W480 H430 - 550	W450 H540	£277.00

Unlimited Fabric Available

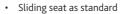
Please call for pricing

FR: Low Fabric: Mesh / 100% Man-made Mechanism: Synchronous Arms: 1D adjustable



5 ^{YR}	2 ^{YR}	150 KG	8H	MADE
COMPONENT	UPHOLSTERY	WEIGHT	HOURS	TO
GUARANTEF	GUARANTEF	TOLERANCE	USAGE	ORDER
CONTRACTER	oon an an a	TOLEIGHTOL	CONTOL	20 DAYS





• Modern design with a synchronous mechanism, a mesh back and adjustable arms

• Priced in Camira Advantage

	Seat Dimensions	Back Dimensions	RRP	
VID // VIDA MESH	D475 W480 H480 - 600	W425 H495	£352.00	•

FR: Low Fabric: Mesh / 100% Man-made Mechanism: Synchronous Arms: Adjustable



AIR TASK MESH BACK



FR: Low Mechanism: PCB

START MESH



E&EO. All items are subject to VAT, where applicable.

5 ^{YR}	
COMPONENT GUARANTEE	

2^{YR} UPHOLSTERY GUARANTEE



8H HOURS USAGE

TO ORDER

 Breathable, height adjustable double membrane mesh back PCB mechanism

Seat height adjustment

• Priced in Camira Advantage

// NOTE: See page 185 for accessory options

	Seat Dimensions	Back Dimensions	RRP	
AIR01B // WITH NO ARMS	D450 W490 H450 - 570	W420 H500 - 560	£186.00	•
AIR02B // WITH FIXED "T" ARMS	D450 W490 H450 - 570	W420 H500 - 560	£231.00	•
AIR03B // WITH 1D ARMS	D450 W490 H450 - 570	W420 H500 - 560	£247.00	•

FABRIC FINISH

Fabric: Mesh / 100% Man-made



2^{YR} UPHOLSTERY GUARANTEE

115^{KG} WEIGHT TOLERANCE





• A mesh-backed office chair with a chrome base, ideal for home offices • Supplied with height adjustable arms

• Padded foam seat with textured covering

	Seat Dimensions	Back Dimensions	RRP
/ SH	D490 W490 H455 - 545	W460 H580	£139.00

FABRIC FINISH



24HR & HEAVY DUTY

//13

For the hard workers, long shift doers and those needing a little more support. These chairs are designed to be robust and provide you with all the strength and flexibility you need; the ability is up to you.

CONTENTS

206 Strata 207 Fonz 208 Alto 209 Chachi 210 Cheetah 211 Panther 212 Vista 213 Marathon 214 Call Centre 215 Caraca

216 Maxi Ergo 217 Calypso Ergo



// 24HR & HEAVY DUTY SEATING

STRATA



FONZ



ensions Back Dim	nensions RR
	ensions Back Dim

D460 W490 H495 - 575 W495 H660

FR: Low Fabric: Mesh / 100% Man-made Mechanism: Synchro / torsion Arms: 2D adjustable

FONZ



£440.00

FR: Low Fabric: Mesh / 100% Man-made Mechanism: Synchro 5 / seat slide Arms: 1D adjustable

FABRIC FINISH

2^{YR} UPHOLSTERY GUARANTEE

10^{YR}

152^{KG} WEIGHT TOLERANCE 24^H HOURS USAGE

206

FREQ. All items are subject to VAT uppers applicable



Integral headrest allows support

for neck and shoulders

2^{YR} UPHOLSTERY GUARANTEE **152**KG WEIGHT TOLERANCE 24^H HOURS USAGE

PHYSIO APPROVED

ERGONOMIC FEATURES TESTED AND APPROVED FOR OFFICE USE BY A QUALIFIED PHYSIOTHERAPIST



SUITABLE FOR CONTINUOUS USE IN DEMANDING WORKING ENVIRONMENTS

2 dimensional arms included as standard

Sturdy synchro mechanism with integrated torsion control allowing the user to adjust the chair according to their weight



// 24HR & HEAVY DUTY SEATING

ALTO



5^{YR} COMPONENT GUARANTEE

2^{YR} FABRIC GUARANTEE

FR: Medium Fabric: Mesh Mechanism: Synchro / torsion / seat slide Arms: 1D adjustable

вк

FR: Medium

Fabric: Mesh

Mechanism: Lock-tilt / torsion

Arms: 3D Adjustable

FABRIC FINISH

вк

5^{YR} PONENT RANTEE **2**^{YR} FABRIC GUARANTEE

115^{KG} WEIGHT TOLERANCE **8**^H HOURS

PHYSIO APPROVED

ERGONOMIC FEATURES TESTED AND APPROVED FOR OFFICE USE BY A QUALIFIED PHYSIOTHERAPIST

Black with chrome

comfortable yet stylish

adjustable arms,

Adjustable headrest ensuring user comfort and support Full breathable mesh, offering permanent contact across the . entire back 6 Lock-tilt mechanism with adjustable torsion control

CHEETAH



2^{YR} UPHOLSTERY GUARANTEE

24^H HOURS USAGE

PANTHER

152^{KG}

WEIGHT TOLERANCE

5^{YR}

ARANTEE

CH1110 CH1111 FR: Low FR: Med Fabric: Leather faced Mechanism: Asynchro / torsion / ratchet back / seat slide seat slide Arms: 2D adjustable

Fabric: Wool mix Mechanism: Asynchro / LEATHER FINISH // FABRIC FINISHES torsion / ratchet back / МА RU ВК Arms: 2D adjustable

ΒК

CH1101

FR: Low

Fabric: Leather faced

torsion / ratchet

Mechanism: Asynchro /

Arms: 2D adjustable

CH1108

FR: Med

Fabric: Wool mix

torsion / ratchet

Mechanism: Asynchro /

Arms: 2D adjustable

ΒK

MA ВК **5**^{YR} , MPONENT JARANTEE 2^{YR} UPHOLSTERY GUARANTEE

152^{KG} WEIGHT TOLERANCE

24^H HOURS USAGE

PHYSIO **APPROVED**

ERGONOMIC FEATURES TESTED AND APPROVED FOR OFFICE USE BY A QUALIFIED PHYSIOTHERAPIST



SUITABLE FOR CONTINUOUS USE IN DEMANDING WORKING ENVIRONMENTS

2D adjustable arms included as standard, ensures good posture and support throughout the duration of use

> Thick, moulded seat, designed for lengthy use, comfort that goes the full distance

> > 211

Sturdy gas lift, built for 24 hour use, supporting up to 24 stone in weight



High ratchet back with a thick foam, boosting comfort levels throughout the day

// 24HR & HEAVY DUTY SEATING



	Seat Dimensions	Back Dimensions	ккр
CH0903PU // VISTA HB BLACK PU	D510 W510 H485 - 585	W490 H580	£466.00
CH0903 // VISTA HB FABRIC	D510 W510 H485 - 585	W490 H580	£395.00

Unlimited Fabric Available

Please call for pricing

FR: Med Fabric: 100% Man-made Mechanism: Asynchro / torsion / seat slide / lumbar / ratchet back Arms: 2D adjustable





	0040 00000 114/0 000	11040
CH1106 // FABRIC MARATHON	D540 W530 H470 - 560	W490 H640

CH1105 CH1106 FR: Med FR: Low Fabric: Leather faced Fabric: Wool mix Mechanism: Asynchro / Mechanism: Asynchro / torsion / ratchet back torsion / ratchet back Arms: 2D adjustable Arms: 2D adjustable



212



2^{YR} UPHOLSTERY GUARANTEE

152^{KG} WEIGHT TOLERANCE

24^H HOURS USAGE

PHYSIO **APPROVED**

ERGONOMIC FEATURES TESTED AND APPROVED FOR OFFICE USE BY A QUALIFIED PHYSIOTHERAPIST



SUITABLE FOR CONTINUOUS USE IN DEMANDING WORKING ENVIRONMENTS

Robust 2D adjustable arms as standard, offering the ultimate in flexibility

> Plush seat pad, for long term comfort

Heavy duty mechanism allows flexibility to suit each situation



£407.00

// 24HR & HEAVY DUTY SEATING



// 24HR & HEAVY DUTY SEATING

MAXI ERGO



	Seat Dimensions	Back Dimensions	RRP
CH0808 + AC1040 // MAXI ERGO + 1D ARMS	D500 W520 H490 - 620	W500 H600	£352.00
CH0808 + AC1082 // MAXI ERGO + FOLDING ARMS	D500 W520 H490 - 620	W500 H600	£373.00

Unlimited Fabric Available

Please call for pricing

FR: Med Fabric: 100% Man-made Mechanism: Asynchro / torsion / seat slide / lumbar pump / ratchet back





2^{YR} UPHOLSTERY GUARANTEE

115^{KG}

WEIGHT TOLERANCE

8^H

HOURS USAGE

5^{YR}

CALYPSO ERGO



	Seat Dimensions	Back Dimensions	RRP
CH2810 + AC1040 // CALYPSO ERGO + 1D ARMS	D470 W470 H470 - 600	W450 H500	£243.00
CH2810 + AC1082 //			

Unlimited Fabric Available

Please call for pricing

FR: Med Fabric: 100% Man-made Mechanism: PCB / lumbar pump





2^{YR} UPHOLSTERY GUARANTEE





PHYSIO **APPROVED**

ERGONOMIC FEATURES TESTED AND APPROVED FOR OFFICE USE BY A QUALIFIED PHYSIOTHERAPIST

// NOTE: This chair is only physio approved when used with the 1D arm

EXECUTIVE SEATING

innovation

innovation

€=%=\$

WORK

1

ation 75%

//14

Need something a little fancier? You'll find it here with designs to add a touch of high end to your office without compromising on comfort or style.

CONTENTS

 221
 Pallas

 221
 Zeus

 222
 Cronos

 223
 Montana

 223
 Whist

 224
 Milan

 225
 Flex

 226
 Sosa

 227
 Puma

 227
 Baresi

 228
 Keno

 229
 Ares

 229
 Casino II

 230
 Canasta II

 231
 Jack II



1/2

PALLAS



FR: Low Fabric: Bonde Mechanism: Arms: Fixed

ZEUS

E&EO. All items are subject to VAT, where ap



CH3200 // ZEUS

FR: Med Fabric: Leather look Mechanism: Asynchro Arms: Fixed









 Contemporary executive style chair in bonded leather Lock-tilt mechanism with torsion control which is lockable in the upright position

	Seat Dimensions	Back Dimensions	RRP
CH3201 // PALLAS	D520 W490 H440-520	W490 H910	£398.00
FR: Low Fabric: Bonded leather Mechanism: Lock tilt Arms: Fixed		FINISH BK	
		rr olstery rrantee tolerance	8H HOURS USAGE

Contemporary executive chair

 Asynchro mechanism with torsion control which is lockable in the upright position Large seat dimensions

	Seat Dimensions	Back Dimensions	RRP
//	D580 W570 H515 - 590	W620 H870	£450.00

FINISH вк

CRONOS





5^{YR}

COMPONENT GUARANTEE

· Generously upholstered leather executive chair with silver detailing Sturdy fixed arms with comfy padding

	Seat Dimensions	Back Dimensions	RRP
13208 // ONOS	D530 W560 H485 - 560	W530 H780	£330.00

2^{YR} UPHOLSTERY GUARANTEE

115^{KG} WEIGHT TOLERANCE

FR: Med Fabric: Leather faced Mechanism: Lock-tilt / torsion Arms: Fixed



2^{YR} $\mathbf{5}^{\text{YR}}$ UPHOLSTERY GUARANTEE COMPONENT GUARANTEE



MONTANA





- Premium grade, leather faced, executive office chair
- Generously cushioned seat & back with a pronounced headrest & padded armrests
- Knee-tilt mechanism can be fixed in 5 different positions

	Seat Dimensions	Back Dimensions	RRP
CH0240 // Montana	D550 W540 H475 - 555	W520 H820	£450.00

WHIST







FR: Low Fabric: Leather faced Mechanism: Knee-tilt 5 / torsion Arms: Fixed

FINISH вк

E&EO. All items are subject to VAT, where applicable.



2^{YR} UPHOLSTERY GUARANTEE



8H HOURS USAGE



Modern executive office chair

• Generously cushioned seat and back with distinctive stitching detail • Lock tilt mechanism which is lockable in the upright position

	Seat Dimensions	Back Dimensions	RRP
// WHIST	D550 W570 H450 - 550	W530 H730	£429.00
// /HIST	D550 W570 H450 - 550	W530 H730	£298.00

CH3206

FR: Med Fabric: 100% Man-made Mechanism: Lock tilt / torsion Arms: Fixed



MILAN SWIVEL





5^{YR}

2^{YR} UPHOLSTERY GUARANTEE

115

WEIGHT TOLERANCE

 Swivel chair on a chrome base with black castors • Available in a wide range of colours // NOTE: Stocked in black PU, made to order in unlimited Mirage fabric

Seat Dimensions **Back Dimensions**

CH7005 // MILAN SWIVEL D420 W475 H395 - 525 W430 H395

£382.00

RRP

8H HOURS USAGE

FR: Med Fabric: Leather look / 100% Man-made Mechanism: Lock tilt Arms: Fixed





E&EO. All items are subject to VAT, where applicable.

FLEX MID BACK



Arms: Fixed

FLEX HIGH BACK





FR: Low Fabric: Mesh Mechanism: Fixed Arms: Fixed



8H HOURS USAGE

• Swivel chair on a polished aluminium base with black castors • Breathable mesh back and polished fixed arms

	Seat Dimensions	Back Dimensions	RRP
'/ BACK	D450 W490 H470-5	40 W470 H465	£463.00
ih 1: Fixed 1		FINISH BK	
	5 ^{YR} COMPONENT GUARANTEE	2 ^{YR} UPHOLSTERY GUARANTEE 115 ^{KG} WEIGHT TOLERANCE	8H HOURS USAGE
	a polished aluminium	base with black castors	

Breathable mesh back and polished fixed arms

	Seat Dimensions	Back Dimensions	RRP
К // Н ВАСК	D450 W490 H470 - 540	W470 H630	£483.00



SOSA





5^{YR}

2^{YR}

UPHOLSTERY

115^{кс} WEIGHT TOLERANCE

8^H HOURS USAGE

- Soft-touch PU seat with chrome frame for style as well as comfort
- Lock tilt mechanism which is lockable in the upright position Tension control knob which can be adjusted to match the user's body weight

	Seat Dimensions	Back Dimensions	RRP
249 //	D490 W530 H485 - 575	W465 H420	£191.00

Fabric: Leather look Mechanism: Lock-tilt / torsion Arms: Fixed





PUMA



Fabric: Leath Mechanism: Arms: 1D adj

BARESI





+ Generously padded seat and back with a chrome base & height-adjustable arms Curved back to promote good posture and hug the user Asynchro mechanism enables complete customisation

8^H HOURS USAGE

	Seat Dimensions	Back Dimensions	RRP
1	D470 W505 H490-610	W470 H525	£286.00
ther look 1: Asynchro djustable		FINISH BK	
		VR 115 KG OLSTERY IRANTEE WEIGHT TOLERANCE	8H HOURS USAGE
	hrome frame for style as		

Lock tilt mechanism which is lockable in the upright position

• Tension control knob which can be adjusted to match the user's body weight

	Seat Dimensions	Back Dimensions	RRP
1	D450 W460 H450 - 540	W440 H560	286.00



KENO LEATHER





5^{YR}

- · Generously upholstered executive style chair in a soft touch, leather
- Black nylon base with twin wheel hooded castors
- Lock tilt mechanism with torsion control which is lockable in the upright position

	Seat Dimensions	Back Dimensions	RRP
H0237 //			
ENO LEATHER	D540 W550 H485 - 580	W550 H770	£254.00

2^{YR} UPHOLSTERY GUARANTEE

115^{KG} WEIGHT TOLERANCE

FR: Med Fabric: Leather Mechanism: Lock tilt / torsion Arms: Fixed



115^{KG}

WEIGHT TOLERANCE

8^H

HOURS USAGE

2^{YR}

UPHOLSTERY GUARANTEE

5^{YR}

COMPONENT

RANTEE

KENO FABRIC





- Generously upholstered executive style chair in tough wearing fabric
- Black nylon base with twin wheel hooded castors
- Lock tilt mechanism which is lockable in the upright position

	Seat Dimensions	Back Dimensions	RRP
CH0137 // KENO FABRIC	D540 W550 H485 - 580	W550 H770	£211.00

FR: Med Fabric: 100% Man-made Mechanism: Lock tilt / torsion Arms: Fixed



E&EO. All items are subject to VAT, where applicable.

ARES



FR: Med Fabric: Leath Mechanism: Arms: Fixed

CASINO II











 High back leather faced back for added comfort • Chrome base and arm for modern, stylish appearance • Detailed stitch line on seat/back

	Seat Dimensions	Back Dim	nensions	RRP
1	D530 W530 H495 -	550 W530 H	770	£242.00
:her look 1: Knee-tilt 4 / torsion 1		FINISH		
	5 ^{YR} COMPONENT GUARANTEE	2 ^{YR} UPHOLSTERY GUARANTEE	115^{KG} WEIGHT TOLERANCE	8 H HOURS USAGE

• Chrome base for stylish appearance • Lock-tilt allows locking in upright position • High back for added comfort and posture

	Seat Dimensions	Back Dimensions	RRP
/	D520 W530 H510 - 610	W520 H750	£201.00



CANASTA II



CANASTA II FABRIC



2^{YR} COMPONENT GUARANTEE

2^{YR} UPHOLSTERY GUARANTEE

115^{KG} WEIGHT TOLERANCE

- High back leather look executive chair with a swivel base and fixed arms
- Stylish stitching detail
- Tension control knob which can be adjusted to match the user's body weight

	Seat Dimensions	Back Dimensions	RRP
CH0768 //			
CANASTA II LEATHER	D510 W520 H475 - 570	W520 H710	£167.00

FR: Med Fabric: Leather look Mechanism: Lock tilt / torsion Arms: Fixed







- High back fabric executive chair with a swivel base and fixed arms
- Stylish stitching detail
- Tension control knob which can be adjusted to match the user's body weight

	Seat Dimensions	Back Dimensions	RRP
CH0769 //			
CANASTA II FABRIC	D510 W520 H475 - 570	W520 H710	£167.00





FR: Med

Arms: Fixed



E&EO. All items are subject to VAT, where applicable.

JACK II



FR: Med Fabric: Leath Mechanism: Arms: Fixed

JACK II FABRIC





CH1765 // JACK II FABI

FR: Med Mechanism: Lock tilt Arms: Fixed



8^H HOURS USAGE

 Professional looking PU executive chair with fixed arms • Black nylon swivel base with twin wheel hooded castors Lock tilt mechanism which is lockable in the upright position

	Seat Dimensions	Back Dimensions	RRP
/	D490 W480 H425 -	540 W480 H620	£144.00
her look		FINISH	
n: Lock tilt 1		вк	
-			
) YR	2 YR 115 K	^{в 8н}
	COMPONENT	UPHOLSTERY GUARANTEE TOLERANC	HOURS
	GUARANTEL	GUARAINTEE TOLERANG	L USAGE
6		~	
sional looking fabric	executive chair with	fixed arms	
	th twin wheel hoode		
lt mechanism which	is lockable in the up	right position	
	Seat Dimensions	Back Dimensions	RRP
/			

1			
BRIC	D490 W480 H425 - 540	W480 H620	£144.00



MEETING & CONFERENCE

// 15

Don't want to stray too far away from the classic meeting chair, but in need of something a bit 'more'? You'll find it here. With a range of meeting and conference chairs that take the mundane out of meetings. From a chrome cantilever frame, leather look finish, or even upholstered in your own choice of fabric- your conference room needn't conform ever again!

CONTENTS

234	Ares
234	Canasta II
235	Pavia
235	Lazio
236	Кеу
240	Milan
242	Florence
246	Kind
248	Pimlico
250	Arena

252 Pavillion
253 Renoir
254 Jupiter
256 Rome Skid
257 Twilight
258 Economy Poly
258 Summit Sienna
258 Summit Meeting
259 Summit Banquet
259 Cube Visitor

260 Club

E&EO. All items are subject to VAT, where applicable

232



ARES CANTILEVER





2^{YR} COMPONENT GUARANTEE

2^{YR} UPHOLSTERY GUARANTEE

115^{кд} WEIGHT TOLERANCE

8H HOURS USAGE

- Leather look arm pad on chrome arm for modern, stylish appearance
- Visitor frame to suit any office space
- Detailed stitch line on seat/base

	Seat Dimensions	Back Dimensions	RRP
10271 // GH BACK VISITOR	D520 W510 H465	W530 H660	£201.00
limited Fabric Available			
ease call for pricing			

FR: Medium Fabric: Leather look Arms: Fixed





2^{YR} UPHOLSTERY GUARANTEE **2**^{YR} 115^{KG} **8**^H COMPONENT GUARANTEE HOURS USAGE WEIGHT TOLERANCE

CANASTA II





- Great value fabric or leather look visitor's chair with fixed arms
- Sturdy black powder-coated cantilever base
- Stylish stitching detail

	Seat Dimensions	Back Dimensions	RRP
CH0766 // CANASTA II LEATHER	D510 W510 H455	W510 H590	£177.00
CH0767 // CANASTA II FABRIC	D510 W510 H455	W510 H590	£177.00

FR: Med Fabric: 100% Man-made / Leather look Arms: Fixed



E&EO. All items are subject to VAT, where applicable.

PAVIA



Arms: Fixed

LAZIO



FR: Med Fabric: Leather look Storage: Stack 4









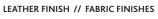
 Professional looking visitor chairs to suit any office space • Stylish chrome cantilever base with skid feet

	Seat Dimensions	Back Dimensions	RRP
// ATHER	D460 W480 H455	W485 H470	£193.00
// BRIC	D460 W480 H455	W485 H470	£193.00

2^{YR}

UPHOLSTERY GUARANTEE

Fabric: 100% Man-made / Leather look







115^{KG}

WEIGHT TOLERANCE







5^{YR}

COMPONENT GUARANTEE

 Generously cushioned meeting room chair • Upholstered in soft touch, leather look, material • Stackable up to 4 high for easy storage

	Seat Dimensions	Back Dimensions	RRP
CH0234 // LAZIO	D480 W460 H490	W450 H360	£134.00

FINISH

ВК

KEY LOW BACK CANTILEVER



// NOTE: Model Shown is KEY20C with Chrome Base. Product in Black Leather, price on application

KEY LOW BACK STACKING CANTILEVER

•	Upholstered	floating	low	back
---	-------------	----------	-----	------

An ideal solution for conference, meeting and training environments

5^{YR} COMPONENT GUARANTEE

2^{YR} UPHOLSTERY GUARANTEE

115^{KG} WEIGHT TOLERANCE

MADE TO ORDER

Priced in Camira Advantage

	Seat Dimensions	Back Dimensions	RRP
KEY20B // LOW BACK BLACK FRAME	D450 W510 H450	W490 H430	£207.00
KEY20P // LOW BACK SILVER FRAME	D450 W510 H450	W490 H430	£207.00
KEY20C // LOW BACK CHROME FRAME	D450 W510 H450	W490 H430	POA

FR: Low Fabric: 100% Man-made Arms: Fixed

• Upholstered floating low back

• Priced in Camira Advantage

• Stackable up to 4 high for easy storage



FABRIC FINISH



An ideal solution for conference, meeting and training environments

FR: Low Fabric: 100% Man-made Stacks: 4 Arms: Fixed



KEY FULL BACK CANTILEVER



FR: Low Stacks: 4 Arms: Fixed

5[°] COMPONENT GUARANTEE





8^H HOURS USAGE

RDER

• Available in 3 frame colours

Upholstered high back

An ideal solution for conference, meeting and training environments

Priced in Camira Advantage

	Seat Dimensions	Back Dimensions	RRP	
// CK BLACK FRAME	D450 W510 H450	W490 H430	£241.00	•
// CK SILVER FRAME	D450 W510 H450	W490 H430	£241.00	•
// CK CHROME FRAME	D450 W510 H450	W490 H430	ΡΟΑ	•

Fabric: 100% Man-made





KEY LOW BACK 4 LEG ARMCHAIR 5°R COMPONENT GUARANTEE 2°R UPHOLSTERY GUARANTEE 115 KG WEIGHT TOLERANCE 8H HOURS USAGE



• Upholstered floating low back

- · An ideal solution for conference, meeting and training environments
- Priced in Camira Advantage

	Seat Dimensions	Back Dimensions	RRP	
KEY21B // ARMCHAIR BLACK FRAME	D450 W510 H450	W490 H430	£213.00	•
KEY21P // ARMCHAIR SILVER FRAME	D450 W510 H450	W490 H430	£213.00	•
KEY21C // ARMCHAIR CHROME FRAME	D450 W510 H450	W490 H430	POA	•

FR: Low Fabric: 100% Man-made Arms: Fixed

5^{YR}

GUARANTEE



UPHOLSTERY GUARANTEE



FABRIC FINISH

HOURS USAGE

ORDER

TO ORDER

2^{YR} 115^{KG} **8**^H

WEIGHT TOLERANCE



// NOTE: Model Shown is KEY31C with Chrome Base (C) Option

KEY FULL BACK 4 LEG ARMCHAIR

- Upholstered low back
- · An ideal solution for conference, meeting and training environments
- Priced in Camira Advantage

	Seat Dimensions	Back Dimensions	RRP	
KEY31B // ARMCHAIR BLACK FRAME	D450 W510 H450	W490 H430	£226.00	•
KEY31P // ARMCHAIR SILVER FRAME	D450 W510 H450	W490 H430	£226.00	•
KEY31C // ARMCHAIR CHROME FRAME	D450 W510 H450	W490 H430	POA	•

FR: Low Fabric: 100% Man-made Arms: Fixed



KEY LOW BACK SWIVEL CHAIR



Arms: Fixed

KEY FULL BACK SWIVEL CHAIR



Fabric: 100% Man-made Arms: Fixed

// NOTE: Model shown is KEY33C







8^H HOURS USAGE

• Upholstered floating low back

- Polished 4 star aluminium base with black nylon glides
- An ideal solution for conference, meeting and training environments
- Priced in Camira Advantage

	Seat Dimensions	Back Dimensions	RRP	
// K SWIVEL CHAIR	D450 W510 H460	W490 H430	£366.00	•
+ 5S // 'H CASTORS & GAS LIFT	D450 W510 H460	W490 H430	ΡΟΑ	•
+ AT // TURN SEAT, GAS LIFT & GLIDE	D450 W510 H460	W490 H430	ΡΟΑ	•

FABRIC FINISH



• Upholstered full back

- Polished 4 star aluminium base with black nylon glides
- An ideal solution for conference, meeting and training environments
- Priced in Camira Advantage

	Seat Dimensions	Back Dimensions	RRP	
// K SWIVEL CHAIR	D450 W510 H460	W490 H430	£432.00	•
+ 5S // TH CASTORS & GAS LIFT	D450 W510 H460	W490 H430	ΡΟΑ	•
+ AT // TURN SEAT, GAS LIFT & GLIDE	D450 W510 H460	W490 H430	ΡΟΑ	•

MILAN CONFERENCE





5^{YF}

115

WEIGHT TOLERANCE

HOURS USAGE

Swivel chair on a chrome base

- Available in a wide range of seat colours
- // NOTE: Stocked in PU, unlimited in Mirage fabric

	Seat Dimensions	Back Dimensions	RRP
CH7008 // MILAN 4 STAR	D420 W470 H470	W435 H400	£402.00
Unlimited Fabric Available			
Please call for pricing			

PU FIN	ISH //	FABRIC FINISH
вк	//	

115^{кс}

WEIGHT TOLERANCE

8⁺

HOURS USAGE

 2^{YR}

UPHOLSTERY GUARANTEE







5^{YR}

- Chrome 4 leg frame
- Available in a wide range of seat colours // NOTE: Stocked in PU, unlimited in Mirage fabric

	Seat Dimensions	Back Dimensions	RRP
CH7007 // MILAN 4-LEG	D425 W480 H460	W435 H365	£262.00
Unlimited Fabric Available			

Please call for pricing

PU FINISH // FABRIC FINISH

MILAN SKID



MILAN BAR STOOL



FR: Med Fabric: Leather look / 100% Man-made



E&EO. All items are subject to VAT, where applicable.





PU FINISH // FABRIC FINISH





- // NOTE: Stocked in PU, unlimited in Mirage fabric

	Seat Dimensions	Back Dimensions	RRP
// KID BASE	D425 W475 H465	W435 H385	£277.00
d Fabric Available			

her look / 100% Man-made		ВК	📘	
	5 ^{YR} COMPONENT	2 ^{YR} UPHOLSTERY	115^{кд} WEIGHT	8 ^H HOURS
_	GUARANTEE	GUARANTEE	TOLERANCE	USAGE
		-		
	\geq			
ar stool with skid feet				

- High bar stool with skid feet
- Available in a wide range of seat colours
- // NOTE: Stocked in PU, unlimited in Mirage fabric

	Seat Dimensions	Back Dimensions	RRP
// Ar stool	D370 W410 H760	W390 H205	£262.00
d Fabric Available			
I fan anisian			

Please call for pricing

PU FINISH // FABRIC FINISH

вк // 📕

FLORENCE CHROME SIDE CHAIR





- Conference seating range available in a huge selection of colours and fabrics
- Stylish chrome frames ensure these chairs look good through heavy usage
- Plastic skid feet for stability and to avoid floor marking

// NOTE: Stocked in black fabric

	Seat Dimensions	Back Dimensions	RRP
CH3511 // CHROME SIDE CHAIR	D470 W460 H450	W440 H300	£198.00
Unlimited Fabric Available			
Please call for pricing			
-R: Med Fabric: 100% Man-made Storage: Stacks 4		FABRIC FINISH	

FLORENCE CHROME ARMCHAIR





- Conference seating range available in a huge selection of colours and fabrics
- Stylish chrome frames ensure these chairs look good through heavy usage
- Plastic skid feet for stability and to avoid floor marking

// NOTE: Stocked in black fabric

	Seat Dimensions	Back Dimensions	RRP
CH3509 // CHROME ARMCHAIR	D470 W460 H450	W440 H300	£222.00
Unlimited Fabric Available			
Please call for pricing			

FR: Med Fabric: 100% Man-made Storage: Stacks 4 Arms: Fixed



115

IOLERANCE

RANTEE

8H HOURS USAGE

E&EO. All items are subject to VAT, where applicable.



FLORENCE SIDE CHAIR





5[°]

Conference seating range available in a huge selection of colours and fabrics

2

UPHOLSTERY

115

WEIGHT TOLERANCE

HOURS USAGE

- Stylish black frames ensure these chairs look great in any meeting room
- Plastic skid feet for stability and to avoid floor marking

// NOTE: Stocked in black fabric

Seat Dimensions	Back Dimensions	RRP
D470 W460 H450	W440 H300	£188.00
	FABRIC FINISH	
		D470 W460 H450 W440 H300

5^{YR}

 2^{YR}

UPHOLSTERY GUARANTEE

115^{кс}

WEIGHT TOLERANCE

8^H

HOURS USAGE

FLORENCE ARMCHAIR





- Conference seating range available in a huge selection of colours and fabrics
- Stylish black frames ensure these chairs look great in any meeting room
- Plastic skid feet for stability and to avoid floor marking

// NOTE: Stocked in black fabric

	Seat Dimensions	Back Dimensions	RRP
CH3508 //			
ARMCHAIR	D470 W460 H450	W440 H300	£211.00
Unlimited Fabric Available			
Please call for pricing			
FR: Med		FABRIC FINISH	
Fabric: 100% Man-made			
Storage: Stacks 4		вк	
Arms: Fixed			

E&EO. All items are subject to VAT, where applicable.

FLORENCE PLASTIC SIDE CHAIR



FLORENCE PLASTIC ARMCHAI



244







Stylish black or chrome frames ensure these chairs look great in any meeting room

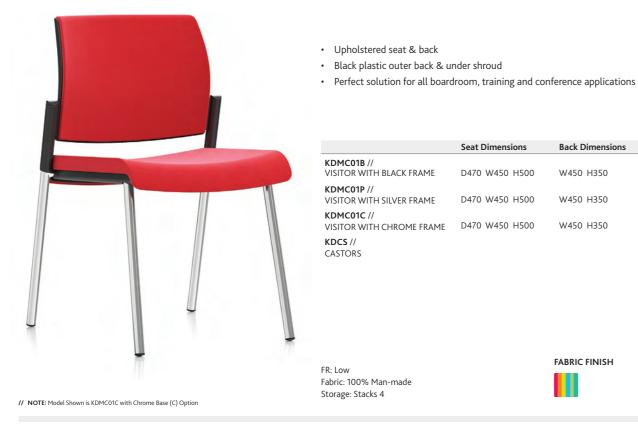
	Seat Dimensions	Back Dimensions	RRP
	D470 W460 H450	W440 H300	£155.00
// PLASTIC SIDE CHAIR	D470 W460 H450	W440 H300	£167.00
olypropylene cacks 4		FINISH BK	
IR		5 ^{YR} COMPONENT GUARANTEE 115 ^{KG} Weight Tolerance	8 H HOURS USAGE
		7	

 Stylish black or chrome frames ensure these chairs look great in any meeting room • Plastic skid feet for stability and to avoid floor marking

	Seat Dimensions	Back Dimensions	RRP
/ ARMCHAIR	D470 W460 H450	W440 H300	£177.00
// PLASTIC ARMCHAIR	D470 W460 H450	W440 H300	£188.00



KIND VISITOR CHAIR



KIND VISITOR ARMCHAIR

	Seat Dimensions	Back Dimensions	RRP	
DMC01B // ISITOR WITH BLACK FRAME	D470 W450 H500	W450 H350	£187.00	_
DMC01P // ISITOR WITH SILVER FRAME	D470 W450 H500	W450 H350	£187.00	
DMC01C // ISITOR WITH CHROME FRAME	D470 W450 H500	W450 H350	POA	
DCS // ASTORS			£26.00	

2^{YR} UPHOLSTERY GUARANTEE

5^{YR}

COMPONENT GUARANTEE

115^{KG} WEIGHT TOLERANCE **8-10^H** HOURS USAGE

IO ORDER

• Upholstered seat & back

ARMCHAIR WITH BLACK FRAME

KDMC02B //

KDMC02P //

KDMC02C //

KDCS //

CASTORS

FR: Low

Arms: Fixed

Storage: Stacks 4

Fabric: 100% Man-made

• Black plastic outer back & under shroud

ARMCHAIR WITH SILVER FRAME D470 W450 H500

ARMCHAIR WITH CHROME FRAME D470 W450 H500


• Perfect solution for all boardroom, training and conference applications

Seat Dimensions

D470 W450 H500









FR: Low Storage: Stacks 4

KIND MESH BACK ARMCHAIR



KIND MESH BACK CHAIR

KDMC21B VISITOR W KDMC21P VISITOR W KDMC21C VISITOR W KDCS // CASTORS

// NOTE: Model Shown is KDMC02C with Chrome Base (C) Option

246

FABRIC FINISH

Back Dimensions

W450 H350

W450 H350

W450 H350

RRP

POA

£26.00 .

£223.00 •

£223.00 •











• Upholstered seat & mesh back

• Perfect solution for all boardroom, training and conference applications

	Seat Dimensions	Back Dimensions	RRP	
B // WITH BLACK FRAME	D470 W450 H500	W450 H350	£180.00	•
P // WITH SILVER FRAME	D470 W450 H500	W450 H350	£180.00	•
C // WITH CHROME FRAME	D470 W450 H500	W450 H350	ΡΟΑ	•
			£26.00	



• Upholstered seat & mesh back

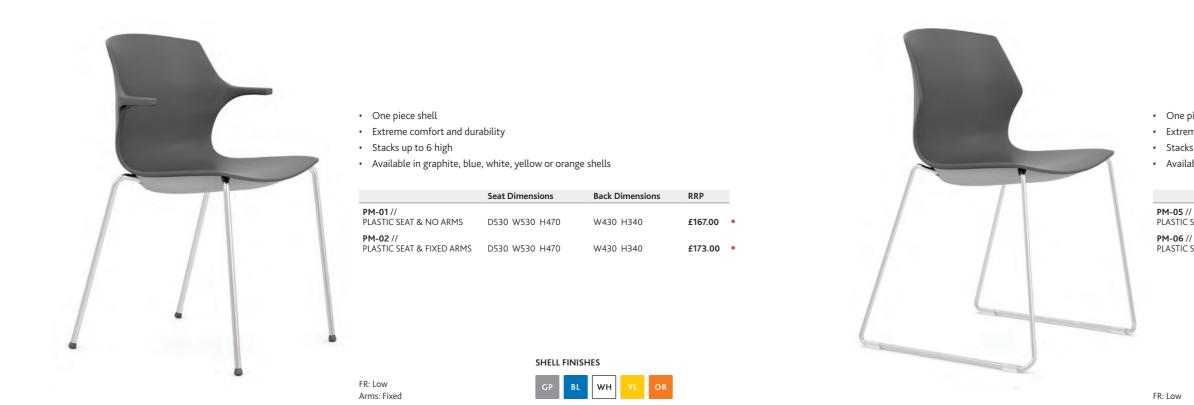
- Black plastic outer back & under shroud
- Perfect solution for all boardroom, training and conference applications

	Seat Dimensions	Back Dimensions	RRP	
B // IR WITH BLACK FRAME	D470 W450 H500	W450 H350	£215.00	•
P // IR WITH SILVER FRAME	D470 W450 H500	W450 H350	£215.00	•
C // IR WITH CHROME FRAME	D470 W450 H500	W450 H350	POA	•
i			£26.00	•

PIMLICO 4 LEG

5 ^{YR} COMPONENT GUARANTEE	115 ^{KG} WEIGHT TOLERANCE	8H HOURS USAGE	MADE TO ORDER	
GUARANTEE	IULERANCE	USAGE	25 DAYS	

PIMLICO SLED



FR: Low

PIMLICO UPHOLSTERED 4 LEG

5 ^{YR}	2 ^{YR}	115 ^{KG}	8H	MADE
COMPONENT	UPHOLSTERY	WEIGHT	HOURS	TO
GUARANTEF	GUARANTEF	TOLERANCE	USAGE	ORDER
oon and the	CONTRACTER	TOLEIUNIOL	00/102	25 DAYS





	One piece chall
•	One piece shell

- Extreme comfort and durability
- Stacks up to 6 high
- Available in graphite, blue, white, yellow or orange shells

	Seat Dimensions	Back Dimensions	RRP	
PM-03 // UPHOLSTERED & NO ARMS	D530 W530 H470	W430 H340	£193.00 •	,
PM-04 // UPHOLSTERED & FIXED ARMS	D530 W530 H470	W430 H340	£200.00 •	,

SHELL FINISHES // SEAT FINISH wн

BL



PM-07 // UPHOLSTE

PM-08 // UPHOLST

FR: Low Arms: Fixed

• Refer to trade price list. E&EO. All items are subject to VAT, where applicabl



5^{YR}



One piece shell

- Extreme comfort and durability
- Stacks up to 6 high

· Available in graphite, blue, white, yellow or orange shells

	Seat Dimensions	Back Dimensions	RRP	
	Seat Dimensions	Back Dimensions	NNF	
/ SEAT & NO ARMS	D530 W530 H470	W430 H340	£172.00	•
/ SEAT & FIXED ARMS	D530 W530 H470	W430 H340	£179.00	•



One piece shell

Extreme comfort and durability

Stacks up to 6 high

Available in graphite, blue, white, yellow or orange shells

	Seat Dimensions	Back Dimensions	RRP	
FERED & NO ARMS	D530 W530 H470	W430 H340	£198.00	•
ERED & FIXED ARMS	D530 W530 H470	W430 H340	£207.00	•



BL WH

ARENA CANTILEVER



5^{YR} COMPONENT GUARANTEE

	Seat Dimensions	Back Dimensions	RRP	
3B // NTILEVER WITH BLACK FRAME	D450 W460 H450	W520 H420	£126.00	•
33P // NTILEVER WITH SILVER FRAME	D450 W460 H450	W520 H420	£126.00	•
R3C // NTILEVER WITH CHROME FRAME	D450 W460 H450	W520 H420	POA	•
TR // GHT HAND WRITING TABLET			£83.00	•
TL // FT HAND WRITING TABLET			£83.00	•

2^{YR} UPHOLSTERY GUARANTEE

115^{KG} WEIGHT TOLERANCE BH HOURS USAGE 25 DAYS

FABRIC FINISH

MADE TO ORDER



ARENA CANTILEVER ARMCHAIR

GUARANTEE GUARANTEE TOLERANCE USAGE	(5 YR COMPONENT GUARANTEE	2 ^{YR} UPHOLSTERY GUARANTEE	115 кс weight tolerance	8H HOURS USAGE
-------------------------------------	---	---------------------------------------	---	--------------------------------------	----------------------



• Designed for conference rooms, meeting areas and offices

	Seat Dimensions	Back Dimensions	RRP	
AR4B // CANTILEVER WITH BLACK FRAME	D450 W460 H450	W460 H420	£171.00	•
AR4P // CANTILEVER WITH SILVER FRAME	D450 W460 H450	W460 H420	£171.00	•
AR4C // CANTILEVER WITH CHROME FRAME	D450 W460 H450	W460 H420	POA	•
WTR // RIGHT HAND WRITING TABLET			£83.00	•
WTL // LEFT HAND WRITING TABLET			£83.00	•

FR: Low Fabric: 100% Man-made Arms: Fixed



• Refer to trade price list. E&EO. All items are subject to VAT, where applicable.





AR1B // 4-LEG WIT AR1P // 4-LEG WIT AR1C // 4-LEG WIT **CS** // CASTORS WTR // RIGHT HAN **WTL** // LEFT HAND

FR: Low tablet option)

ARENA 4 LEG ARMCHAIR



AR2B // 4-LEG WI AR2P // 4-LEG WIT AR2C // 4-LEG WI **CS** // CASTORS WTR // **RIGHT HAI** WTL // LEFT HAND

FR: Low Arms: Fixed tablet option)

// NOTE: Model Shown is AR4C with Chrome Base







8^H HOURS USAGE

RDER

• Designed for conference rooms, meeting areas and offices

	Seat Dimensions	Back Dimensions	RRP	
TH BLACK FRAME	D450 W460 H450	W460 H420	£126.00	•
TH SILVER FRAME	D450 W460 H450	W460 H420	£126.00	•
TH CHROME FRAME	D450 W460 H450	W460 H420	POA	•
i -			POA	•
AND WRITING TABLET			£83.00	•
ID WRITING TABLET			£83.00	•



• Designed for conference rooms, meeting areas and offices

	Seat Dimensions	Back Dimensions	RRP	
TH BLACK FRAME	D450 W460 H450	W460 H420	£171.00	•
ITT DETCRATION TE			217 1.00	
TH SILVER FRAME	D450 W460 H450	W460 H420	£171.00	•
TH CHROME FRAME	D450 W460 H450	W460 H420	POA	•
			POA	•
AND WRITING TABLET			£83.00	•
ID WRITING TABLET			£83.00	•

Fabric: 100% Man-made

Storage: Stacks 4 (cannot be stacked with writing



PAVILION ARMCHAIR



PAVILION SIDE CHAIR



5^{YR} COMPONENT GUARANTEE

- Sturdy chrome frame
- Plastic skid feet for stability and to avoid floor marking
- Leather look

	Seat Dimensions	Back Dimensions	RRP
CH0529 // PU ARMCHAIR	D450 W470 H470	W470 H365	£222.00

2^{YR} UPHOLSTERY GUARANTEE

115^{KG} WEIGHT TOLERANCE

FR: Med Fabric: Leather look Storage: Stacks 3 Arms: Fixed



2^{YR} $\mathbf{5}^{\text{YR}}$ 115^{KG} **8**^H UPHOLSTERY GUARANTEE COMPONENT GUARANTEE HOURS USAGE WEIGHT TOLERANCE



Sturdy chrome frame

0

• Plastic skid feet for stability and to avoid floor marking

	Seat Dimensions	Back Dimensions	RRP
CH0528 // PU SIDE CHAIR	D450 W470 H470	W470 H365	£186.00
CH0527 // FABRIC SIDE CHAIR	D450 W470 H470	W470 H365	£186.00

FR: Med Fabric: Leather look / 100% Man-made Storage: Stacks 3



RENOIR SIDE CHAIR



RENOIR ARMCHAIR



FR: Med Fabric: 100% Man-made Storage: Stacks 4

E&EO. All items are subject to VAT, where applicable.

2 ^{YR}	2 ^{YR}	1
COMPONENT	UPHOLSTERY	WE
GUARANTEE	GUARANTEE	TO





Stylish wood framed chair suitable for conference rooms, reception areas

- and waiting rooms
- Generously upholstered seat and back
- Polished wood frame

	Seat Dimensions	Back Dimensions	RRP
//			
IR	D500 W410 H470	W400 H300	£139.00
d Fabric Available			
l for pricing			
		FABRIC FINISHES	
% Man-made		RB CH CL	
acks 4		RB CH CL	
	O YR		OH
	2 ^{YR} COMPONENT	2 ^{YR} 115 ^{KG} UPHOLSTERY WEIGHT	8H HOURS
	GUARANTEE	GUARANTEE TOLERANCE	USAGE

• Stylish wood framed armchair suitable for conference rooms, reception areas and waiting rooms

- Generously upholstered seat and back
- Polished wood frame

	Seat Dimensions	Back Dimensions	RRP
CH0706 // ARMCHAIR	D505 W465 H470	W400 H290	£139.00
Unlimited Fabric Available			
Please call for pricing			
		FABRIC FINISH	
FR: Med			

RB CH CL

JUPITER CHROME SIDE CHAIR





5^{YR}

COMPONENT GUARANTEE

2^{YR} UPHOLSTERY GUARANTEE

115^{KG} WEIGHT TOLERANCE 8H HOURS USAGE

- A stylish family of mesh-backed conference seating
- Curved mesh back for comfort
- Plastic skid feet for stability and to avoid floor marking

	Seat Dimensions	Back Dimensions	RRP
CH0785 // CHROME SIDE CHAIR	D460 W465 H485	W450 H300	£101.00
Unlimited Fabric Available			
Please call for pricing			
FR: Low Fabric: Mesh / 100% Man-made Storage: Stacks 4		FABRIC FINISH	

5^{YR}

COMPONENT

ARANTEE

2^{YR}

UPHOLSTERY GUARANTEE

115^{KG}

WEIGHT TOLERANCE

8^H

HOURS USAGE

JUPITER CHROME ARMCHAIR





- A stylish family of mesh-backed conference seating
- Curved mesh back for comfort
- Plastic skid feet for stability and to avoid floor marking

	Seat Dimensions	Back Dimensions	RRP
CH0784 // CHROME ARMCHAIR	D460 W465 H485	W450 H300	£112.00
Unlimited Fabric Available			

Please call for pricing

FR: Low Fabric: Mesh / 100% Man-made Storage: Stacks 4 Arms: Fixed



E&EO. All items are subject to VAT, where applicable.

JUPITER SIDE CHAIR



JUPITER ARMCHAIR





- Curved Plastic
- CH0786 / ARMCHAI

Unlimited

FR: Low Storage: Stacks 4 Arms: Fixed



8H HOURS USAGE

- A stylish family of mesh-backed conference seating with a black frame
- Curved mesh back for comfort
- Plastic skid feet for stability and to avoid floor marking

	Seat Dimensions	Back Dimensions	RRP
// IR	D460 W465 H485	W450 H300	£90.00
d Fabric Available			
l for pricing			
sh / 100% Man-made acks 4		FABRIC FINISH	
	5 ^{YR} COMPONENT GUARANTEE	2 ^{YR} UPHOLSTERY GUARANTEE 115 ^{KG} WEIGHT TOLERANCE	8H HOURS USAGE
d mesh back for com		ating with a black frame	
	Seat Dimensions	Back Dimensions	RRP
//		Each E Inclusions	
IR	D460 W465 H485	W450 H300	£101.00
d Fabric Available			

Please call for pricing



ROME SKID ARMCHAIR





- An armchair with clean angular styling and built-in arms
- Hard-wearing polypropylene seat and back with a chrome skid frame
- Clear plastic feet to avoid floor marking

	Seat Dimensions	Back Dimensions	RRP
CH7002 // ROME SKID ARMCHAIR	D455 W465 H460	W460 H325	£111.00

5^{YR}

115

WEIGHT TOLERANCE

8 HOURS USAGE



115^{KG}

WEIGHT TOLERANCE

8^H

HOURS USAGE

5^{YR}

COMPONENT GUARANTEE







- A side chair with clean angular styling and a skid base
- Hard-wearing polypropylene seat and back with a chrome skid frame
- Clear plastic feet to avoid floor marking

FR: Low

Material: Polypropylene

Storage: Stacks 5

	Seat Dimensions	Back Dimensions	RRP
CH7003 // ROME SKID SIDE CHAIR	D455 W465 H460	W460 H325	£91.00



TWILIGHT



Materials: Po Storage: Sta

TWILIGHT + WRITING TABLET





115^{KG} WEIGHT TOLERANCE







 Wipe clean, polypropylene seat and back • Supplied with integrated linking feet as standard • Stackable up to 4 high or 25 high on a trolley

	Seat Dimensions	Back Dir	mensions	RRP
// Г	D440 W425 H440	W460 H	1245	£122.00
// T TROLLEY	25 chairs			£303.00
		FINISH		
Polypropylene		вк		
acks 25				
		• YD		
		2 ^{YR} COMPONENT	115 ^{KG} WEIGHT	5 ^H HOURS
		GUARANTEE	TOLERANCE	USAGE
		-		
			7	
			/	
MANADALA IN		-		
	-			
0		-		
clean, polypropylene	e seat and back			
ed with integrated li	inking feet as standar	ď		
g, adjustable arm ta	blet			
	Seat Dimensions			RRP
+ AC0507 // T + WRITING TABLET	D250 W290			£181.00



ECONOMY POLY



5^{YR}

115

WEIGHT TOLERANCE

5 HOURS USAGE

- · High fabric back with handle to aid easy setup and movement
- Powder-coated black metal frame

eat Dimensions		
cut Dimensions	Back Dimensions	RRP
D365 W440 H460	W440 H240	£34.00
FINISH		GR RD
	FINISH	FINISHES

SUMMIT SIENNA



COMPONENT UPHOLSTERY WEIGHT HOURS GUARANTEE USAGE					
--	--	--	--	--	--

- · Robust folding chairs ideal for schools, private and public sectors
- Upholstered back and seat
- Sturdy black metal frame with easy carrying handle

	Seat Dimensions	Back Dimensions	RRP
CH1519 // SUMMIT SIENNA	D420 W420 H480	W420 H230	£117.00
	FABR	IC FINISH	
FR: Med Fabric: 100% Man-made	RB	СН	

SUMMIT MEETING



2 ^{YR}	2 YR	115 ^{KG}	8H
COMPONENT	UPHOLSTERY	WEIGHT	HOURS
GUARANTEE	GUARANTEE	TOLERANCE	USAGE

- Cushioned seat and back for added comfort
- Chrome cantilever frame

FR: Med

Fabric: 100% Man-made

Storage: Stacks 4

	Seat Dimensions	Back Dimensions	RRP
CH0501 // SUMMIT MEETING	D460 W490 H510	W480 H325	£155.00



E&EO. All items are subject to VAT, where applicable

SUMMIT BANQUET



FR: Med Fabric: 1009 Storage: Sta

CUBE VISITOR

- CH0541 // CUBE VISIT

CUBE HIGH



FR: Med





· High fabric back with handle to aid easy setup and movement Powder-coated black metal frame

	Seat Dimensions	Back Dimensions	RRP
CH0519 // SUMMIT BANQUET	D390 W405 H475	W330 H310	£71.00
FR: Med Fabric: 100% Man-made Storage: Stacks 4		FABRIC FINISH	
	2 ^{YR} COMPONENT GUARANTEE	2 ^{YR} UPHOLSTERY GUARANTEE USHT TOLERANCE	5 ^H HOURS USAGE
 Robust chairs ideal for scl Upholstered back and sea Sturdy black metal frame 	at	ıblic sectors	
	Seat Dimensions	Back Dimensions	RRP
CH0541 // CUBE VISITOR	D415 W410 H480	W410 H185	£91.00
FR: Med Fabric: 100% Man-made		FABRIC FINISH RB CH	
	2YR COMPONENT GUARANTEE	2 ^{YR} UPHOLSTERY GUARANTEE	5H HOURS USAGE
 Cushioned seat and back Black frame 	for added comfort		
	Seat Dimensions	Back Dimensions	RRP
CH0540 // CUBE HIGH	D410 W410 H700	W410 H185	£191.00

FABRIC FINISH // PU FINISH

RB

СН

вк

CLUB





5^{YR}

COMPONENT GUARANTEE

- Cushioned seat and back for added comfort
- Robust black frame
- Available in 8 stocked finishes & unlimited fabrics

		Seat	: Dimen	sions		Back D	Dimensi	ons	RRP)
CH0500 // CLUB		D42	0 W48	0 H485		W485	H350		£71	.00
CH0500PU // CLUB PU		D42	0 W480	0 H485		W485	H350		£77.	.00
Unlimited Fabric Avai	lable									
Please call for pricing										
R: Med abric: 100%	FABRIC	FINIS	HES //	PU FIN	IISHES					
Man-made Storage: Stacks 4	RB	сн	CL	ВК	GN	RD		//	BL	вк

5^{YR}

COMPONENT

UARANTEE

2^{YR} UPHOLSTERY GUARANTEE

115^{KG} WEIGHT TOLERANCE

8^H HOURS USAGE

2^{YR} UPHOLSTERY GUARANTEE

115^{KG} WEIGHT TOLERANCE 8^H HOURS USAGE

CLUB CHROME





- Cushioned seat and back for added comfort
- Robust chrome frame
- Available in 8 stocked finishes & unlimited fabrics

	Seat Dimensions	Back Dimensions	RRP
CH0503 // CLUB CHROME	D420 W480 H485	W485 H350	£73.00
CH0503PU // CLUB CHROME PU	D420 W480 H485	W485 H350	£79.00







E&EO. All items are subject to VAT, where applicable.

CLUB WOOD



FR: Low Material: Wo Storage: Sta

CLUB CANTEEN





115^{KG} WEIGHT TOLERANCE





Light wooden back and seat

Robust chrome frame

• Plastic skid feet for stability and to avoid floor marking

	Seat Dimensions	Back Dimensions	RRP
// DOD	D420 W465 H445	W465 H340	£96.00
Vood veneer acks 8		FINISH BE	
		5 ^{YR} COMPONENT GUARANTEE 115 ^{KG} Weight TOLERANCE	8H HOURS USAGE
Clean, polypropylene t, powder coated, bl		Back Dimensions	RRP
11	Seat Dimensions	Back Dimensions	ккр
// NTEEN	D390 W460 H450	W470 H320	£71.00



OPERATOR SEATING

//16

This range of chairs allows you to operate to your fullest ability. Designed with practicality in mind, they are easy to use and support operational workers while maintaining a level of style and comfort.

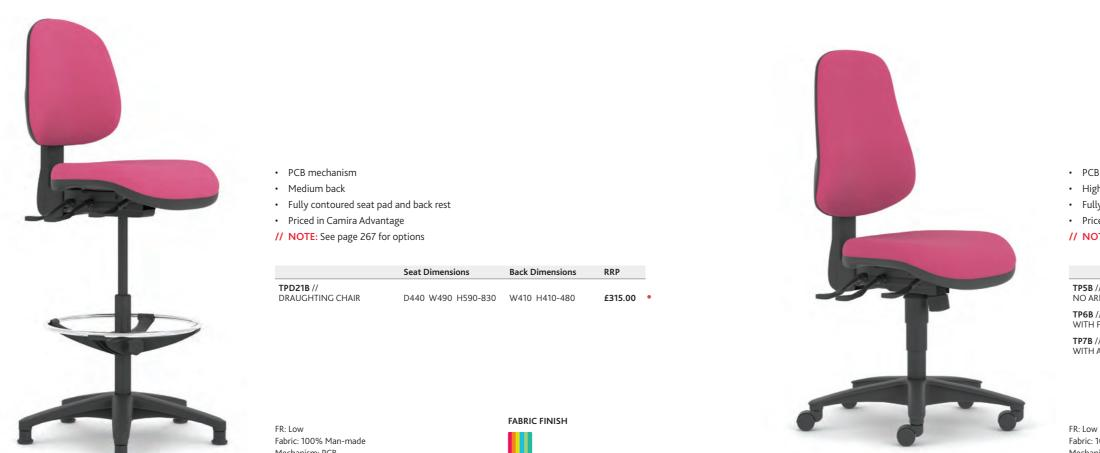
E&EO. All items are subject to VAT, where applicable.

CONTENTS

264	Тораz
268	Concept
270	Calypso
272	Typist
272	Zoom
274	Lapis Perch
274	Sway
276	Factory
278	Factory Fabric
280	Accessories



TOPAZ 24 MB DRAUGHTING



TOPAZ 24 FULL BACK TASK



2^{YR} UPHOLSTERY GUARANTEE

5^{YR}

COMPONENT GUARANTEE

150кс WEIGHT TOLERANCE

24^H HOURS USAGE

TO ORDER





// NOTE: Model Shown is TP5B

TOPAZ 24 HB TASK



PCB mechanism

Mechanism: PCB

- Full back
- Fully contoured seat pad and back rest
- Priced in Camira Advantage
- // NOTE: See page 267 for options

	Seat Dimensions	Back Dimensions	RRP	
TP11B // NO ARMS	D480 W490 H420-530	W480 H620-690	£281.00	•
TP12B // WITH FIXED ARMS	D480 W490 H420-530	W480 H620-690	£322.00	•
TP13B // WITH ADJUSTABLE ARMS	D480 W490 H420-530	W480 H620-690	£346.00	•

FR: Low Fabric: 100% Man-made Mechanism: PCB







- Medium back

TP21B // NO ARMS TP22B // WITH FIXE TP23B // WITH ADJ

FR: Low

// NOTE: Model Shown is TP22B

5 ^{YR}
COMPONENT
GUARANTEE

2^{YR} UPHOLSTERY GUARANTEE



24^H HOURS USAGE



PCB mechanism

High back

• Fully contoured seat pad and back rest

Priced in Camira Advantage

// NOTE: See page 267 for options

	Seat Dimensions	Back Dimensions	RRP	
TP5B // NO ARMS	D450 W490 H420-530	W410 H490-560	£244.00	•
TP6B // WITH FIXED ARMS	D450 W490 H420-530	W410 H490-560	£284.00	•
TP7B // WITH ADJUSTABLE ARMS	D450 W490 H420-530	W410 H490-560	£308.00	•

Fabric: 100% Man-made Mechanism: PCB



2^{YR} UPHOLSTERY GUARANTEE



24⁺ HOURS USAGE

FABRIC FINISH

PCB mechanism

• Fully contoured seat pad and back rest

Priced in Camira Advantage

// NOTE: See page 267 for options

	Seat Dimensions	Back Dimensions	RRP	
5	D450 W490 H420-530	W410 H410-480	£235.00	•
ED ARMS	D450 W490 H420-530	W410 H410-480	£276.00	•
JUSTABLE ARMS	D450 W490 H420-530	W410 H410-480	£300.00	•

TOPAZ LITE MB TASK

5 ^{YR}	2 ^{YR}	150 ^{KG}	8H	MADE
COMPONENT	UPHOLSTERY	WEIGHT	HOURS	TO
GUARANTEF	GUARANTEF	TOLERANCE	USAGE	ORDER

~	
// NOTE: Model Shown is TPL01B	

TOPAZ LITE HB TASK

PCB mechanism

- Height adjustable back
- Topaz Lite stands for flexibility, quality & comfort
- Priced in Camira Advantage
- // NOTE: See next page for options

	Seat Dimensions	Back Dimensions	RRP	
TPL01B // NO ARMS	D430 W420 H420-530	W420 H450-500	£146.00	•
TPL02B // WITH FIXED ARMS	D430 W420 H420-530	W420 H450-500	£181.00	•
TPLO3B // WITH ADJUSTABLE ARMS	D430 W420 H420-530	W420 H450-500	£214.00	•

FR: Low Fabric: 100% Man-made Mechanism: PCB







- PCB mechanism
- Height adjustable back
- Topaz Lite stands for flexibility, quality & comfort
- Priced in Camira Advantage
- // NOTE: See next page for options

	Seat Dimensions	Back Dimensions	RRP
TPL24B // NO ARMS	D430 W420 H420-530	W420 H450-500	£158.00 •
TPL25B // WITH FIXED ARMS	D430 W420 H420-530	W420 H450-500	£194.00 •
TPL26B // WITH ADJUSTABLE ARMS	D430 W420 H420-530	W420 H450-500	£226.00 •

FR: Low Fabric: 100% Man-made Mechanism: PCB



• Refer to trade price list. E&EO. All items are subject to VAT, where applicable.

	Options	RRP
	TOPAZSS // SEAT SLIDE	£36.00
	TOPAZC // POLISHED BASE	£42.00
	TOPAZFA // FOLD AWAY HEIGHT ADJUSTABLE ARMS	£72.00
	TOPAZSY // SYNCHRO MECHANISM	£60.00
	TOPAZIL // INFLATABLE LUMBAR	£36.00
		a ma amun
	CARLES OF THE PARTY OF THE PART	
		100
1		
MANNA		
I TORVIN I		
DINKO		
E TEME		- 6
		and the second second
		San Parts
S. ANK		
MANDA		MUMANIC ISLAND
REUNEA		
WHAT A	CARLES IN THE REAL PROPERTY AND A DESCRIPTION	
WINN A		
		The Hereiter Hard
100		
i la data		
44		
1. Sal		
11035		
1000		
and the		and the state
Hitsel	Admin Verol Technological Administration	CALL AND



CONCEPT MB





5^{YF}

2^{YI}

115

WEIGHT TOLERANCE

HOURS USAGE

- Deep cushioned seat and back upholstered in a tough wearing fabric
- Permanent contact back (PCB) ensures user comfort for up to 8 hours
- Backrest angle can be fixed or set to free float with the user

// NOTE: see page 280 for arm options

	Seat Dimensions	Back Dimensions	RRP
CH0803 // CONCEPT MB	D470 W490 H460 - 585	W420 H410	£183.00
Unlimited Fabric Available			
Please call for pricing			
FR: Med Fabric: 100% Man-made Mechanism: PCB		FABRIC FINISH	
		YR 115KG HOLSTERY RRANTEE TOLERANCE	8 H HOURS USAGE

CONCEPT HB





- Deep cushioned seat and back upholstered in a tough wearing fabric
- Permanent contact back (PCB) ensures user comfort for up to 8 hours
- Backrest angle can be fixed or set to free float with the user

// NOTE: see page 280 for arm options

	Seat Dimensions	Back Dimensions	RRP
CH0802 // CONCEPT HB	D460 W490 H460 - 585	W445 H510	£188.00
Unlimited Fabric Available			

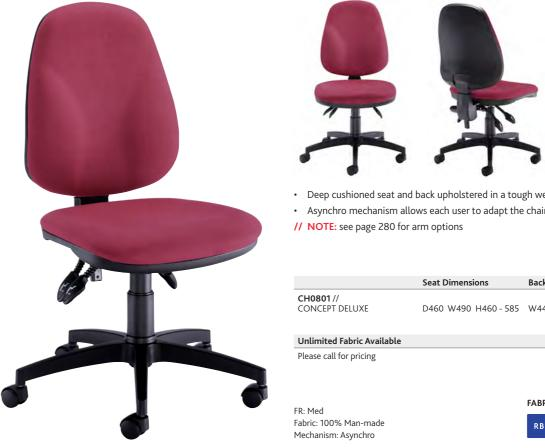
Please call for pricing

FR: Med Fabric: 100% Man-made Mechanism: PCB



E&EO. All items are subject to VAT, where applicable.

CONCEPT DELUXE



CONCEPT MAXI



 Largest • Deep cu

to their needs

CH0805 /

Unlimited Please call

FR: Med







• Deep cushioned seat and back upholstered in a tough wearing fabric • Asynchro mechanism allows each user to adapt the chair to their needs

	Seat Dimensions	Back Dimensions	RRP
// F DELUXE	D460 W490 H460 - 58	5 W445 H510	£198.00
d Fabric Available			
l for pricing		FABRIC FINISH	
% Man-made n: Asynchro		кв сн	
	COMPONENT	2 YR PHOLSTERY UJARANTEE VEIGHT TOLERANCE	8H HOURS USAGE
t of the Concept cha cushioned seat and l	airs back upholstered in a to	bugh wearing fabric	

Asynchro mechanism with torsion control allows each user to adapt the chair

// NOTE: see page 280 for arm options

	Seat Dimensions	Back Dimensions	RRP
// T MAXI	D500 W520 H500 - 630	W500 H600	£254.00
d Fabric Available			
ll for pricing			



CALYPSO SINGLE LEVER





- Deep cushioned seat and back upholstered in a tough wearing fabric
- Fixed back with solid steel support bar for maximum strength

// NOTE: see page 280 for arm options

	Seat Dimensions	Back Dimensions	RRP
CH2804PU // Calypso Single Lever	D440 W460 H485 - 615	W450 H490	£141.00
CH2804 // Calypso Single Lever	D440 W460 H485 - 615	W450 H490	£122.00

2^{YR}

UPHOLSTER' GUARANTEE

115

WEIGHT TOLERANCE

HOURS USAGE

2^{YR}

Unlimited Fabric Available

Please call for pricing

FR: Med Fabric: 100% Man-made Mechanism: Fixed



2^{YR}

115^{кс}

8⁺

HOURS USAGE







2^{YR}

- Deep cushioned seat and back upholstered in a tough wearing fabric
- Permanent contact back (PCB) ensures user comfort for up to 8 hours
- Backrest angle can be fixed or set to free float with the user

// NOTE: see page 280 for arm options

	Seat Dimensions	Back Dimensions	RRP
CH2800PU // CALYPSO HB	D470 W470 H470 - 600	W450 H500	£146.00
CH2800 // CALYPSO HB	D470 W470 H470 - 600	W450 H500	£134.00

Unlimited Fabric Available

Please call for pricing

FR: Med Fabric: 100% Man-made Mechanism: PCB



CALYPSO HB DELUXE



PU FINISH // FABRIC FINISHES FR: Med // RB СН СL ВК Fabric: 100% Man-made ΡU GN Mechanism: Asynchro **2**^{YR} **2**^{YR} **115**^{кс} 8⁺ UPHOLSTERY COMPONENT WEIGHT TOLERANCE HOURS USAGE UARANTEE GUARANTEE

CALYPSO MESH





CH2803 // CALYPSO N

Unlimited Please call

FR: Low Mechanism: PCB



 Asynchro mechanism allows independent adjustment of height, back and seat angle • Backrest angle can be fixed or set to free float with the user // NOTE: see page 280 for arm options

8H HOURS USAGE

	Seat Dimensions	Back Dimensions	RRP
CH2801PU // CALYPSO HB DELUXE	D470 W470 H470 - 600	W450 H500	£162.00
CH2801 // CALYPSO HB DELUXE	D470 W470 H470 - 600	W450 H500	£155.00
Unlimited Fabric Available			

Please call for pricing

• Permanent contact back (PCB) ensures user comfort for up to 8 hours // NOTE: see page 280 for arm options

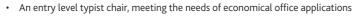
	Seat Dimensions	Back Dimensions	RRP
// MESH	D460 W480 H475 - 590	W420 H540	£222.00
d Fabric Available			
l for pricing			

FABRIC FINISHES

RB CH CL BK GN RD

TYPIST CHAIR

8



2^{YR} COMPONENT GUARANTEE

2^{YR} UPHOLSTERY GUARANTEE

100^{KG} WEIGHT TOLERANCE

• Small and light, allowing easy movement

	Seat Dimensions	Back Dimensions	RRP
CH0712 // TYPIST CHAIR	D445 W460 H480 - 570	W390 H340	£96.00

2^{YR}

COMPONENT GUARANTEE



2^{YR} UPHOLSTERY GUARANTEE

5^H HOURS USAGE

100^{KG}

WEIGHT TOLERANCE

ZOOM MB





- Deep cushioned seat and back upholstered in a tough wearing fabric
- Zoom Anti Tamper option features solid steel support bar for maximum strength
- Height adjustable seat

FR: Med

Fabric: 100% Man-made

Mechanism: Fixed

// NOTE: see page 280 for arm options

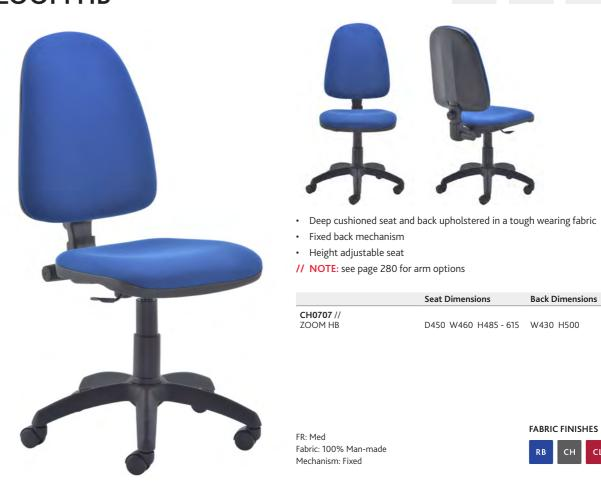
	Seat Dimensions	Back Dimensions	RRP
CH0709 // ZOOM MB	D450 W460 H485 - 615	W430 H415	£122.00
CH0702 // ZOOM ANTI TAMPER MB	D450 W460 H485 - 615	W430 H415	£142.00

FR: Med Fabric: 100% Man-made Mechanism: Fixed



E&EO. All items are subject to VAT, where applicable.

ZOOM HB



ZOOM VISITOR



2^{YR} COMPONENT GUARANTEE 2^{YR} UPHOLSTERY GUARANTEE

5^H HOURS USAGE

100KG WEIGHT TOLERANCE

	Seat Dimensions	Back Dimensions	RRP	
// B	D450 W460 H485 -	615 W430 H500	£122.00	
		FABRIC FINISHES		
% Man-made		RB CH CL	вк	
n: Fixed				
	2 ^{YR}	2 ^{YR} 100 ^{KG}	5⁺	
	COMPONENT	UPHOLSTERY GUARANTEE TOLERANCE	HOURS	
	1.1			
	J			
)		
	k motal bass			
y powder coated black metal base back with solid steel support bar for maximum strength				
skid feet on base to				
see page 280 for ar				
	Seat Dimensions	Back Dimensions	RRP	
// ISITOR	D445 W460 H480	W430 H410	£175.00	

SWAY

LAPIS PERCH





- Seat angle adjustment from sitting to perch
- D-kit footrest as standard

FR: Low Fabric: Polyurethane Mechanism: Fixed back

• Ideal for use with sit stand desking

	Seat Dimensions	Back Dimensions	RRP
CH0510 // LAPIS	D340 W475 H580 - 780	W410 H450	£415.00

5^{YI}

115

WEIGHT TOLERANCE 8



115кс weight tolerance 5^H HOURS USAGE

2^{YR} UPHOLSTERY GUARANTEE





- Ideal for use with sit stand desking
- Height adjustable and can be used as a perch chair when at standing height

2^{YR}

COMPONENT GUARANTEE

• Assists with core strengthening and stability

CH1257 // SWAY Seat Dimensions RRP

D330 W330 H640 - 820 **£151.00**





E&EO. All items are subject to VAT, where applicable.



274

FACTORY





· Versatile chair designed for assembly lines, science labs, factories and workshops

5^{YR}

115

WEIGHT TOLERANCE

8 HOURS USAGE

- Hard wearing, wipe clean, polyurethane seat and back
- Height adjustable seat

FR: Low

FR: Low

Fabric: Polyurethane

Mechanism: PCB

Fabric: Polyurethane

Mechanism: Fixed

	Seat Dimensions	Back Dimensions	RRP
CH0504 // FACTORY	D440 W470 H465 - 590	W410 H310	£161.00



5^{YR}

COMPONENT GUARANTEE

115^{KG}

WEIGHT TOLERANCE

8^H

HOURS USAGE

FACTORY II





- Versatile chair designed for assembly lines, science labs, factories and workshops
- Hard wearing, wipe clean, polyurethane seat and back
- Height adjustable seat and backrest with PCB mechanism

	Seat Dimensions	Back Dimensions	RRP
CH0505 // FACTORY II	D430 W465 H445 - 575	W420 H310	£222.00



ВК

FACTORY HIGH



FR: Low Fabric: Polyurethane Mechanism: Fixed D-kit: Static / adjustable

FACTORY II HIGH



FR: Low Fabric: Polyurethane Mechanism: PCB D-kit: Static / adjustable

E&EO. All items are subject to VAT, where applicable.







 Versatile chair designed for assembly lines, science labs, factories and workshops • Hard wearing, wipe clean, polyurethane seat and back • Static or adjustable high rise draughtsman kit increases seat height to a maximum 845 mm

	Seat Dimensions	Back Dimensions	RRP
CH0504 + AC1014 // FACTORY HIGH STATIC	D440 W470 H715 - 830	W410 H310	£242.00
CH0504 + AC1042 // FACTORY HIGH ADJUSTABLE	D440 W470 H595 - 845	W410 H310	£262.00



5^{YR} COMPONENT GUARANTEE



8^H HOURS USAGE



 Versatile chair designed for assembly lines, science labs, factories and workshops • Hard wearing, wipe clean, polyurethane seat and back with PCB mechanism • Static or adjustable high rise draughtsman kit increases seat height to a maximum 835 mm

	Seat Dimensions	Back Dimensions	RRP
CH0505 + AC1014 // FACTORY II HIGH STATIC	D430 W465 H705 - 835	W420 H310	£302.00
CH0505 + AC1042 // FACTORY II HIGH ADJUSTABLE	D430 W465 H565 - 820	W420 H310	£322.00



ZOOM MB FIXED D-KIT





Static high rise draughtsman kit increases seat height to a maximum 870 mm

2^{YR}

- Fixed foot-ring
- Supplied with glides

	Seat Dimensions	Back Dimensions	RRP
CH0709 + AC1014 // ZOOM MB FIXED D-KIT	D445 W460 H730-870	W435 H410	£205.00

2^{YR} UPHOLSTERY GUARANTEE

5⁺

HOURS USAGE

110

WEIGHT TOLERANCE



110^{KG}

WEIGHT TOLERANCE

5⁺

HOURS USAGE

2^{YR}

UPHOLSTERY GUARANTEE

ZOOM MB ADJUSTABLE D-KIT





Adjustable high rise draughtsman kit increases seat height to a maximum 865 mm

2^{YR}

ARANTEE

- Adjustable foot-ring
- Supplied with glides

FR: Med

Fabric: 100% Man-made

Mechanism: Fixed

	Seat Dimensions	Back Dimensions	RRP
CH0709 + AC1042 // ZOOM MB ADJUSTABLE D-KIT	D445 W460 H610 - 865	W435 H410	£248.00

FABRIC FINISH сн RB

CONCEPT MB FIXED D-KIT



FR: Med Fabric: 100% Man-made Mechanism: PCB

CONCEPT MB ADJUSTABLE D-KIT



FR: Med Fabric: 100% Man-made Mechanism: PCB











 Static high rise draughtsman kit increases seat height to a maximum 835 mm Fixed foot-ring • Supplied with glides

	Seat Dimensions	Back Dimensions	RRP
+ AC1014 //			
T MB FIXED D-KIT	D475 W470 H705 - 835	W420 H400	£270.00
d Fabric Available			
l for pricing			

FABRIC FINISHES

RB СН

115^{KG}

WEIGHT TOLERANCE

8^H

HOURS USAGE



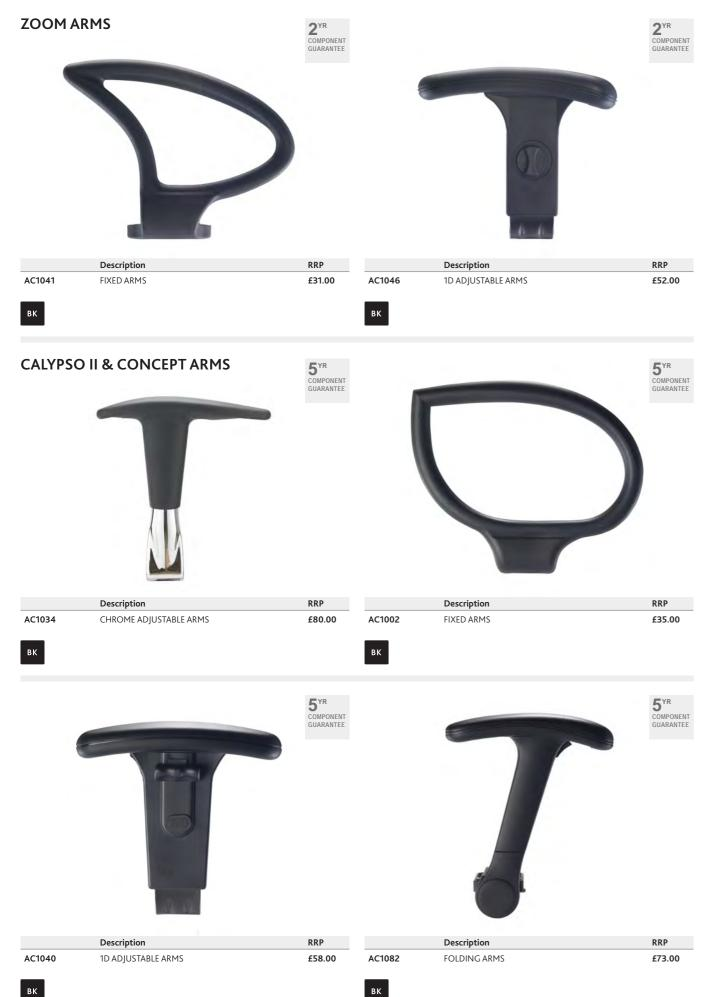
 Adjustable high rise draughtsman kit increases seat height to a maximum 830 mm Adjustable foot-ring

• Supplied with glides

	Seat Dimensions	Back Dimensions	RRP
+ AC1042 // TMB ADJUSTABLE D-KIT	D475 W470 H585 - 830	W420 H400	£314.00
d Fabric Available			
l for pricing			

FABRIC FINISHES

OPERATOR CHAIR ARMS



ACCESSORIES

5 STAR BASES

RRP Description Description AC1024 CHROME BASE AC1068 £73.00

TECHNICAL





Description RRP AC1042 HI-RISE ADJUSTABLE KIT £101.00

Description AC1014 STATIC KIT

CASTORS / GLIDES

AC1030



Description RRP Description 11mm ONION GLIDES £25.00 AC1031 11mm FLAT GLI





RRP Description AC1047 BRAKE LOADED CASTORS **£58.00** AC1048

Description BRAKE UNLOADED CASTORS **£40.00**



RRP Description AC1051 £41.00 SOFT TYRE CASTORS

ΒК





£81.00

// FACTORY CHAIRS

Your comfort and safety is our primary concern. We advise never to use the Factory range D-kits on any chair with a tilting seat, or to use anything other than the glides provided. Castors are not recommended with any draughtsman kit.





	RRP		Description	RRP
IDES	£25.00	AC1050	ANTI-STATIC CASTORS	£44.00
	RRP		Description	RRP
			•	
DED CASTORS	£40.00	AC1058	CHROME CASTORS	£52.00

CAFE & DINING

// 17

A stylish and alternative café and dining area can completely transform a working environment; we've carefully selected these contemporary products with this in mind.

CONTENTS

 284
 Adapt

 286
 Ariel

 288
 Chester

 290
 FJord

 291
 Benny

 292
 BJorn

 294
 Lunar

 295
 Sena

 296
 Orlando

 297
 Forza

297 Ramiro
297 Milano
298 Picasso
300 Picasso Lite
300 Ellipse
302 Picnic
304 Stork
304 Astral High
306 Plaza

308 Morph

310 Folding Chair**310** Folding Chair Trolley

E&EO. All items are subject to VAT, where applicable.



ADAPT SIDE CHAIR





- A colourful, modern chair with a chrome 4 leg base
- Easy clean, durable plastic seat
- Stacks 4 high

	Seat Dimensions	Back Dimensions	RRP
101 // PT SIDE CHAIR	D400 W415 H470	W385 H370	£134.00

5^{YR} COMPONENT GUARANTEE

115^{KG} WEIGHT TOLERANCE USAGE





ADAPT SKID





- A colourful, modern chair with a skid base
- Easy clean, durable plastic seat

• Stacks 4 high

	Seat Dimensions	Back Dimensions	RRP
CH2102 // ADAPT SKID	D400 W415 H470	W385 H370	£134.00






E&EO. All items are subject to VAT, where applicable.

ADAPT HIGH CHAIR



FR: Low Material: Polypropylene Storage: Stacks 3



115^{KG} WEIGHT TOLERANCE





 A colourful, modern high chair with chrome legs • Easy clean, durable plastic seat Stacks 3 high

	Seat Dimensions	Back Dimensions	RRP
// IGH CHAIR	D400 W415 H775	W385 H370	£188.00



ARIEL II CHROME LEG





- Easy clean seat and chrome 4 leg base
- Revised seat shell to aid posture and comfort
- Stacks 4 high

	Seat Dimensions	Back Dimensions	RRP
7 // 1E 4-LEG	D370 W380 H440	W430 H470	£150.00

5^{YF}

115

WEIGHT TOLERANCE

HOURS USAGE

FINISHES			
GR	wн	RD	

115^{KG}

WEIGHT TOLERANCE

8^H

HOURS USAGE

5^{YR}

COMPONEN

GUARANTEE







• Easy clean seat and round wooden 4 leg base • Revised seat shell to aid posture and comfort

FR: Low

Material: Polypropylene

	Seat Dimensions	Back Dimensions	RRP
CH2508 // WOODEN LEG	D370 W380 H440	W430 H470	£160.00

FINISHES WH

E&EO. All items are subject to VAT, where applicable.

ARIEL II SPIDER BASE



ARIEL II WIRE BASE



// NOTE: Shade matching of wooden leg cannot be guaranteed



115^{KG} WEIGHT TOLERANCE



	Seat Dimensions	Back Dimensions	RRP
CH2509 // SPIDER BASE	D370 W380 H430 - 490	W430 H470	£160.00
FR: Low Material: Polypropylene Mechanism: Fixed		FINISHES GR WH RD	BU
		PONENT RANTEE TOLERANCE	8H HOURS USAGE
	ANA	,	
Easy clean seat and round	wooden 4 leg base with	black wire detailing	

• Revised seat shell to aid posture and comfort

	Seat Dimensions	Back Dimensions	RRP
CH2510 // WIRE BASE	D370 W380 H440	W430 H470	£160.00



CHESTER WOODEN LEG





 Easy clean seat • Round wooden 4 leg base

	Seat Dimensions	Back Dimensions	RRP
1// Den leg	D410 W470 H420	W430 H380	£95.00

5^{YR}

COMPONENT GUARANTEE

5^{YR} COMPONENT GUARANTEE

115^{KG} WEIGHT TOLERANCE

8^H HOURS USAGE



115^{KG}

WEIGHT TOLERANCE

8^H HOURS USAGE







- Easy clean seat
- 4 leg wire base

	Seat Dimensions	Back Dimensions	RRP
512 // E BASE	D410 W470 H420	W430 H380	£105.00



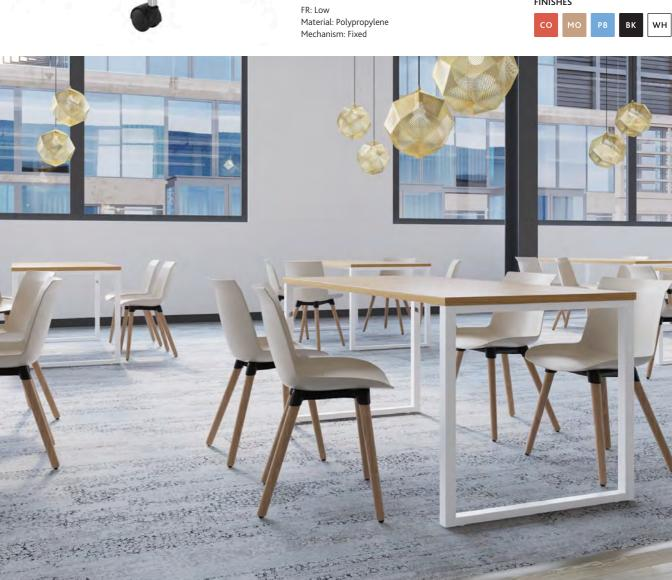
E&EO. All items are subject to VAT, where applicable.

CHESTER SPIDER BASE











115^{KG} WEIGHT TOLERANCE



	Seat Dimensions	Back Dimensions	RRP
// ASE	D410 W470 H460 - 520	W430 H380	£105.00

FJORD 4-LEG





- One piece polypropylene shell
- Upholstered seat pad option, priced in Camira Advantage
- Ideal for dining and meeting areas
- Black (BK) or silver (P) frame as standard with chrome (C) frame available at an extra cost. Call for details

	Seat Dimensions	Back Dimensions	RRP	
D20 // LEG	D520 W450 H450	W400 H390	£152.00	•
D30 // LEG UPHOLSTERED	D520 W450 H450	W400 H380	£186.00	•

115^{KG} WEIGHT TOLERANCE

5^{YR}

COMPONENT GUARANTEE

8H HOURS USAGE

TO ORDER

SHELL FINISH // METAL FRAME FINISH // SEAT PAD FINISH



FJORD WOODEN 4-LEG







Wooden oak frame

вк

- One piece polypropylene shell
- Upholstered seat pad option, priced in Camira Advantage
- Ideal for dining and meeting areas
- Frame available in walnut (WL), oak (OA) or black (BK) wood

	Seat Dimensions	Back Dimensions	RRP	
FJO21 // WOODEN 4-LEG	D520 W450 H450	W400 H390	£272.00	•
FJO31 // WOODEN 4-LEG UPHOLSTERED	D520 W450 H450	W400 H380	£305.00	•

SHELL FINISH // WOODEN FRAME FINISH // SEAT PAD FINISH



• Refer to trade price list. E&EO. All items are subject to VAT, where applicable

BK





// NOTE: Model Bistro Meeting Table BN2/WH/C shown

BENNY HIGH TABLE



// NOTE: Model Meeting Table BN15/WH/C shown







<

• The top can be specified in walnut (WL) , maple (MP) or white (WH) • Available in a chrome round base or a polished aluminium 4 star base

	Dimension	RRP	
, HED ALUMINIUM 4 STAR BASE //	D800 W800 H730		•
יי Me Round Base	D800 W800 H730	£432.00	•
	FINISHES		
	5 YR COMPONENT GUARANTEE	MADE TO ORDER 25 DAYS	

• The top can be specified in walnut (WL) , maple (MP) or white (WH) • Available in a chrome round base or a polished aluminium 4 star base

	Dimension	RRP	
BN5 // POLISHED ALUMINIUM 4 STAR BASE	D600 W600 H1050	£377.00	•
BN15 // CHROME ROUND BASE	D600 W600 H1050	£407.00	•



BJÖRN 4-LEG





Seat Dimensions Back Dimensions RRP

W380 H450

FABRIC FINISHES // WOODEN FINISHES

2^{YR} UPHOLSTERY GUARANTEE

£155.00 •

£170.00 •

WL

RDER

D510 W460 H450

D510 W460 H450 W380 H430

5^{YR} COMPONENT GUARANTEE

BJÖRN WOODEN 4-LEG



BJN13 // WOODEN

BJÖRN STOOL



BJÖRN SLED





- Brings a fresh look to your dining or breakout areas
- Chrome frame

wooden shell

• Extremely comfortable ribbed upholstered seat and back shell or one piece wooden shell

	Seat Dimensions	Back Dimensions	RRP	
BJN22 // UPHOLSTERED SEAT SLED BASE CHAIR	D510 W460 H450	W380 H450	£155.00	•
BJN12 // WOODEN SEAT SLED BASE CHAIR	D510 W460 H450	W380 H430	£170.00	•

FABRIC FINISHES // WOODEN FINISHES











• Brings a fresh look to your dining or breakout areas • Wooden beech frame and legs

• Extremely comfortable ribbed upholstered seat and back shell or one piece wooden shell

	Seat Dimensions	Back Dimensions	RRP	
TERED SEAT 4-LEG CHAIR	D510 W460 H450	W380 H450	£263.00	•
N SEAT 4-LEG CHAIR	D510 W460 H450	W380 H430	£278.00	•

FABRIC FINISHES // WOODEN FINISHES







• Brings a fresh look to your dining or breakout areas • Wooden beech frame and legs or chrome frame • Extremely comfortable ribbed upholstered seat & back shell

	Seat Dimensions	Back Dimensions	RRP	
BJN52 // 4-LEG CHROME STOOL	D490 W490 H770	W360 H130	£211.00	•
BJN64 // 4-LEG WOODEN STOOL	D490 W490 H770	W360 H150	£361.00	•

FABRIC FINISHES // WOODEN FINISHES



WL

LUNAR DINING CHAIR





- · Chic retro look and soft lines combine with comfort
- Chair frame colours available in oak, raw or walnut
- Strong and durable
- Veneer seat

	Seat Dimensions	Overall Dimensions	RRP	
HUDOAKVEN // OAK DINING CHAIR	D500 W450 H440	W450 H810	£270.00	•
HUDRAWVEN // RAW DINING CHAIR	D500 W450 H440	W450 H810	£270.00	•
HUDWALVEN // WALNUT DINING CHAIR	D500 W450 H440	W450 H810	£270.00	•



2YR UPHOLSTERY GUARANTEE

ORDER

3^{YR} COMPONENT GUARANTEE

3^{YR} COMPONENT GUARANTEE

TO ORDER

LUNAR UPHOLSTERED DINING CHAIR





- · Chic retro look and soft lines combine with comfort
- Chair frame colours available in oak, raw or walnut
- Strong and durable

• Seren faux leather cream seat

	Seat Dimensions	Overall Dimensions	RRP	
HUDOAKFBS // OAK DINING CHAIR	D500 W450 H440	W450 H810	£302.00	•
HUDRAWRFU // RAW DINING CHAIR	D500 W450 H440	W450 H810	£302.00	•
HUDWALFBS // WALNUT DINING CHAIR	D500 W450 H440	W450 H810	£302.00	•





SEN // DINING SI

SENA ARMCHAIR



• Refer to trade price list. E&EO. All items are subject to VAT, where applicable.





Sena dining chair with Wenge wood frame

- At home in both traditional and contemporary environments alike
- Comfortable and practical faux leather seat and back available in dark chestnut,
- pewter or cream
- Strong and durable

	Seat Dimensions	Overall	Dimensions	RRP	
SIDE CHAIR	D430 W430 H490	W430 H	1835	£198.00	•
		FINISHE	S Р С		
		3 YR COMPONENT GUARANTEE	2 ^{YR} UPHOLSTERY GUARANTEE	MADE TO ORDER 10 DAYS	

- Sena armchair with Wenge wood frame
- At home in both traditional and contemporary environments alike
- · Comfortable and practical faux leather seat and back available in dark chestnut,
- pewter or cream

	Seat Dimensions	Overall Dimensions	RRP	
/ RM CHAIR	D430 W430 H490	W545 H835	£271.00	•



ORLANDO

	 Made from top gr Adjustable feet Column in either a powder coated 	a high quality chrome	e plating or
		Dimensions	RRP
	ZORLDRB7 // DINING - ROUND TOP, BLACK COLUMN	D700 W700 H755	£210.00
	ZORLDRC7 // DINING - ROUND TOP, CHROME COLUMN	D700 W700 H755	£222.00
	ZORLDSB77 // DINING - SQUARE TOP, BLACK COLUMN	D700 W700 H755	£177.00
	ZORLDSC77 // DINING - SQUARE TOP, CHROME COLUMN	D700 W700 H755	£188.00
	ZORLPRB7 // POSEUR - ROUND TOP, BLACK COLUMN	D700 W700 H1075	£213.00
	ZORLPRC7 // POSEUR - ROUND TOP, CHROME COLUMN	D700 W700 H1075	£229.00
• •		TOP FINISHES // LEC	G FINISHES
		WHT ВСН //	BK CR

// NOTE: MODEL SHOWN IS ZORLDSB77

FORZA



•	Affordable and	simple	base in a	a slimline	design
	/ mor dubte und	Simple	buse in t	a summe	9621811

Made from high grade cast iron with a powder coated finish

	Dimensions	RRP
ZFORDRB7 // DINING - ROUND BASE & TOP, BLACK COLUMN	D700 W700 H755	£256.00
ZFORDSB77 // DINING - SQUARE BASE & TOP, BLACK COLUMN	D700 W700 H755	£222.00
ZFORPRB7 // POSEUR - ROUND BASE & TOP, BLACK COLUMN	D700 W700 H1075	£268.00

3^{YR} COMPONENT GUARANTEE

25^{MM} TOP THICKNESS

TOP FINISHES // LEG FINISH

3 YR COMPONENT GUARANTEE 25MM TOP THICKNESS 10 DAYS



RAMIRO

ZRAMDR DINING -

// NOTE: MODEL SHOWN IS ZRAMDR7

MILANO FLIP TOP



// NOTE: Model Shown is ZFORDSB77

3 ^{YR}
COMPONENT GUARANTEE





 Solid cast iron base • Stylish trumpet table base finished in chrome plating Adjustable feet

	Dimensions	RRP
87 // - ROUND TOP & BASE, CHROME COLUMN	D700 W700 H755	£312.00
	TOP FINISHES // LEG	FINISHES
	wht всн //	CR

3YR COMPONENT GUARANTEE

25^{MM} TOP THICKNESS



• Simple lever unlocks and folds the upper section

- Weather resistant anodised aluminium

	Dimensions	RRP	
SQUARE TOP	D700 W700 H730	£324.00	•
- ROUND TOP	D700 W700 H1050	£371.00	•

TOP FINISHES // LEG FINISHES

PICASSO CONTRACT





- Welded chrome frame
- Stackable up to 4 high
- Plastic capped feet
- Suitable for cafe and canteens

		Seat Dimensions	Back Dimensions	RRP
CH BEE	0672BE // CH	D390 W450 H470	W435 H400	£122.00

5^{YR}

COMPONENT GUARANTEE

115^{KG} WEIGHT TOLERANCE

FINISH
BE

5^{YR}

COMPONEN1

GUARANTEE

115^{KG}

WEIGHT TOLERANCE

8^H

HOURS USAGE

PICASSO CONTRACT





- Welded chrome frame
- Stackable up to 4 high
- Plastic capped feet

• Suitable for cafe and canteens

	Seat Dimensions	Back Dimensions	RRP
CH0672WA // WALNUT	D390 W450 H470	W435 H400	£122.00

FR: Low Material: Wood veneer Storage: Stacks 4



E&EO. All items are subject to VAT, where applicable.

PICASSO CONTRACT



FR: Low Material: High gloss lacquer Storage: Stacks 4





115^{кс} WEIGHT TOLERANCE





 Welded chrome frame • Stackable up to 4 high Plastic capped feet • Suitable for cafe and canteens

	Seat Dimensions	Back Dimensions	RRP
CH0672WH // WHITE	D390 W450 H470	W435 H400	£122.00



PICASSO LITE





- Distinctive stacking chair with a contemporary look
- Polished veneer seat and back

FR: Low

Material: Wood veneer Storage: Stacks 4

Chrome frame with plastic feet

	Seat Dimensions	Back Dimensions	RRP
CH0514 // PICASSO LITE	D380 W440 H480	W435 H420	£90.00

2^{YR} COMPONENT GUARANTEE

100^{KG} WEIGHT TOLERANCE 5^H HOURS USAGE



BE WA

2^{YR} COMPONENT

GUARANTEE








£276.00


20^{MM} TOP THICKNESS



E&EO. All items are subject to VAT, where applicable.

ELLIPSE TRUMPET







20^{MM} TOP THICKNESS

	Dimensions	RRP
//	D800 W800 H740	£286.00

Material: Wood veneer / white in high gloss lacquer



PICNIC



RRP

740 **£592.00**

н

D

800






LOW TABLE

BENCH					LOW TABLE	
	D	imensio	ns	RRP		[
	W	D	Н			W
PCB1435 (FITS 1600 LOW TABLE)	1400	350	410	£429.00	PCTL1680	1600
PCB1635 (FITS 1800 LOW TABLE)	1600	350	410	£450.00	PCTL1880	1800
PCB1835 (FITS 2000 LOW TABLE)	1800	350	410	£462.00	PCTL2000	2000



HIGH TABLE

	Dimensions			RRP
	W	D	н	
PCTH1680	1600	800	1100	£647.00
PCTH1880	1800	800	1100	£658.00
PCTH2000	2000	800	1100	£734.00





TOP FINISHES // FRAME FINISHES GRY WHT // WH SV ANT

- Heavy duty frame (KD) • 2 height options available
- 25mm top thickness



// CAFÉ & DINING

STORK





- Sculpted seat and back with wood veneer finish or high gloss lacquer
- Height adjustable seat
- Chrome trumpet base

	Seat Dimensions	Back Dimensions	RRP
CH0670 // HIGH CHAIR	D390 W405 H580 - 805	W405 H245	£243.00

FR: Low Material: Wood veneer / white is high gloss lacquer Mechanism: Fixed / gas height adjustable



115^{KG} WEIGHT TOLERANCE

5^{YF}

5^H HOURS USAGE

20^{MM} TOP THICKNESS **2**^{YR} COMPONENT GUARANTEE





• Heavy flared base for stability

FR: Low Material: Wood veneer / white in high gloss lacquer

- Durable and easy-clean top
- Chrome trumpet base

RRP Dimensions CH0677 // HIGH TABLE D600 W600 H1045 £286.00



E&EO. All items are subject to VAT, where applicable.





PLAZA WICKER



PLAZA TABLE



- Available in blue or natural finish
- Stylish open construction for comfort on sunny days
- Polished aluminium frame with wicker seat
- Sturdy and durable, for indoor or outdoor use

// NOTE: Not suitable for outdoor storage

Seat Dimensi CH0660 //	ons Back Dimens	ions RRP
CH0660 //		
PLAZA WICKER D410 W435	H430 W340 H390	£95.00
FR: Low	FINISHES	

Material: Polypropylene / aluminium Storage: Stacks 8 Arms: Fixed



115^{KG} WEIGHT TOLERANCE

8^H HOURS USAGE

2^{YR} COMPONENT

GUARANTEE

PLAZA ARMCHAIR



- Stylish open construction for comfort on sunny days
- Polished aluminium frame
- Sturdy and durable, for indoor or outdoor use
- // NOTE: Not suitable for outdoor storage

	Seat Dimensions	Back Dimensions	RRP
CH0653 // ARMCHAIR	D400 W435 H440	W340 H390	£77.00

FR: Low Material: Aluminium Storage: Stacks 8 Arms: Fixed



FR: Low Material: Aluminium





 Stylish round aluminium table to complement our range of chairs • Polished aluminium top and base Sturdy and durable, for indoor or outdoor use // NOTE: Not suitable for outdoor storage


Dimensions

RRP

D600 W600 H700

£122.00

MORPH FOLDING CHAIR





RRP

£63.00

25^{KG} WEIGHT TOLERANCE

Back Dimensions

2^{YR} COMPONENT

UARANTEE

W430 H310

FINISH

ow

Seat Dimensions

D380 W480 H465

MORPH CIRCULAR FOLDING T



- Circular folding table with an off-white plastic top
- Sturdy dark grey metal legs and frame
- Wipe-clean top with rounded edges

FR: Low Material: Polypropylene Storage: Folding

MORPH RECTANGULAR FOLDING TABLE



- Rectangular folding table with an off-white plastic top
- Sturdy dark grey metal legs and frame
- Wipe-clean top with rounded edges

FR: Low Material: Polypropylene Storage: Folding



Ά	B	L	E
	ν		

FINISH ow

FOLDING CHAIR





- Available in blue or charcoal finish
- Folds flat for neat and easy storage
- Comfortable contoured seat and back

	Seat Dimensions	Back Dimensions	
TCFAFCLK //			
FOLDING CHAIR	D395 W395 H440	W440 H460	

2^Y

100KG WEIGHT TOLERANCE

HOURS USAGE



FOLDING CHAIR TROLLEY





FR: Low

Material: Polypropylene





E&EO. All items are subject to VAT, where applicable.

ВК

SOFT SEATING

// 18

From armchairs in contemporary fabric finishes to acoustic booths, soft seating is the perfect way to create a collaborative and flexible working environment.

CONTENTS

314	Cascara
316	Me, Myself & I
318	Wave Swivel Chair
320	Spirit Lite
322	Spirit Rocking
324	Phonic
330	Button
332	Intro Modular Seating
336	Evo Plus Modular Seating
340	Evo Plus Medium Back

344	Fifteen Diner
350	Fence
354	Tux
356	Iceberg
357	Moonstone
358	Face
360	Tandem
362	Tub
364	Tub Lux
366	Children's Tub Chairs

368	Jade
368	Pearl
369	Ruby
370	Juplo
372	Glacier
373	Rubic

E&EO. All items are subject to VAT, where applicabl





CASCARA HB WOOD



D600 W630 H1020 W630 H580



- Beech leg as standard
- Other wooden leg options available, walnut stain, wenge stain and painted white legs. Please call for details

5^{YR} COMPONENT GUARANTEE

LEATHER FINISH // FABRIC FINISH

вк //

5^{YF}

TO ORDER

Unlimited Fabric Available

Please call for pricing

£1314.00

£1339.00 •



	Overall Dimensions	RRP	
CASFSCHWA/L // WOODEN CHROME BASE, LEATHER	D475 W630 H570	£727.00	•
CASFSWLWA/L // WOODEN 4-LEG BEECH BASE, LEATHER	D580 W630 H540	£751.00	
CASFSCHFU // FABRIC CHROME BASE	D475 W630 H570	£536.00	
CASFSWLWA/WA // WOODEN 4-LEG BASE, FABRIC	D580 W630 H540	£593.00	•

FR: Subject to selected fabric Fabric: Leather / 100% Man-made

FOOT STOOL



FR: Subject to selected fabric Fabric: Leather / 100% Man-made

CASCARA HB FABRIC



	Seat Dimensions	Back Dimensions	RRP	
CASHBSWFU // SWIVEL	D730 W730 H1055	W630 H630	£921.00	•
CASHBWLFU/WA // 4-LEG	D600 W630 H1020	W630 H580	£945.00	•



Beech leg as standard

· Other wooden leg options available, walnut stain, wenge stain and painted white legs. Please call for details

Unlimited Fabric Available

Please call for pricing

LEATHER FINISH // FABRIC FINISH







- Beech leg as standard
- Other wooden leg options available, walnut stain, wenge stain and painted white legs. Please call for details

Unlimited Fabric Available

Please call for pricing

LEATHER FINISH // FABRIC FINISH



ME, MYSELF & I



NOTE: Shown in two tone upholstery which is an extra 10%, with light oak frame

- Leg finishes walnut stain, beech stain, light oak stain and maple stain • Two tone upholstery available as an optional extra. Please call for details

LOW BACK UPHOLSTERED CHAIR



Fabric: 100% Man-made



- · Leg finishes walnut stain, beech stain, light oak stain and maple stain
- Two tone upholstery available as an optional extra. Please call for details



MEDIUM BACK UPHOLSTERED CHAIR

Dimensions RRP MMI-02 // WOODEN 4-LEG BASE D700 W780 H850 **£569.00** •



FR: Subject to selected fabric Fabric: 100% Man-made





- · Leg finishes walnut stain, beech stain, light oak stain and maple stain
- Two tone upholstery available as an optional extra. Please call for details

HIGH BACK UPHOLSTERED CHAIR

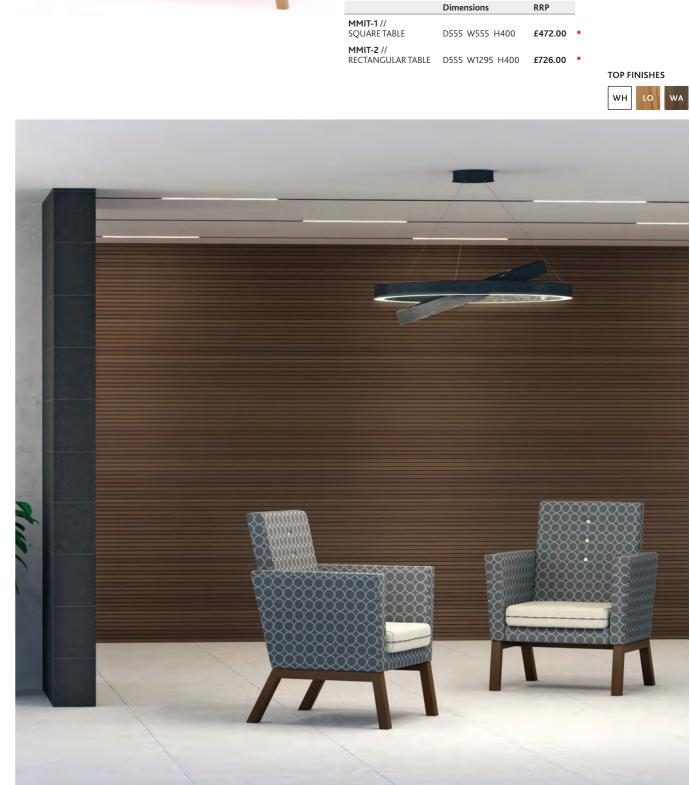
FR: Subject to selected fabric Fabric: 100% Man-made

RRP Dimensions MMI-03 // WOODEN 4-LEG BASE D700 W780 H950 **£592.00** •



• Refer to trade price list. E&EO. All items are subject to VAT, where applicable





• Tops available in white, light oak and walnut • Leg finishes walnut stain, beech stain, light oak stain and maple stain

WOODEN TABLE

WAVE SWIVEL CHAIR





- Upholstered tub chair
- Priced in Camira Advantage fabric. For other fabrics, please call our sales team

POLISHED ALUMINIUM 4 STAR BASE

	Dimensions	RRP
WA-1C // SWIVEL CHAIR	D740 W750 H960	£927.00
SWIVELCHAIR	D/40 W/30 11300	1921.00
FR: Subject to selected Fabric: 100% Man-ma		

Upholstered tub chair

- Leg finishes available in walnut stain or oak stain
- Priced in Camira Advantage fabric. For other fabrics, please call our sales team



WOODEN 4 STAR BASE

Dimensions RRP WA-1W // SWIVEL CHAIR D740 W750 H960 £1009.00 •





318



SPIRIT LITE



• Priced in Camira Advantage. For other fabrics, please call our sales team

SWIVEL BASE CHAIR

	Overall Dimensions	RRP		
STL1C // 4 STAR SWIVEL BASE	D680 W570 H810	£488.00	•	
				FABRIC FINISH
FR: Subject to selected fa Fabric: 100% Man-made				



5^{YR} COMPONENT GUARANTEE

TO ORDER

Priced in Camira Advantage. For other fabrics, please call our sales team

WIRE BASE CHAIR

	Overall Dimensions	RRP		
STL2C // CHROME WIRE BASE	D680 W570 H810	£441.00	•	
				FABRIC FINISH
R: Subject to selected fabric Fabric: 100% Man-made				



Priced in Camira Advantage. For other fabrics, please call our sales team

CHROME PEDESTAL BASE CHAIR

	Overall Dimensions	RRP		
STL3C // PEDESTAL SWIVEL BASE	D680 W570 H810	£542.00	•	
				FABRIC FINISH
FR: Subject to selected fal Fabric: 100% Man-made	pric			



• Priced in Camira Advantage. For other fabrics, please call our sales team

SWIVEL BASE CHAIR WITH HEADREST

	Overall Dimensions	RRP		
STL1C-HR // 4 STAR SWIVEL BASE	D680 W570 H940	£554.00	•	
				FABRIC FINISH
FR: Subject to selected fabric				



• Priced in Camira Advantage. For other fabrics, please call our sales team

WIRE BASE CHAIR WITH HEADREST

Overall Dimensions RRP STL2C-HR // CHROME WIRE BASE D680 W570 H940 £511.00 •



• Refer to trade price list. E&EO. All items are subject to VAT, where applicable.







• Priced in Camira Advantage. For other fabrics, please call our sales team

CHROME PEDESTAL BASE CHAIR WITH HEADREST

CHROME PEDES	TAL BASE CHAI	WIIH	HEADKEST
	Overall Dimensions	RRP	
STL3C-HR // PEDESTAL SWIVEL BASE	D680 W570 H940	£612.00	•
			FABRIC FINISH
FR: Subject to selected fa Fabric: 100% Man-made	bric		

Fabric: 100% Man-made



Priced in Camira Advantage. For other fabrics, please call our sales team

4-LEG STOOL



SPIRIT ROCKING



- Other wooden leg finishes available, call for details
- Two tone upholstery available as an optional extra, call for details
- Priced in Camira Advantage fabric. For other fabrics, please call our sales team

SPIRIT ROCKING CHAIR

	Dimensions	RRP	
STLR1B // BLACK WIRE BASE	D770 W610 H790	£596.00	•
STLR1P // SILVER WIRE BASE	D770 W610 H790	РОА	•
STLR1C // CHROME WIRE BASE	D770 W610 H790	POA	•
FR: Subject to selected fa Fabric: 100% Man-made	bric		





Two tone upholstery available as an optional extra, call for details

• Other wooden leg finishes available, call for details

Priced in Camira Advantage fabric. For other fabrics, please call our sales team

SPIRIT ROCKING ARMCHAIR

	Dimensions	RRP
STR1B // BLACK WIRE BASE	D770 W680 H820	£703.00
STR1P // SILVER WIRE BASE	D770 W680 H820	POA
STR1C // CHROME WIRE BASE	D770 W680 H820	POA
FR: Subject to selected fa	bric	
Fabric: 100% Man-made		





- Other wooden leg finishes available, call for details
- Two tone upholstery available as an optional extra, call for details
- Priced in Camira Advantage fabric. For other fabrics, please call our sales team

SPIRIT ROCKING CHAIR WITH HEADREST

	Dimensions	RRP
STLR1B-HR // BLACK WIRE BASE	D770 W610 H920	£663.00
STLR1P-HR // SILVER WIRE BASE	D770 W610 H920	POA
STLR1C-HR // CHROME WIRE BASE	D770 W610 H920	POA
FR: Subject to selected fa	bric	
Fabric: 100% Man-made		







• Glass top with chrome wire base

SPIRIT FROSTED GLASS TOP TABLE


	Dimensions	RRP	
C // TED TOP	D680 W680 H420	£365.00	•

Walnut laminated top with chrome wire base
White, Maple, Light Oak and Black tops also available
Black frame available on request

SPIRIT WOODEN TOP TABLE

	Dimensions	RRP	
IIC // DODEN TOP	D680 W680 H420	£275.00	•

PHONIC HIGH & PHONIC LOW



/ SOFT SEATING		
PHONIC HIGH ARMCHAIR	5 ^{YR} COMPONENT GUARANTEE 2 ^{YR} GUARANTEE 115 ^{KG} WEIGHT TOLERANCE USAGE 41 HOURS USAGE 42 DAYS	PHONIC HIGH 3 SEATER
	 An armchair with solid high arms and back to provide privacy and noise reduction while working Optional power module ensures you can keep working Stylish chrome feet Priced in Camira Advantage fabric. For other fabrics, please call our sales team 	
Seat Dimensions Back Dimensions RRP	Unlimited Fabric Available	Seat Dimensions Back Dimensions RRP Unlimite OF3903 // Please cal Please cal Please cal
OF3901 // ARMCHAIR D550 W550 H450 W550 H850 £1313.00	Please call for pricing	OF3903 // Please cal 3 SEATER D550 W1650 H490 W1650 H850 £1534.00
FR: Subject to fabric selected Material: 100% Man-made		FR: Subject to fabric selected Material: 100% Man-made
PHONIC HIGH 2 SEATER	5 ^{YR} COMPONENT GUARANTEE 2 ^{YR} UPHOLSTERY GUARANTEE 230 ^{KG} WEIGHT TOLERANCE 8 ^H HOURS USAGE 42 DAYS	INFILL PANEL & TABLE
	 A 2 seater sofa with solid high arms and back to provide privacy and noise reduction while working Optional power module ensures you can keep working Stylish chrome feet Priced in Camira Advantage fabric. For other fabrics, please call our sales team 	
Seat Dimensions Back Dimensions RRP	Unlimited Fabric Available	Dimensions RRP Unlimited
OF3902 // 2 SEATER D550 W1100 H450 W1100 H850 £1366.00	Please call for pricing	OF3903FUI // Please ca INFILL PANEL W1000 H1275 £549.00
		OF0903TAB // TABLE D910 - 400 W1400 H1275 £298.00

326

FABRIC FINISH



5^{YR} COMPONENT GUARANTEE 2^{YR} UPHOLSTERY GUARANTEE 345^{KG} WEIGHT TOLERANCE **8**^H HOURS USAGE



- A 3 seater sofa with solid high arms and back to provide privacy and noise reduction while working
- Optional power module ensures you can keep working
- Stylish chrome feet
- Priced in Camira Advantage fabric. For other fabrics, please call our sales team

ited Fabric Available e call for pricing



FABRIC FINISH

2^{YR} UPHOLSTERY GUARANTEE





- A single leg table for use with the Phonic infill panel
- Supplied with all fittings needed
- Priced in Camira Advantage fabric. For other fabrics, please call our sales team

ited Fabric Available e call for pricing



PHONIC LOW ARMCHAIR

and the second se

•	An armchair with solid arms and back to provide privacy
	and noise reduction while working

115^{KG} WEIGHT TOLERANCE 5^H HOURS USAGE

- Optional power module ensures you can keep working
- Stylish chrome feet

2^{YR} UPHOLSTERY GUARANTEE

• Priced in Camira Advantage fabric. For other fabrics, please call our sales team

۲

Back Dimensions RRP

£1425.00

DDD

PHONIC LOW 3 SEATER

OF3900 // Please call for pricing	Unlimited Fabric Available	RRP	Back Dimensions	Seat Dimensions	
ARMCHAIR D550 W550 H450 W550 H490 £1095.00		£1095.00	W550 H490	D550 W550 H450	OF3900 // ARMCHAIR

230^{KG}

WEIGHT TOLERANCE 5^H HOURS USAGE

2^{YR} UPHOLSTERY GUARANTEE

5^{YR}

PHONIC LOW 2 SEATER

FR: Subject to fabric selected Material: 100% Man-made



FR: Subject to fabric selected Material: 100% Man-made

OF3905 //

3 SEATER

POWER MODULE

Seat Dimensions

D550 W1650 H450 W1650 H490



		KKP
PM2BK // POWER MODULE	(power cable sold seperately)	£183.00
PMCB3M // 3M POWER CABLE		£30.00

Power module cable: 1 x UK socket, 2 x smart

charge, 500mm lead, 3m length

FR: Subject to fabric selected Material: 100% Man-made

E&EO. All items are subject to VAT, where applicable

FABRIC FINISH





- A 3 seater sofa with solid arms and back to provide privacy and noise reduction while working
- Optional power module ensures you can keep working
- Stylish chrome feet
- Priced in Camira Advantage fabric. For other fabrics, please call our sales team

Unlimited Fabric Available

Please call for pricing

FABRIC FINISH



- Circular power port to fit the Phonic or Button range of meeting pods
- Featuring one UK plug socket and two USB sockets
- Power module enables flexible working anywhere
- Supplied with all fixings needed
- Priced in Camira Advantage fabric. For other fabrics, please call our sales team



BUTTON ARMCHAIR



Back Dimensions RRP

£850.00

•	A chunky	armchair with	optional	built-in	power	modules
---	----------	---------------	----------	----------	-------	---------

5^{YR} COMPONENT GUARANTEE

2^{YR} UPHOLSTERY GUARANTEE

115^{KG} WEIGHT TOLERANCE

TO ORDER

- Coloured button upholstery detailing and silver feet complete the look
- Priced in Camira Advantage fabric. For other fabrics, please call our sales team

BUTTON 3 SEATER	



	Seat Dimensions	Back Dimensions	RRP	Unli
OF1703 //				Pleas
3 SEATER	D530 W1800 H430	W1800 H340	£1313.00	

FR: Subject to fabric selected Material: 100% Man-made

OF1701 //

ARMCHAIR

2^{YR} UPHOLSTERY GUARANTEE 5^H HOURS USAGE **5**^{YR} **230**^{KG} WEIGHT TOLERANCE

FABRIC FINISH

BUTTON 2 SEATER

Seat Dimensions

D530 W600 H430 W600 H340



Unlimited Fabric Available

UARANTEE

Please call for pricing

FR: Subject to fabric selected Material: 100% Man-made



FR: Subject to fabric selected Material: 100% Man-made

FABRIC FINISH



- A chunky 3 seater sofa with optional built-in power modules
- Coloured button upholstery detailing and silver feet complete the look
- Priced in Camira Advantage fabric. For other fabrics, please call our sales team

limited Fabric Available ase call for pricing

FABRIC FINISH



INTRO MODULAR SEATING



INTRO MODULAR SEATING

5 ^{YR}	MADE
COMPONENT	TO
GUARANTEF	ORDER
CONTRACTER	30 DAYS

•







5° LINK - NO LEG	RRP	90° LINK - WITH LEG	RRP	90° END	- CENTRAL LEG /	END LEG
NT308 430 W570 D770	£305.00 •	INT309 H430 W770 D770	£375.00 •	 INT310 H430 W770) H770	£421.00
				INT/LINK	LINKING KIT	RRP £23.00
					Consists of: 2 x Linking plates 8 x M6x25 screws	
REE STANDING ARM		FREE STANDING ARM WIT	'H POWER	 Sled base Satin silve Chrome fi 	Consists of: 2 x Linking plates	£23.00 d olstery are also
REE STANDING ARM	RRP	FREE STANDING ARM WIT	TH POWER RRP	 Sled base Satin silve Chrome fi 	Consists of: 2 x Linking plates 8 x M6x25 screws with felt pads er base finish is standard inish and two tone upho	£23.00 d olstery are also

SINGLE BENCH		DOUBLE BENCH		TREBLE BENCH	
	RRP		RRP		RRP
INT300	£287.00 •	INT304	£412.00 •	INT320	£500.00
H430 W770 D770		H430 W1200 D770		H430 W1520 D770	



SINGLE CHAIR

H770 W770 D770

INT301



LEFT HAND

RIGHT HAND

DOUBLE CHAIR

H770 W1220 D770

INT322

RRP

£401.00 • INT321



DOUBLE CHAIR FULL BACK

		DOODEE CHAIR I DEE DACK		
RRP			RRP	
£534.00	•	INT305	£599.00	•
£534.00	•	H770 W1220 D770		



5° LINK - NO LEG	RRP	90° LINK - WITH LEG	RRP	90° END	- CENTRAL LEG /	RRP
INT308	£305.00	INT309	£375.00 •	INT310		£421.00
H430 W570 D770		H430 W770 D770		H430 W770) H770	
						RRP
				INT/LINK	LINKING KIT	RRP £23.00
				INT/LINK	LINKING KIT Consists of: 2 x Linking plates 8 x M6x25 screws	
					Consists of: 2 x Linking plates	
				Sled baseSatin silve	Consists of: 2 x Linking plates 8 x M6x25 screws with felt pads er base finish is standard	£23.00
				 Sled base Satin silve Chrome fi 	Consists of: 2 x Linking plates 8 x M6x25 screws with felt pads er base finish is standard inish and two tone upho	£23.00 d olstery are also
		FREE STANDING ARM	M WITH POWER	 Sled base Satin silve Chrome fi 	Consists of: 2 x Linking plates 8 x M6x25 screws with felt pads er base finish is standard	£23.00 d olstery are also
	RRP	FREE STANDING ARM	M WITH POWER	 Sled base Satin silve Chrome fi 	Consists of: 2 x Linking plates 8 x M6x25 screws with felt pads er base finish is standard inish and two tone upho	£23.00 d olstery are also
REE STANDING ARM	RRP	FREE STANDING ARE	RRP	 Sled base Satin silve Chrome fi available 	Consists of: 2 x Linking plates 8 x M6x25 screws with felt pads er base finish is standard inish and two tone upho	£23.00 d olstery are als call for detail:







DOUBLE CHAIR CORNER ARM

		RRP
INT323	LEFT HAND	£676.00
INT324	RIGHT HAND	£676.00
H770 W1520 D770		

SINGLE CHAIR CORNER ARM			
INT302	LEFT HAND		
INT303	RIGHT HAND		
H770 W770 D770			


RM			DOUBLE CHAIR FULL BACK CORNER				
	RRP				RRP		
	£502.00	•	INT306	LEFT HAND	£713.00		
	£502.00	•	INT307	RIGHT HAND	£713.00		
			H770 W1520 D770				

• Refer to trade price list. E&EO. All items are subject to VAT, where applicable.

£713.00 • £713.00 •



 $\operatorname{\textbf{NOTE:}}$ Shown in two tone upholstery which is 10% extra



ONE SEATER

EVOP1

EVOP2

90° SEAT

EVOP6

EVOP11

H750 W1200 D700

H450 W990 D700

EVO PLUS MODULAR SEATING

TWO SEATER



600 WIDE

700 WIDE

H450 W600/700 D700

RRP

RRP

£659.00 • EVOP7

£476.00 • EVOP3

£607.00 • H450 W1200 D700

180° SEAT

H450 W1400 D700

RRP

RRP

£632.00 • EVOP4



RRP

THREE SEATER

H450 W1700 D700



5^{YR}





RRP £768.00 • EVOP5 £523.00 • H450 W555 D700



3 SEATER 2/3 BACK			3 SEATER MIDDLE THIRD		
		RRP		RRP	
EVOP18	L/H	£1098.00 •	EVOP20	£1005.00	
EVOP19	R/H	£1098.00 •	H750 W1700 D700		
H750 W170	00 D700				







90° CURVED SEAT RRP £889.00 • EVOP8 H450 W1400 D1400



ONE SEATER FULL BACK RRP £1047.00 • EVOP9 600 WIDE £712.00 • EVOP10 700 WIDE £893.00 • H750 W600/700 D700

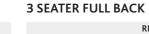


3 SEATER FULL BACK			2 SEATE	R HALF I	ВАСК
		RRP			RRP
EVOP23	L/H	£1434.00 •	EVOP27	L/H	£1053.00
EVOP26	R/H	£1434.00 •	EVOP29	R/H	£1053.00
H750 W18	50 D700		H750 W13	50 D700	






2 SEATER FULL BACK



H750 W1700 D700







H750 W700 D700


CORNER WITH FULL BACK



90° CURVED FULL BACK RRP





















• Refer to trade price list. E&EO. All items are subject to VAT, where applicable.



2 SEATE	3 SEAT		
		RRP	
EVOP32	WITH ARMS	£1342.00 •	EVOP33
H750 W150	00 D700		H750 W2



WITH ARMS £1619.00 • V2000 D700

- Extensive range for layout options • Use stand alone or linked
- Chairs with backs have sprung seats for extra comfort.



1 SEATER FULL BACK

		RRP	
EVOP21	L/H	£897.00	•
EVOP24	R/H	£897.00	•
H750 W750	D700		



2 SEATER FULL BACK

		RRP	
EVOP22	L/H	£1161.00	•
EVOP25	R/H	£1161.00	•
H750 W13	50 D700		



3 SEATER 2/3 BACK


RRP • EVOP28 L/H £1295.00 • EVOP30 R/H £1295.00 • H750 W1850 D700



1 SEATER FULL BACK

		RRP	
EVOP31	WITH ARMS	£1080.00	•
H750 W 900	D700		

Leg optio	ns	RRP	
SWBEL	Square wooden beech leg	POA	
SWWAL	Square wooden walnut leg	POA	
SWWEL	Square wooden wenge leg	POA	
SWWHL	Square wooden white leg	POA	
CWBEL	Circular wooden beech leg	POA	
CWWAL	Circular wooden walnut leg	POA	
CWWEL	Circular wooden wenge leg	POA	
CWWHL	Circular wooden white leg	POA	
Linking		RRP	
FTLP	Linking kit	£25.00	•



EVO PLUS MEDIUM BACK





RRP EVOPMB9 600 WIDE EVOPMB10 700 WIDE H1050 W600 / 700 D700

1 SEATER FULL BACK



£982.00 • EVOPMB11 £1197.00 • H1050 W1200 D700



3 SEATER FULL BACK

RRP £1355.00 • EVOPMB12 H1050 W1700 D700



CORNER WITH FULL BACK

RRP £1783.00 • EVOPMB13 £1753.00 • H1050 W700 D700



2 SEATER FULL BACK

H1050 W1500 D700

RRP EVOPMB32 WITH AMRS £2033.00 • EVOPMB33 WITH ARMS £2393.00 •

RRP

3 SEATER FULL BACK

H1050 W2000 D700





90° CONVEX CURVED

RRP EVOPMB14 H1050 W1400 D1400

90° CURVED FULL BACK

RRP £2401.00 • EVOPMB36 H1050 W1400 D1400

3 SEATER MIDDLE THIRD £2189.00 • EVOPMB20 H1050 W1700 D700



2 SEATER FULL CORNER £1276.00 • EVOPMB35 L/H EVOPMB34 R/H £1796.00 • H1050 W1200 D700



Leg options SWBEL Square SWWAL Square SWWEL Square

3 SEATER PRIVACY PANEL

RRP EVOPMBP3 £1471.00 • Panel size - H1050 W1000 Table size - W1500 D750

cirii		rcutur
TABLE	MFC F	INISH
A	с	В







EVOPMB16 L/H EVOPMB17 R/H H1050 W1200 D700

3 SEATER FULL BACK

EVOPMB23 L/H

EVOPMB26 R/H

H1050 W1850 D700







RRP

1 SEATER FULL BACK

H1050 W750 700







£1885.00 • £1885.00 • £1597.00 • EVOPMB25 R/H H1050 W1350 D700





2 SEATER HALF BACK

RRP		RRP			
£2258.00 •	EVOPMB27 L/H	£1731.00			
£2258.00 •	EVOPMB29 R/H	£1731.00			
H1050 W1350 D700					













3 SEATER 2/3 BACK

£2020.00 • EVOPMB31 WITH ARMS £1734.00 • £2020.00 • H1050 W900 D700



SWWHL Square CWBEL Circula CWWAL Circular CWWEL Circular CWWHL Circula











	-	T	-
		I	
-		E	

RRP

£1420.00 •

1 SEATER PRIVACY PANEL 2 SEATER PRIVACY PANEL RRP EVOPMBP1 £1367.00 • EVOPMBP2 Panel size - H1050 W1000 Panel size - H1050 W1000 Table size - W650 D750 Table size - W1000 D750

			RF	P		Table frame finishes				RRP	
e wo	oden be	ech leg	РС	A	•	TLSF		Silver frame		POA	•
e wo	oden wa	alnut leg	РС	A	•	TLBF		Black frame		POA	•
e wo	oden w	enge leg	РС	A	•	TLBC	GF	Black Graphite		POA	•
e wo	oden wl	hite leg	РС	A	•	TLW	F	White frame		POA	•
ar w	ooden b	eech leg	РС	A	•	TLCF		Chrome effect fra	ame	POA	•
ar w	ooden w	valnut leg	g PC	A	•						
ar w	ooden w	venge leg	PC	A	•	Linki	ng			RRP	
ar w	ooden w	vhite leg	РС	A		FTLP		Linking kit		£25.00	•
HES	5								FABRIC FIN	NISH	
3	0	w	G	GNO	V	VE	ΝΝΟ	wн			
сн	CHESTER OAK	ENGLISH WALNUT	GREY	GREY NEBRASKA OAK			NATURAL IEBRASKA OAK	WHITE			



FIFTEEN DINER







5^{YR} COMPONENT GUARANTEE

) RDER

2 SEATER LOW BACK

H870 W780 D2020

Table not included

15-E-20

		4 SEATER LOW BACK
RRP		
£1230.00	•	15-E-40

H870 W1310 D2020

Table not included

		6 SEATER LOW BACK		
RRP			RRP	
£1913.00	•	15-E-60	£3117.00	•
		H870 W1910 H2020		
		Table not included		



2 SEATER HIGH BACK

15-E-21	
H1320 W780 D2020	
Table not included	



4 SEATER HIGH BACK

H1320 W1310 D2020

Table not included

RRP

RRP

£1735.00 • 15-E-41



6 SEATER HIGH BACK

RRP		RRP	
£2376.00 •	15-E-61	£3503.00	•
	H1320 W1910 D2020		
	Table not included		









SINGLE DINER TABLE

15-E-1T

H720 W670 D600

DOUBLE DINER TABLE

TREBLE DINER TABLE

RRP			RRP			RRP	
£325.00	•	15-E-2T	£434.00	•	15-E-3T	£650.00	•
		H720 W1200 D600			H720 W1800 D600		
					• Defects to de acientista - 50 500 All iteratives de 2003		

• Refer to trade price list. E&EO. All items are subject to VAT, where applicable.







FIFTEEN MEDIA



RRP

£34.00 •

FIFTEEN PODS







TV BRACKET

4 SEATER HIGH BACK MEDIA UNIT

6 SEATER HIGH BACK MEDIA UNIT

15-EM-41 H1320 W1310 D2020

TV and Bracket NOT included

 RRP
 RRP

 £2809.00
 15-EM-61
 £4152.00
 15-TVB

 H1320 W1910 D2020
 TV and Bracket NOT included
 Bracket is suitable for TV's from 23" to 32" screens






SINGLE SEAT POD		DOUBLE SINGLE SEA
	RRP	
15-E-P11	£1468.00 •	15-E-P12
H1900 W860 D670		H1900 W860 D2630





DOUBLE 2 SEATER POD

	RRP	
15-E-P24	£4312.00	•
H1900 W1390 D2630		



5^{YR} COMPONENT GUARANTEE





AT POD


2 SEATER POD

RRP	
£3427.00	•

15-E-P22 H1900 W1390 D670 RRP £1912.00 •







FENCE



RRP

£1719.00 •



SINGLE ARMCHAIR

H780 W900 D750

FN-01



2 SEATER SOFA

H780 W1500 D750

RRP

£797.00 • FN-02



3 SEATER SOFA

H780 W2250 D750

RRP

£1264.00 • FN-03





5 SEATER L-SHAPED		5 SEATER L-SHAPED V
	RRP	
FN-35	£2855.00 •	FN-45
H780 W2250 D2250		H1440 W2370 D2370







SINGLE ARMCHAIR WITH SCREEN

	RRP	
FN-11	£1247.00 •	FN-1
H1440 W1020 D810		H144



2 SEATER SOFA WITH SCREEN			3 SEATER SOFA W
	RRP		
FN-12	£1867.00	•	FN-13

.00	•	FN-13			
		H1440	W2370	D810	





2 SEATER BOOTH

2 SEATER BOOTH	
	RRP
FN-22	£2644.0
H1440 W1020 D2430	

4 SEATER BOOTH 4.00 • FN-24

H1440 W1620 D2430

	6 SEATER BOOTH
RRP	
£3883.00 •	FN-26

FN-26	£5093.00 •
H1440 W2370 D2430	

• Refer to trade price list. E&EO. All items are subject to VAT, where applicable.

RRP





PIXEL

1 x UK socket (fused metre lead to 13A U PX10

8 SEATER U-SHAPED WITH SCREEN

	RRP	PX20
FN-68	£6378.00	•
H1440 W2370 D3120		

1 x UK socket (fused twin USB fast charg load), 3 metre lead plug, black





WITH SCREEN RRP

£4063.00 •

8 SEATER U-SHAPED

	RRP
FN-58	£4727.00
H780 W2250 D3000	



			Options		RRP	
	RRP		с	Chrome legs	POA	•
ed at 3.15A), 3 £2 UK plug, black	£232.00 •	•	NT	Beech wooden legs	POA	•
			WL	Walnut wooden legs	POA	٠
ed at 3.15A),	£412.00	•		FABRIC FINISH		
ger (2.3A max d to 13A UK						

TUX ARMCHAIR



Comfortable and plush armchair with chrome feet

2^{YR} UPHOLSTERY GUARANTEE

5^{YR} COMPONENT GUARANTEE 115^{KG} WEIGHT TOLERANCE

• Deep foam seat and back

5^{YR} COMPONENT GUARANTEE

• Optional cushions available in 4 colours

	Seat Dimensions	Back Dimensions	RRP
OF0706 // ARMCHAIR	D530 W520 H460	W530 H320	£549.00

FR: Low Material: 100% Man-made



2^{YR} UPHOLSTERY GUARANTEE

FABRIC FINISHES

230^{KG} WEIGHT TOLERANCE 5^H HOURS USAGE

TUX 3 SEATER



FABRIC FINISHES



CUSHIONS



	Dimensions	RRP
OF0708 // CUSHIONS	D34 W340 T120	£19.00

FR: Low Material: 100% Man-made



E&EO. All items are subject to VAT, where applicable.





ICEBERG ARMCHAIR



Seat Dimensions Back Dimensions RRP

£467.00

D530 W540 H450 W580 H360

D530 W1090 H450 W1090 H360

A modern leather-faced armchair with silver metal feet

2^{YR} UPHOLSTERY GUARANTEE

115^{KG} WEIGHT TOLERANCE USAGE

5^{YR} COMPONENT GUARANTEE

• Deep cushions and arms





	Seat Dimensions	Back Dimensions	RRP
MS1/BL // ARMCHAIR	D560 W510 H430	W535 H370	£693.00

FR: Low Fabric: Leather faced

OF0300 //

ARMCHAIR

FINISH вк

ICEBERG S	SOFA
-----------	------



FR: Low Fabric: Leather faced

MOONSTONE SOFA



£658.00

• A modern leather-faced 2 seater sofa with silver metal feet

FINISH

ВК

• Deep cushions and arms



	Seat Dimensions	Back Dimensions	RRP
MS2/DBL // SOFA	D570 W1100 H430	W1100 H375	£941.00

FR: Low Fabric: Leather faced

E&EO. All items are subject to VAT, where applicable.



2^{YR} UPHOLSTERY GUARANTEE





- A modern leather-faced armchair with silver metal feet
- Deep cushions and arms





2^{YR} UPHOLSTERY GUARANTEE



5^H HOURS USAGE



• A modern leather-faced 2 seater sofa with silver metal feet

• Deep cushions and arms



FACE ARMCHAIR



• KD for easy delivery

FA1/BL // ARMCHAIR

Overall Dimensions RRP D775 W785 H850 **£259.00**

FR: Low

Fabric: Leather look

FACE 2 SEATER SOFA



• KD for easy delivery

FA2/BL // SOFA

D775 W1305 H850 £310.00

Overall Dimensions RRP

FR: Low

Fabric: Leather look





358



FACE COFFEE TABLE



FATAB/BCH/BLK // COFFEE TABLE

Overall Dimensions RRP

FR: Low Fabric: Leather look

FABRIC FINISH

FABRIC FINISH

2^{YR} COMPONENT GUARANTEE

ВК

вк

E&EO. All items are subject to VAT, where applicable.



D610 W610 H390 £130.00



TANDEM 2 SEATER BENCH

5 ^{YR} COMPONENT GUARANTEE	2 ^{YR} UPHOLSTERY GUARANTEE	114 KG WEIGHT TOLERANCE	MADE TO ORDER	
GUARANTEE	GUARANTEE	TULERANCE	25 DAYS	



- Simple and stylish breakout seating
- Satin silver feet with felt pads
- Power socket option available, contact sales for details



FR: Subject to fabric selected Material: 100% Man-made

TANDEM LINK





- Simple and stylish breakout seating
- Satin silver feet with felt pads
- Power socket option not available


Overall Dimensions RRP TND02 // LINK

D430 W430 H450 £219.00 •

Unlimited Fabric Available

Please call for pricing





FABRIC FINISH

TUB ARMCHAIR



	Seat Dimensions	Back Dimensions	ккр
OF0101 // ARMCHAIR	D530 W500 H415	W550 H355	£303.00

FR: Med Fabric: 100% Man-made

TUB SOFA



Back Dimensions RRP

£549.00



FABRIC FINISHES

2^{YR} UPHOLSTERY GUARANTEE

• A stylish and comfortable armchair upholstered in fabric

• Plush cushioned back with stylish stitching detail

5^{YF}

115^{кд} WEIGHT TOLERANCE

5^H HOURS USAGE



• A comfortable and durable 2 seater sofa, ideal for any waiting area or break room

• Plush cushioned back with stylish stitching detail

TUB LEATHER LOOK ARMCHAIR



	Seat Dimensions	Back Dimensions	RRP
OF0201 // ARMCHAIR	D530 W500 H415	W550 H355	£303.00

FR: Med Fabric: Leather look

TUB LEATHER LOOK SOFA



OF0200 //			
SOFA	D520 W1100 H415	W550 H355	£549.00

FABRIC FINISHES СН RB

FR: Med Fabric: 100% Man-made

OF0100 // SOFA

Seat Dimensions

D520 W1100 H415 W550 H355







- A stylish and comfortable armchair upholstered in durable PU
- Plush cushioned back with stylish stitching detail





2^{YR} UPHOLSTERY GUARANTEE



5^H HOURS USAGE



- A comfortable and durable 2 seater PU sofa, ideal for any waiting area or break room
- Plush cushioned back with stylish stitching detail



TUB LUX ARMCHAIR METAL



TUB LUX ARMCHAIR WOOD



- Stylish tub armchair, available in 11 exciting colours
- Deep cushioned seat and back upholstered in PU
- Available in yellow, lime, cream, blue, brown, green, orange, pink, red, sky blue & black

FINISHES

2^{YR} UPHOLSTERY GUARANTEE

2^{YR}

B BR GN

вк

5⁺

HOURS USAGE

230^{KG}

WEIGHT TOLERANCE



	Seat Dimensions	Back Dimensions	RRP
OF2201WL // ARMCHAIR	D520 W500 H400	W600 H460	£330.00

FR: Med Fabric: Leather look

OF2201ML //

ARMCHAIR

TUB LUX SOFA METAL

Seat Dimensions

D520 W500 H400 W600 H460



Back Dimensions RRP

£567.00

Back Dimensions RRP

£330.00

• Stylish tub armchair, available in 11 exciting colours

- Deep cushioned seat and back upholstered in PU
- · Available in yellow, lime, cream, blue, brown, green, orange, pink, red, sky blue & black

FR: Med Fabric: Leather look

TUB LUX SOFA WOOD



	Seat Dimensions	Back Dimensions	RRP
OF2200WL //			
SOFA	D520 W1070 H400	W1070 H380	£567.00

OF2200WL // SOFA	D520 W1070 H400	W1070 H380



FR: Low Fabric: Leather faced

Seat Dimensions

D520 W1070 H400 W1070 H380

FR: Low Fabric: Leather faced

OF2200ML // SOFA

2^{YR} UPHOLSTERY GUARANTEE 2^{YF}





- Stylish tub armchair, available in 11 exciting colours
- Deep cushioned seat and back upholstered in PU
- Available in yellow, lime, cream, blue, brown, green, orange, pink, red, sky blue & black



- Stylish tub armchair, available in 11 exciting colours
- Deep cushioned seat and back upholstered in PU
- · Available in yellow, lime, cream, blue, brown, green, orange, pink, red, sky blue & black



NURSERY TUB CHAIRS

2 ^{YR}	2 ^{YR}	95 ^{KG}	5⁺
COMPONENT	UPHOLSTERY GUARANTEE	WEIGHT TOI FRANCE	HOURS
CONTRACTER	CONTRACTER	TOLLIGHTOL	00/102

JUNIOR WOOD TUB CHAIRS



Seat Dimensions

D410 W350 H270 W410 H260

Back Dimensions RRP

£171.00

- Available in yellow, lime, blue, brown, orange, pink, red, light blue & black
- A miniature version of the classic tub chair
- Perfect for libraries and breakout areas



	Seat Dimensions	Back Dimensions	RRP
OF2203IWL // JUNIOR WOOD TUB	D410 W350 H340	W410 H260	£196.00

FR: Med Fabric: Leather look

OF2203IML // NURSERY TUB

JUNIOR TUB CHAIRS



2 ^{YR}	2 ^{YR}	95 ^{KG}	5 ⁺	
COMPONENT GUARANTEE	UPHOLSTERY GUARANTEE	WEIGHT TOLERANCE	HOURS	



	Seat Dimensions	Back Dimensions	RRP
OF2203ML // JUNIOR TUB	D410 W350 H340	W410 H260	£196.00

- Available in yellow, lime, blue, brown, orange, pink, red, light blue & black
- A miniature version of the classic tub chair
- Perfect for libraries and breakout areas







366

2^{YR} 2^{YR} UPHOLSTERY GUARANTEE





- Available in yellow, lime, blue, brown, orange, pink, red, light blue & black
- A miniature version of the classic tub chair
- Perfect for libraries and breakout areas



// SOFT SEATING

FR: Med

Fabric: 100% Man-made

PEARL



2^{YR} UPHOLSTERY GUARANTEE 115^{KG} WEIGHT TOLERANCE

Available in grey, navy and mustard

5^{YR} COMPONENT GUARANTEE

 Seat Dimensions
 Back Dimensions
 RRP

 OF0704 // ARMCHAIR
 D540 W600 H435
 W600 H440
 £244.00

FABRIC FINISHES

5^{YR} COMPONENT GUARANTEE 2^{YR} UPHOLSTERY GUARANTEE 115^{KG} WEIGHT TOLERANCE 5^H HOURS USAGE



Available in grey, navy and mustard

RUBY



FR: Med Fabric: 100% Man-made







E&EO. All items are subject to VAT, where applicable.

368





Available in grey, navy, mustard and red



JUPLO SIDE CHAIR





• A sturdy wood-framed reception chair

Generously upholstered seat and back

Polished wood frame

2^{YR} COMPONENT GUARANTEE 2^{YR} UPHOLSTERY GUARANTEE 115^{KG} WEIGHT TOLERANCE USAGE

JUPLO SOFA



FR: Med Fabric: 100% Man-made

JUPLO ARMCHAIR







A sturdy wood-framed reception armchair

- Generously upholstered seat and back
- Polished wood frame

FR: Med Fabric: 100% Man-made Arms: Fixed



FR: Med Fabric: 100% Man-made Arms: Fixed



2^{YR} UPHOLSTERY GUARANTEE







- A sturdy wood-framed reception sofa
- Generously upholstered seat and back
- Polished wood frame



GLACIER



Duck E	Simensions inte	
H410 W610	H420 £222.00	
		H410 W610 H420 £222.00

Fully-upholstered modular reception chair

Generously upholstered seat and back, black plastic feet

2^{YR} UPHOLSTERY GUARANTEE

115^{KG} WEIGHT TOLERANCE

5^{YR} COMPONENT GUARANTEE





FR: Med Fabric: 100% Man-made FABRIC FINISHES

5 ^{YR}	2 ^{YR}	115 ^{KG}	8 ^H	
COMPONENT GUARANTEE	UPHOLSTERY GUARANTEE	WEIGHT TOLERANCE	HOURS USAGE	



Fabric: 100% Man-made

FR: Med

RUBIC



FABRIC FINISHES

FR: Med Fabric: 100% Man-made

FR: Med Fabric: 100% Man-made





- Square low table with light beech top and upholstered sides
- Ideal for use with Glacier chairs
- Black plastic feet for stability







8H HOURS USAGE

- A comfortable and durable waiting room chair
- Deep foam seat and back with black metal legs



EDUCATION

//19

-

Successful teaching rests on the premise that when it comes to learning, everything is always in a perpetual state of change. You need furniture that's going to support that, and you'll find it here.

CONTENTS

Nurture
Uni
Study
Titan One Piece
Titan 4-Leg
Titan Skid
Titan Teach & Move
Titan High Chair
Titan Stool
Titan Swivel

396	T-Bag
398	Link
400	KD Classroom Tables
402	Exam Desks & Folding Tables
404	IT Classroom Chairs
406	Lab Chairs
408	Teacher Furniture
410	Staffroom
411	Dining Hall Tables
412	Titan Accessories

1

NURTURE




Weight capacity: 115kg Storage: Stacks 4



ABOUT NURTURE

Nurture is a wooden range of contemporary classroom, stacking, canteen and conference chairs that aim to improve educational and public spaces through a connection with nature. This connection is proven to increase rates of learning, concentration and attendance by 25%. The range is crafted in the UK from layers of premium hardwood veneer, faced with hard wearing laminate and finished with Danish oil. It is also FSC tree tick approved which ensures the process of making this chair is environmentally appropriate.

		5 ^{YR} 8 ^H
	CLASSROOM STACKABL SAFE 4-LEG	E GUARANTEE HOURS USAGE
SWIVEL		
	Overall Dimensions	Seat Dimensions
T-NUR-SWIVEL	D560 W515 H875	D470 W470 H435 - 525
	TOP FINIS	HES // FRAME FINISHES
Weight capacity: 115kg Mechanism: Fixed	AC G	о ок // вк шн



UNI



T-UNI-4LEG

4-LEG

D620 W545 H840 D460 W465 H440

Weight capacity: 115kg Storage: Stacks 5

ΒK





D620 W545 H855

4 LEG WITH ARM

T-UNI-4LEGARM

Overall Dimensions Seat Dimensions D460 W465 H445

Weight capacity: 115kg Storage: Stacks 5 ВК





Overall Dimensions Seat Dimensions D620 W545 H860

D460 W465 H470 - 590

SEAT FINISHES // FRAME FINISHES

Weight capacity: 115kg

SWIVEL

T-UNI-SWIVEL



	CLASSROOM SAFE	STACKABLE	5 ^{yr} guarantee	8H HOURS USAGE
SKID				
T-UNI-SKID	Overall Dime		Seat Dimensio	
Weight capacity: 115kg Storage: Stacks 5	SEAT FINISHES	// FRAME FI GR Y		GR WH
HIGH				
T-UNI-HIGH	Overall Dime		Seat Dimensio D460 W465 H	
Weight capacity: 115kg Storage: Stacks 5	BK BL	GR Y		GR WH
SWIVEL + D-KIT	LA.			
	Overall Dime	nsions	Seat Dimensio	ns
T-UNI-SWIVEL+AC1080	D620 W545	H920	D460 W465 H	530 - 830
	SEAT FINISHES	// FRAME FI	NISHES	_

BK BL

вк

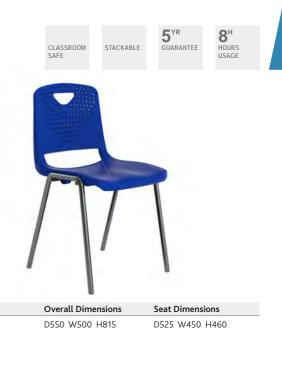


STUDYImage: Study of the second s

Weight capacity: 115kg Storage: Stacks 5

ABOUT STUDY

Study is a practical heavy-duty chair that is perfect for halls, canteens, meeting rooms and cafeterias. It has a breathable back, a tensile steel frame and a curved polypropylene shell. This chair is ideal when space is a priority as it stacks 5 high. Available in a variety of colours this is a stylish take on a regular multipurpose chair.



Weight capacity: 115kg Storage: Stacks 5

BLUE

T-STUDY

BK

BL







TITAN O	NE PIECE	ANTI- BACTERIAL AVAILABLE ON REQUEST	LUMBAR ANTI TILT SUPPORT	STACKABLE ULTRA STRONG	20 ^{YR} GUARANTEE 8 ^H HOURS USAGE	
				R		
SIZE 1 // AGES 3	- 4 Overall Dimensions	Seat Dimensions	SIZE 2 // AGES 4	- 6 Overall Dimensions	Seat Dimensions	
T1	D320 W360 H513	D279 W275 H260	T2	D343 W363 H563	D279 W275 H310	-
Weight capacity: 97kg Storage: Stacks 15	GN B R	Y CR	Weight capacity: 97kg Storage: Stacks 15	GN B R	Y CR	
	P					
SIZE 3 // AGES 6	- 8 Overall Dimensions	Seat Dimensions	SIZE 4 // AGES 8	- 11 Overall Dimensions	Seat Dimensions	
Т3	D384 W435 H600	D331 W340 H350	T4	D408 W435 H690	D331 W340 H380	-
Weight capacity: 107kg Storage: Stacks 15	GN B P CB C	R O Y L	Weight capacity: 107kg Storage: Stacks 15	GN B P CB C	R O Y L	
SIZE 5 // AGES 11	- 14		SIZE 6 // AGES 14	l+		
 T5	Overall Dimensions D486 W480 H799	Seat Dimensions D414 W370 H430	Т6	Overall Dimensions D510 W482 H829	Seat Dimensions D414 W370 H460	
	GN B P			GN B P		
Weight capacity: 115kg			Weight capacity: 158kg			
Storage: Stacks 15	СВ С ВК	GR BU MB	Storage: Stacks 15	СВ С ВК	GR BU MB	383





S	IZE	5	//	AC	GE	S	11	_	14

	NE PIECE	ANTL BACTERIAL AVAILABLE ON REQUEST	LUMBAR ANTI TILT SUPPORT	STACKABLE ULTRA STRONG	GUARANTEE 8 ^H HOURS USAGE	
1 // AGES 3 -			SIZE 2 // AGES 4			
	Overall Dimensions D320 W360 H513	Seat Dimensions D279 W275 H260	T2	Overall Dimensions D343 W363 H563	Seat Dimensions D279 W275 H310	
capacity: 97kg e: Stacks 15	GN B R	Y CR	Weight capacity: 97kg Storage: Stacks 15	GN B R	Y CR	
	R					
3 // AGES 6			SIZE 4 // AGES 8			
	Overall Dimensions D384 W435 H600	Seat Dimensions D331 W340 H350	Τ4	Overall Dimensions D408 W435 H690	Seat Dimensions D331 W340 H380	
: capacity: 107kg e: Stacks 15	GN B P CB C	R O Y L	Weight capacity: 107kg Storage: Stacks 15	GN B P CB C	R O Y L	
				P		
5 // AGES 11	- 14		SIZE 6 // AGES 14	ŀ+		
	Overall Dimensions D486 W480 H799	Seat Dimensions D414 W370 H430	Т6	Overall Dimensions D510 W482 H829	Seat Dimensions D414 W370 H460	
	GN B P	R O Y L		GN B P	R O Y L	
: capacity: 115kg 2: Stacks 15	СВ С ВК	GR BU MB	Weight capacity: 158kg Storage: Stacks 15	СВ С ВК	GR BU MB	383



TITAN 4-LEG



SIZE 2 // AGES 4			SIZE 3 // AGES 6		
	Overall Dimensions	Seat Dimensions		Overall Dimensions	Seat Dimensions
T12	D398 W438 H630	D320 W387 H350	T13	D398 W438 H670	D320 W387 H350
	GN B P	R O Y L		GN B P	R O Y L
Weight capacity: 95kg	св с		Weight capacity: 95kg	СВС	



SIZE 4 // AGES 8	- 11		SIZE 5 // AGES 11	- 14	
	Overall Dimensions	Seat Dimensions		Overall Dimensions	Seat Dimensions
T14	D416 W438 H700	D320 W387 H380	T15	D477 W497 H790	D406 W423 H430
	GN B P	R O Y L		GN B P	R O Y L
Weight capacity: 95kg	СВС	I	Weight capacity: 140kg	СВ С ВК	GR BU



SIZE 6 // AGES 14+

	Overall Dimensions			Seat Dimensions			
T16	D495 W497 H820			D406 W423 H460			
						_	
	GN	В	Р	R	0		L
Weight capacity: 140kg	СВ	С	BK	GR	BU		

CLASSROOM SAFE

LUMBAR SUPPORT	ANTI TILT	STACKABLE	ULTRA STRONG	5 ^{YR} GUARANTEE	8H HOURS USAGE	





TITAN SKID



SIZE 3 // AGES 6	- 8	
	Overall Dimensions	Seat Dimensions
T23	D368 W507 H660	D320 W387 H350
	GN B P	R O Y L
Weight capacity: 95kg	СВС	



SIZE 5 // AGES 11	- 14		SIZE 6 // AGES 14	+	
	Overall Dimensions	Seat Dimensions		Overall Dimensions	Seat Dimensions
T25	D456 W540 H806	D406 W423 H430	T26	D477 W540 H836	D406 W423 H460
	GN B P	R O Y L		GN B P	R O Y L
Weight capacity: 140kg	св с вк	GR BU	Weight capacity: 140kg	СВ С ВК	GR BU

LUMBAR SUPPORT	ANTI TILT	STACKABLE	ULTRA STRONG	5 ^{YR} GUARANTEE	8 H HOURS USAGE	
				l		

SIZE 4 // AGES 8 - 11

CLASSROOM SAFE

	Overall Dimer	Overall Dimensions			Dimens	ions	
T24	D386 W507 H	D386 W507 H700			D320 W387 H380		
	GN	P	D			Y	
	GN	В	Р	R	0	Y	Ľ
Weight capacity: 95kg	СВ	с					





TITAN TEACH & MOVE



TEACH // AGES 14+

	Overall Dimensions	Seat Dimensions		Overall Dimensions	Seat Dimensions
Т300	D900 W548 H845	D406 W423 H470	T301	D460 W475 H845	D406 W423 H470
Back dimensions: D403 H40 Tablet dimensions: D290/350 W548 H745 Storage dimensions: D330 W Weight capacity: 130kg		R O Y L	Back dimensions: W403 H40 Weight capacity: 130kg		R O Y L GR BU



MOVE // AGES 14+



TITAN HIGH CHAIR



SIZE 2 // AGES 4 -	- 6		SIZE 3 // AGES 6	- 8	
	Overall Dimensions	Seat Dimensions		Overall Dimensions	Seat Dimensions
Т59	D530 W550 H770	D406 W423 H395	Т60	D530 W550 H820	D406 W423 H445
	GN B P	R O Y L		GN B P	R O Y L
Weight capacity: 95kg	СВ С ВК	GR BU	Weight capacity: 95kg	СВ С ВК	GR BU



SIZE 4 // AGES 8	- 11		SIZE 5 // AGES 11	- 14	
	Overall Dimensions	Seat Dimensions		Overall Dimensions	Seat Dimensions
T61	D530 W550 H920	D406 W423 H560	T62	D530 W550 H970	D406 W423 H610
	GN B P	R O Y L		GN B P	R O Y L
Weight capacity: 95kg	СВ С ВК	GR BU	Weight capacity: 140kg	СВ С ВК	GR BU



SIZE 6 // AGES 14+

	Overall Dimensions			Seat Dimensions			
T63	D530 W550 H1020			D406 W423 H685			
	GN	В	Р	R	0	Y	L
Weight capacity: 140kg	СВ	с	ВК	GR	BU		









TITAN STOOL



SIZE 2 // AGES 4	- 6		SIZE 3 // AGES 6	- 8	
	Overall Dimensions	Seat Dimensions		Overall Dimensions	Seat Dimensions
Т89	D530 W550 H445	D361 W365 H395	Т90	D530 W550 H495	D361 W365 H445
	GNB	P R O L		GN B	P R O L
Weight capacity: 97kg	СВС	BK GR	Weight capacity: 97kg	СВС	BK GR



SIZE 4 // AGES 8 -	11		SIZE 5 // AGES 11	- 14	
	Overall Dimensions	Seat Dimensions		Overall Dimensions	Seat Dimensions
T91	D530 W550 H600	D361 W365 H560	Т92	D530 W550 H650	D361 W365 H610
	GN B	P R O L		GNB	P R O L
Weight capacity: 97kg	СВС	BK GR	Weight capacity: 107kg	СВС	BK GR



SIZE 6 // AGES 14+

	Overall Dim	ension	s	Seat I	Dimens	ions	
Т93	D530 W550 H725			D361 W365 H685			
		GN	В	Р	R	0	L
Weight capacity: 107kg		СВ	с	ВК	GR		







TITAN SWIVEL



JUNIOR SWIVEL	// AGES 6 - 11		SENIOR SWIVEL	// AGES 11+	
	Overall Dimensions	Seat Dimensions		Overall Dimensions	Seat Dimensions
Т30	D600 W600 H765 - 820	D320 W387 H365 - 435	Т35	D600 W600 H845 - 930	D406 W423 H435 - 525
	GN B P	R O Y L		GN B P	R O Y L
Base diameter: 600 Weight capacity: 97kg	СВС		Base diameter: 600 Weight capacity: 107kg	св с вк	GR BU



- - -				
/ AGES 6 - 11		SENIOR SWIVEL	// AGES 11+	
Overall Dimensions	Seat Dimensions		Overall Dimensions	Seat Dimensions
D600 W600 H445 - 500	D390 W420 H405 - 475	Т33	D600 W600 H505 - 605	D414 W420 H465 - 555
GN B	P R O L		GN B	P R O L
СВС	BK GR	Base diameter: 600 Weight capacity: 97kg	СВС	BK GR
	AGES 6 - 11 Overall Dimensions D600 W600 H445 - 500 GN B	Overall Dimensions Seat Dimensions D600 W600 H445 - 500 D390 W420 H405 - 475 CN B P R L	/ AGES 6 - 11 SENIOR SWIVEL / Overall Dimensions Seat Dimensions D600 W600 H445 - 500 D390 W420 H405 - 475 GN B P R CB C BK GR Base diameter: 600	Overall Dimensions Seat Dimensions Sext Dimensions Overall Dimensions D600 W600 H445 - 500 D390 W420 H405 - 475 T33 D600 W600 H505 - 605 GN B P R O L GN C BK GR Base diameter: 600 CB C

Available Options for Titan Swivel

Black base and gas lif

Glides



CLASSROOM	
SAFE	

LUMBAR SUPPORT

HEIGHT ADJUSTABLE

PORTABLE





// NOTE: Shown with optional glides





T BAG

Wipe clean coverNo liner15 cuft polybead filling





FLOOR

Overall Dimensions T-BAG-FLOOR W680 H680

Easily removed machine washable cover1.5 cuft polybead filling





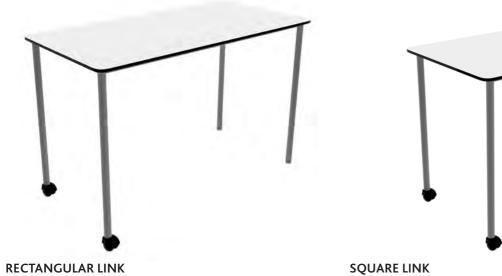
CLASSROOM SAFE

2^{YR} GUARANTEE 8^H HOURS USAGE

ΒК

- Easily removed wipe clean or dry clean cover3.5 cuft polybead filling

LINK



K



CORNER LINK

Overall Dimensions D800 W1100 H760

T-LINK-1260 Number of wheels: 2 Overall Dimensions
D600 W1200 H760

T-LINK-8060 Number of wheels: 2




12^{MM} TOP THICKNESS

5^{YI}

T-LINK-11172

Number of wheels: 1



- Solid core 12mm laminate
- Create collaborative learning spaces
- Mobile

TOP FINISH // FRAME FINISH



KD CLASSROOM TABLES





760 PU EDGE RECTANGULAR TABLE

T-TABLE-1276

D600 W1200 H760 T-TABLE-6076

Overall Dimensions

760 PU EDGE SQUARE TABLE

TOP FINISHES // FRAME FINISH





25

710 PU EDGE RECTANGULAR TABLE

T-TABLE-1271

Overall Dimensions D600 W1200 H710

- KD design
 Metal to metal fixings for strength
 PU moulded edge






710 PU EDGE SQUARE TABLE

T-TABLE-6071

Overall Dimensions D600 W600 H710



EXAM DESKS & FOLDING TABL



EXAM DESK **Overall Dimensions**

T10

D600 W600 H710

Graffiti proof wipe clean injection moulded polypropylene top with pen groove with ultra-strong 22mm diameter Black EPC folding frame





EXAM DESK TROLLEY

TCEDT-20T

D1225 W660 H1150

Overall Dimensions

Capacity: 20 exam desks



LIGHTWEIGHT FOLDING TABLE

Overall Dimensions
D685 W1220 H698
D685 W1520 H698
D685 W1830 H698

Lightweight, strong and durable
Can be used individually or together to form various configurations
Wipe clean

LES	CLASSROOM SAFE	STABLE BASE	EASY CLEAN	ULTRA STRONG	2 ^{YR} GUARANTEE
	T			-	



MDF EXAM DESK

Overall Dimensions
D600 W600 H720
D600 W600 H720


18mm thick Beech laminate MDF with pen groove, 22mm diameter Black EPC frame with integral safety bar to assist safer folding and storage



EXAM DESK TROLLEY

	Overall Dimensions
Т10-Т	D1267 W600 H473

Capacity: 40 exam desks



IT CLASSROOM CHAIRS



MID BACK

CH0709

 Seat Dimensions
 Back Dimensions

 D445 W460 H490 - 620
 D435 H410

FR: Med Fabric: 100% Man-made Mechanism: Fixed back





ANTI TAMPER Seat Dimensions

CH0702

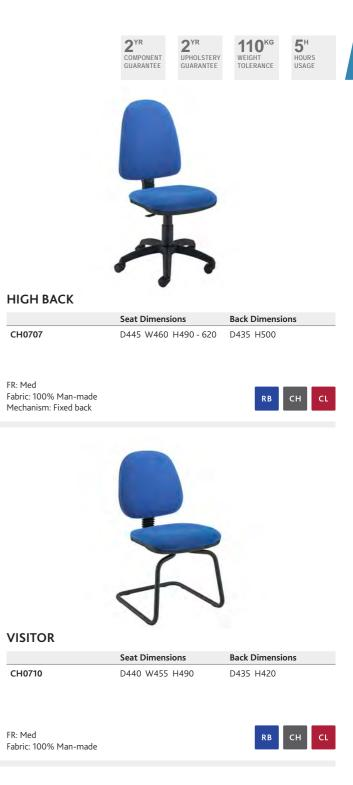
 Seat Dimensions
 Back Dimensions

 D445 W460 H490 - 620
 D435 H410

FR: Med Fabric: 100% Man-made Mechanism: Fixed back







LAB CHAIRS



ZOOM MB FIXED D-KIT

	Seat Dimensions	Back Dimensions			
CH0709 + AC1014	D445 W460 H730 - 870	D435 H410			
FR: Med					

Weight capacity: 110kg Usage: 5hr

Fabric: 100% Man-made Mechanism: Fixed back Guarantee: 2yr RB CH CL



CONCEPT MB FIXED D-KIT

	Seat Dimensions	Back Dimensions		
CH0803 + AC1014	D475 W470 H705 - 835	D420 H400		

FR: Med Fabric: 100% Man-made Mechanism: PCB Weight capacity: 115kg Guarantee: 5yr Usage: 8hr RB СН





ZOOM MB ADJUSTABLE D-KIT

	Seat Dimensions	Back Dimensions		
CH0709 + AC1042	D445 W460 H610 - 865	D435 H410		
ED. Mod				

FR: Med Fabric: 100% Man-made Mechanism: Fixed back Guarantee: 2yr

Weight capacity: 110kg Usage: 5hr






CONCEPT MB ADJUSTABLE D-KIT

	Seat Dimensions	Back Dimensions		
CH0803 + AC1042	D475 W470 H585 - 830	D420 H400		

FR: Med Fabric: 100% Man-made Mechanism: PCB Guarantee: 5yr

Weight capacity: 115kg Usage: 8hr





TEACHER FURNITURE



SINGLE LEVE	R
	Seat Dimensions Back Dimensions
CH2804	D440 W460 H485 - 615 W450 H490
FR: Med Fabric: 100%	PU FINISH // FABRIC FINISHES
Man-made Mechanism: Fixed	PU // RB CH CL BK GN RD



SINGLE DESK & 3 DRAWER PEDESTAL

	Dimensions		RRP		Dimensions		ons	RRP	
	W	D	н			W	D	н	
EF1275REC3DP	1200	750	730	£252.00	EF1575REC5DP	1500	750	730	£352.00
EF1575REC3DP	1500	750	730	£282.00	EF1875REC5DP	1800	750	730	£382.00
EF1875REC3DP	1800	750	730	£282.00					
			BE BAVARIAN BEECH	OK WH sorano oak white				BE BAVARIAN BEECH	OK SORANO OAK



HIGH BACK



SINGLE DESK & 5 DRAWER PEDESTALS

// EDUCATION

EDUCATION				5 ^{YR} 2 ^{YR}	115 ^{KG} 8 ^H
STAFFR	ООМ			COMPONENT GUARANTEE	ERY WEIGHT HOURS
GLACIER			GLACIER ARM		
OF0601	Seat Dimensions D470 W610 H410	Back Dimensions W610 H420	OF0602 (sold as singles)	Dimensions D650 W100 H600	
FR: Med Fabric: 100% Man-mad	de	RB CH CL	FR: Med Fabric: 100% Man-made		RB CH
					7
GLACIER TABLE			RUBIC		
	Dimensions			Seat Dimensions	Back Dimensions
OF0603	D620 W620 H370		OF0307	D550 W530 H430	W530 H390

DINING HALL TABLES



RECTANGULAR

	D	Dimensions		RRP			Dimensi	RRP	
	W	D	н			W	D	н	
OMPT1280REC	1200	800	730	£134.00	OMPT1680TRAP	1600	692	730	£254.00
OMPT1680REC	1600	800	730	£144.00					
OMPT1880REC	1800	800	730	£150.00					
	BE NO	DW	GO	MA WH		BE NO	DW	GO	MA WH



	W	D	н	
OMPT1680SEMI	1600	800	730	£254.00

FR: Med Fabric: 100% Man-made RB CH CL



RB CH CL



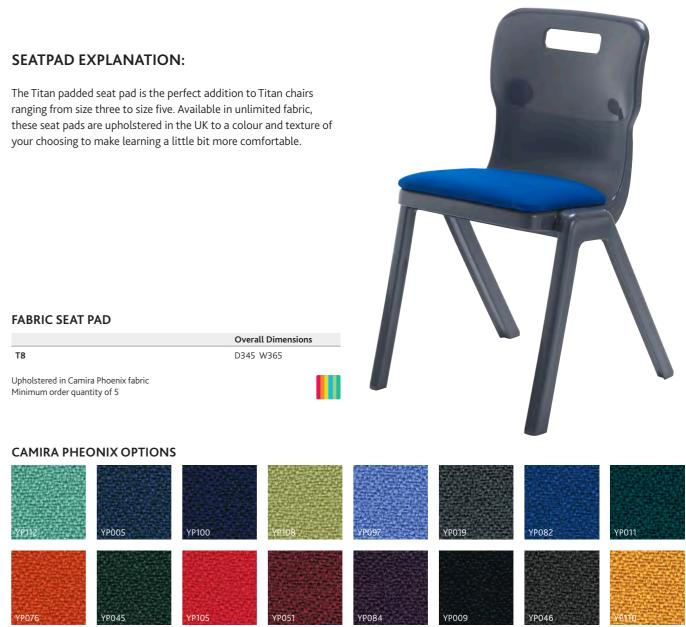


TRAPEZOIDAL



TITAN ACCESSORIES

	Overall Dimensions
8	D345 W365
pholstered in Camira Phoenix fabric	







TROLLEY

T40

Overall Dimensions D480 W650 H1158

TCEDT-20T

Capacity: 15 chairs

В

Capacity: 20 exam desks





EXAM DESK TROLLEY **Overall Dimensions** D1225 W660 H1150

EXAM DESK TROLLEY

T10-T

Capacity: 40 exam desks

Overall Dimensions D1267 W600 H473

FABRIC BAND GUIDE



Where you see the adjacent icon, the product is available upholstered to your exact specification. Choose multiple on-trend finishes to match your market place or corporate colour scheme, or simply something different to

brighten up your business environment.

MANUFACTURER	MATERIAL NAME	1	2	3	4	5	6	LEATHER	WOOL CONTENT %AGE	CRIB FIRE RATING	APPLICATION
Chieftain	Trimcell Classic		•						0	LOW HAZARD	TASK & SS
Chieftain	Trimcell Legend			•					0	LOW HAZARD	TASK & SS
Chieftain	Carino			•					0	CRIB 5	TASK & SS
Chieftain	Just Colour			•					0	CRIB 7	TASK & SS
Chieftain	Just Patterns			•					0	CRIB 5	TASK & SS
Chieftain	Lionella				•				0	CRIB 5	TASK & SS
Chieftain	Casco				•				0	CRIB 5	TASK & SS
Chieftain	Cube				•				0	CRIB 5	TASK & SS
Chieftain	Marquis				•				0	CRIB 5	TASK & SS
Chieftain	Riviera				•				0	CRIB 5	TASK & SS
Chieftain	Self Colour				•				0	CRIB 5	TASK & SS
Chieftain	Traditional				•				0	CRIB 5	TASK & SS
Chieftain	Universal				•				0	CRIB 5	TASK & SS
Chieftain	Multistretch					•			0	CRIB 5	TASK & SS
Agua	Libra	•							0	CRIB 5	TASK & SS
Agua	Paint Pot		•						0	CRIB 5	TASK & SS
Agua	Taurus collection			•					0	CRIB 5	TASK & SS
Agua	Parody			•					0	CRIB 5	TASK & SS
Agua	Nova			•					0	CRIB 5	TASK & SS
Agua	Cashmir			•					0	CRIB 5	TASK & SS
	Funisoft PU			-	•				0	CRIB 5	TASK & SS
Agua Camira	Cara	•			•				0	LOW HAZARD	SCREENS
Camira	Phoenix	•							0	LOW HAZARD	TASK
Camira	Citadel	•							0	LOW HAZARD	TASK
		•							0		
Camira	Rivet									LOW HAZARD	TASK & SS
Camira	Era	•							0	LOW HAZARD	TASK & SS
Camira	Advantage	•							30	LOW HAZARD	TASK
Camira	Gravity	•							0	CRIB 5	TASK & SS
Camira	Lucia	•							0	LOW HAZARD	SCREENS
Camira	Sonus	•							0	BS 476 PT.7 C.1	SCREENS
Camira	Manhattan	•							0	LOW HAZARD	TASK
Camira	Racer	•							0	BS 476 PT.7 C.1	SCREENS
Camira	L2	•							0	BS 476 PT.7 C.1	SCREENS
Camira	Xtreme			•					0	CRIB 5	TASK
Camira	Canopy		•						0	LOW HAZARD	TASK & SS
Camira	Sprint		•						0	LOW HAZARD	TASK & SS
Camira	Chateau		•						0	LOW HAZARD	TASK
Camira	Velocity			•					0	LOW HAZARD	TASK & SS
Camira	Vita			•					0	CRIB 5	TASK & SS
Camira	Urban			•					0	CRIB 5	TASK
Camira	X2			•					0	CRIB 5	TASK & SS
Camira	Main Line Plus			•					67	CRIB 5	TASK & SS
Camira	Aspect			•					0	CRIB 5	TASK & SS
Camira	Main Line Flax				•				70	CRIB 5	TASK & SS
Camira	Halcyon - Linden				•				0	CRIB 5	TASK & SS
Camira	Honeycomb				•				0	CRIB 5	TASK & SS
Camira	Nexus				•				0	LOW HAZARD	SCREENS
Camira	Blazer Lite				•				100	BS 476 PT.7 C.1	SCREENS
Camira	Halcyon - Cedar					•			0	CRIB 5	TASK & SS
Camira	Halcyon - Poplar					•			0	CRIB 5	TASK & SS
Camira	Halcyon - Aspen					•			0	CRIB 5	TASK & SS
Camira	Halcyon - Blossom					•			0	CRIB 5	TASK & SS
Camira	Hi-Tech					•			29	LOW HAZARD	TASK & SS
										20111112/112	

MANUFACTURER	MATERIAL NAME	1	2	3	4	5	6	LEATHER	WOOL CONTENT %AGE	CRIB FIRE RATING	APPLICATION
Camira	Synergy					•			95	CRIB 5*	TASK & SS
Camira	Hemp					•			60	CRIB 5	TASK & SS
Camira	24/7 +					•			33	CRIB 5	TASK & SS
Camira	24/7 Flax					•			30	CRIB 5	TASK
Camira	Landscape Balance/Contact					•			95	CRIB 5*	TASK & SS
Camira	Intervene Plain/Texture					•			0	CRIB 5	TASK & SS
Camira	Blazer					•			100	CRIB 5*	TASK & SS
Camira	Marvel					•			0	CRIB 5	TASK & SS
Camira	Aquarius					•			100	CRIB 5*	TASK & SS
Camira	Oxygen					•			90	CRIB 5*	TASK
Camira	Silk					•			67	CRIB 5	TASK & SS
Camira	Track					•			0	CRIB 5	TASK & SS
Camira	Synergy 170					•			95	LOW HAZARD	SCREEN
Camira	Hebden					•			60	CRIB 5	TASK & SS
Camira	Main Line Flax Stripe					•			70	CRIB 5	TASK & SS
Camira	Trail					•			0	CRIB 5	TASK & SS
Camira	Individuo						•		95	CRIB 5*	TASK & SS
Camira	Stripes						•		95	CRIB 5	TASK & SS
Camira	Craggan						•		100	CRIB 5	TASK & SS
Camira	Code						•		85	CRIB 5*	TASK & SS
Camira	Century						•		77	CRIB 5	TASK & SS
CrestJTM	Contempo							•	0	CRIB 5	TASK & SS
CrestJTM	Shelly							•	0	CRIB 5	TASK & SS
CrestJTM	Vele							•	0	CRIB 5	TASK & SS
CrestJTM	Cambridge							•	0	CRIB 5	TASK & SS
CrestJTM	Colorado							•	0	CRIB 5	TASK & SS
Yarwood	Dollaro (vinyl)			•					0	CRIB 5	TASK & SS
Yarwood	Aneurin (vinyl)				•				0	CRIB 5	TASK & SS
Yarwood	Ascot (vinyl)				•				0	CRIB 5	TASK & SS
Yarwood	Churchill (vinyl)					•			0	CRIB 5	TASK & SS
Yarwood	Camden							•	0	CRIB 5	TASK & SS
Yarwood	Style							•	0	CRIB 5	TASK & SS
Yarwood	Hammersmith							•	0	CRIB 5	TASK & SS
Yarwood	Capri							•	0	CRIB 5	TASK & SS
Yarwood	Mustang							•	0	CRIB 5	TASK & SS

PLEASE NOTE: FABRIC BANDINGS - Should your fabric of choice not be listed please contact our sales teams who will be happy to assist. The above is FABRIC BANDINGS - Should your fabric of choice not be listed please contact our sales teams who will be happy to assist. The abo intended as a guide only. Please ensure you check the suitability of your selected fabric for its application prior to ordering. LEATHER - All leather fabrics are priced on application. FABRIC SWATCHES - We recommend that your final fabric selection is made based on a physical swatch only. Please note colour accuracy of printed fabric swatches is not guaranteed and is intended as a guide only.

PLEASE NOTE: FABRIC BANDINGS - Should your fabric of choice not be listed please contact our sales teams who will be happy to assist. The above is FABRIC BANDINGS - Should your fabric of choice not be listed please contact our sales teams who will be happy to assist. The abr intended as a guide only. Please ensure you check the suitability of your selected fabric for its application prior to ordering. LEATHER - All leather fabrics are priced on application. FABRIC SWATCHES - We recommend that your final fabric selection is made based on a physical swatch only. Please note colour accuracy of printed fabric swatches is not guaranteed and is intended as a guide only.

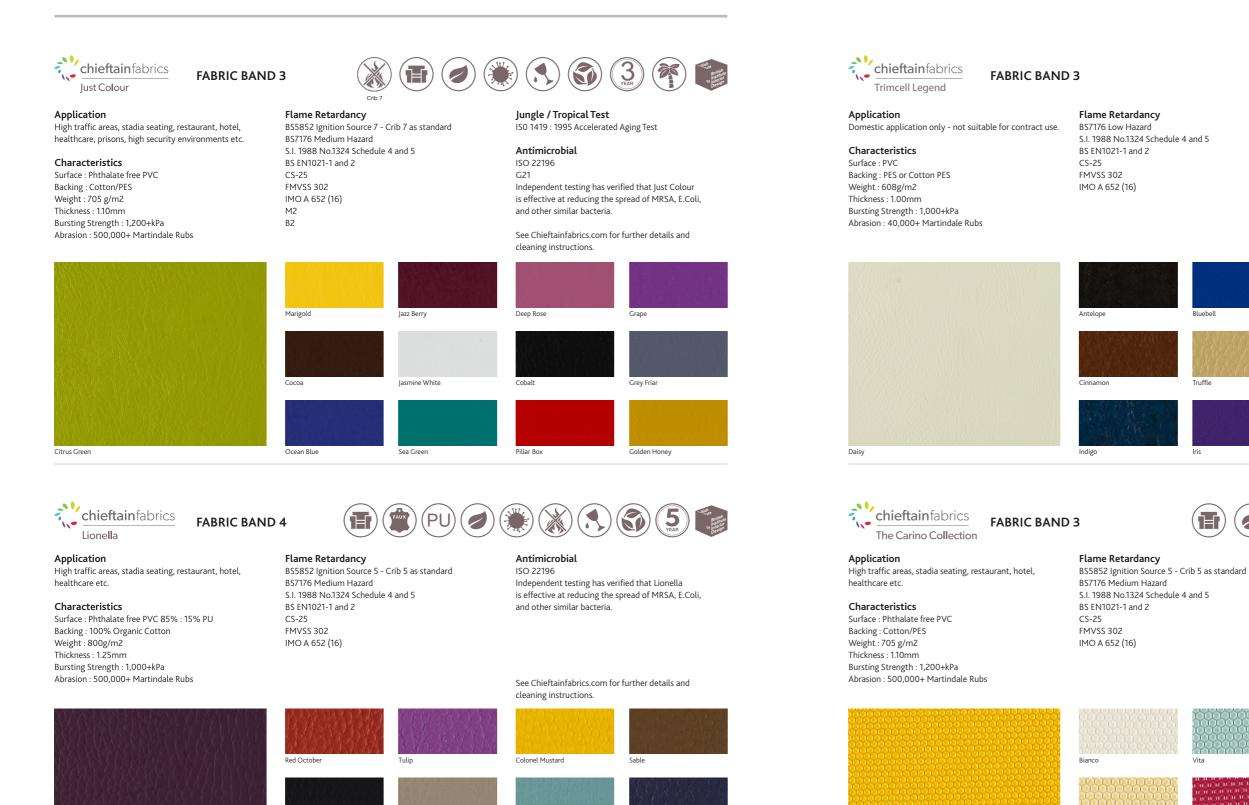
Featured swatches in following fabric brand pages

* WHEN TREATED



Chieftain Fabrics are experts in vinyl upholstery. It is their only focus and they believe that for this reason, they are the best at what they do. Chieftain specialise in the design and production of high quality performance fabric and contract upholstery, and have done for over 60 years. With their unique mix of specialist expertise, innovative R&D and advanced materials, they produce an inherently better fabric.

Chieftain are constantly striving to keep up with ever changing technologies and have the only fabric that has passed both the Tropical test and Crib 7.



Deep Sea

Liquer

Aubergine

Black Velve

Winter Green

Dusk Grey

Old Gold

Airforce

Blood Orange



See Chieftainfabrics.com for further details and cleaning instructions.





Antimicrobial

ISO 22196 Independent testing has verified that Carino is effective at reducing the spread of MRSA, E.Coli, and other similar bacteria.

See Chieftainfabrics.com for further details and cleaning instructions.











Camira have been weaving the fabric of the world for decades. They produce fabrics for spaces and places, from offices to schools, trains to buses, and shops to hospitals. Camira manufacture over 8 million metres of fabric a year so you're sure to have touched upon their fabrics either at work, at play or on the move. From their manufacturing plant, registered to ISO 9001 and 14001 standards, they make 8 million metres of fabric a year meeting international flammability regulations, celebrating colour, design, technical and environmental innovation.

CAMIRA MAIN LINE FLAX - FABRIC BAND 4

Composition 70% Virgin Wool, 30% Flax

Enviromental Rapidly renewable and compostable.

Abrasion Resistance Heavy duty / 10 year guarantee Independently certified to ≥50,000 Martindale cycles

Flammability EN 1021 - 1 (cigarette) EN 1021 - 2 (match) BS 7176 Low Hazard BS 5852 Ignition Source 5 BS 7176 Medium Hazard BS 5867-2 Type B Curtains & Drapes UNI 9175 Classe 1 IM ÖNORM B 3825 & A 3800-1

Note: Flammability performance is dependent on components used.

Light Fastness 5 (ISO 105 - B02)

Light Fastness

6 (ISO 105 - B02)

Fastness to Rubbing

Wet: 4, Dry: 4 (ISO 105 - X12)

See Camirafabrics.com for further details and

FGI 48

Fastness to Rubbing Wet: 3, Dry: 4 (ISO 105 - x12)

See Camirafabrics.com for further details and cleaning instructions.



CAMIRA RIVET - FABRIC BAND 1

Composition 100% Repreve Recycled Polyester. REPREVE® Unifi, Inc.

MLF 05

Environmental Made from 100% post-consumer recycled polyester.

Weight 280g/m2 ±5% (390g/lin.m +/-5%) Independently certified to ≥80,000 Martindale cycles Flammability

EN 1021 - 1 (cigarette) EN 1021 - 2 (match) BS 7176 Low Hazard

Abrasion Resistance

Heavy duty / 10 year guarantee

Note: Flammability performance is dependent on components used.

FGL 13

cleaning instructions EGL 08 EGL 21 EGL 24 FGL 10 EGL 32 EGL 33

FGL 36

FGL 12

FGL 09

FGL 04

CAMIRA SYNERGY - FABRIC BAND 5

Composition 95% Virgin Wool, 5% Polyamide. Non metallic dyestuffs


Weight 400g/m2 ±5% (560g/lin.m ±5%)

Abrasion Resistance Heavy duty / 10 year guarantee Independently certified to ≥100,000

Flammability EN 1021 - 1 (cigarette)

EN 1021 - 2 (match) BS 7176 Low Hazard UNI 9175 Classe 1 IM NF D 60-013 ÖNORM B 3825 & A 3800-1

Martindale cycles



Source 5 when FR treated


CAMIRA XTREME - FABRIC BAND 3

Composition 100% Recycled Flame Retardant Polyester Non metallic dyestuffs

LDS 18

Environmental Made from 100% recycled polyester Certified to the EU Ecolabel

Weight 310g/m2 ±5% (435g/lin.m ±5%)



Abrasion Resistance Heavy duty / 10 year guarantee Independently certified to ≥100,00 Martindale cycles

Flammability

EN 1021 - 1 (cigarette) EN 1021 - 2 (match) BS 7176 Low Hazard BS 5852 Ignition Source 5 BS 7176 Medium Hazard DIN 4102 B1

FGL 03

Light Fastness 5 (ISO 105 - B02)

cleaning instructions

Fastness to Rubbing

Wet:4 Dry:4 (ISO 105 - X12) Cleaning Vacuum regularly. Professionally dry clean or wipe clean with a damp cloth.

See Camirafabrics.com for further details and

Optional: Please specify when ordering: BS 5852 Ignition

BS 7176 Medium Hazard when FR

LDS 62 LDS 66 LDS 82 LDS 86 LDS 87 LDS 88

YS 157

YS 168

YS 174

UNI 8456 & UNI 9174 Classe 1 NF D 60-013

Note: Flammability performance is dependent on components used.

Light Fastness 6 (ISO 105 - B02)

Fastness to Rubbing Wet:4, Dry:4 (ISO 105 - x12)

See Camirafabrics.com for further details and cleaning instructions.







YS 084





YS 009

FINISHES & COLOURS

Our finishes are designed for ease of coordination and use, abundance of choice and thoughtfulness to the environment. The offering consists of a wide selection of textiles, paints, decors, veneer finishes, glass, acrylic, metals, and plastics.

On these pages we have listed some of our most popular MFC and Steel finishes to assist you in choosing the right finishes for your project.

PICNIC AND PLATEAU MEETING TABLE FINISHES



White

STOCKED MFC COLOUR RANGES

Ranges Height Adjustable Desking, Bench Desking, Desking, Meeting Tables & Wooden Storage





Care & Maintenance

lead to changes in the gloss level and/or scratching of the material.

Dark Walnut	White

Due to its resistant, hygienic and dense surface, these Laminates do not require any special form of care. The surface

is generally easy to clean. Do not use sanitary cleaners or detergents with abrasive components, as such cleaners may

LEG FINISHES






PROJECT RANGE MFC FINISHES

Ranges Project, Storage & Meeting Tables

Care & Maintenance

Due to its resistant, hygienic and dense surface, these Laminates do not require any special form of care. The surface is generally easy to clean. Do not use sanitary cleaners or detergents with abrasive components, as such cleaners may lead to changes in the gloss level and/or scratching of the material.



LEG FINISHES







Grey

TALOS STEEL COLOURS

Ranges Talos

Silver RAL9006

Ranges

Anthracite

Picnic & Plateau


Care & Maintenance dust, salt and other deposits.

White

BISLEY STEEL COLOURS

Ranges Bisley Steel Storage


Care & Maintenance dust, salt and other deposits.





Due to its resistant, hygienic and dense surface, these Laminates do not require any special form of care. The surface is generally easy to clean. Do not use sanitary cleaners or detergents with abrasive components, as such cleaners may lead to changes in the gloss level and/or scratching of the material.

Carefully remove any loose surface deposits with a wet sponge. Use a soft brush (non abrasive) and a dilute solution of a mild detergent, eg, pH-neutral liquid hand dishwashing detergent in warm water (DO NOT use solvents) to remove



Carefully remove any loose surface deposits with a wet sponge. Use a soft brush (non abrasive) and a dilute solution of a mild detergent, eg, pH-neutral liquid hand dishwashing detergent in warm water (DO NOT use solvents) to remove

1300 Aztec West, Park Avenue, Aztec West, Bristol, BS32 4RX, United Kingdom

t:+44(0)1454207360 f:+44(0)1454207367 e:info@tcoffice.co.uk w:www.tcoffice.co.uk

