

AT HOOD SEATING, WE ARE PASSIONATE **WE DEVELOP** PERFORMANCE **FING SOLUTIONS** ΓO BRING YOU A **UNIQUE COLLECTION** OF WORLD-CLASS **ERGONOMIC TASK** AND VISITOR CHAIRS.



i29 PHILOSOPHY

# WE HAD A VISION...

TO CREATE SIMPLE-TO-USE **ERGONOMIC CHAIRS** THAT WOULD FIT EVERYBODY, **EVERYWHERE. RESOURCES ARE** PRECIOUS, SO A SUSTAINABLE, **LONG-LIFE DESIGN WAS ESSENTIAL WHILST OFFERING** AFFORDABILITY FOR ALL. AT HOOD, WE DELIVER OUR **RANGE OF UNIQUE CHAIRS QUICKLY TO OUR RESPECTED DEALER NETWORK WITH A PERSONAL SERVICE AND COMMITMENT TO LONG-TERM** RELATIONSHIPS.



## **129 PERFORMANCE SEATING**

ERGO-REVOLUTION
WITH ITS PATENTED
LUMBAR AND PELVIC
SUPPORT SYSTEM AND
INTUITIVE CONTROLS,
USERS OF ANY SIZE AND
SHAPE GET THE RIGHT
SUPPORT AND DYNAMIC
MOVEMENT FROM THE
MOMENT THEY SIT IN THE
i29 CHAIR.



#### Packed full of features the i29 offers a range of frame finishes and options, allowing you to customise the chair to your own style.

The i29 boasts one of the most intuitive mechanisms on the market. With three easy-to use pictorial controls on the right-hand side operating seat height, seat depth and advanced dynamic movement, the mechanism can also be locked at any angle. This works like a knee tilt mechanism with the first articulation at the underside of the thighs and the second point under your sitting bones (ischial tuberosities), delivering constant support in active mode and reducing the pressure on the underside of the user's thighs.

The extendable direct tension control adjusts the resistance of the chair to comfortably balance users weighing from 8 to 23.5 stone.

Our fully patented floating lumbar support automatically moves with you when in dynamic mode, giving continuous lumbar support. The chair's split back is designed to deliver independent upper back support as well as ensuring the patented lumbar system protects the lower regions – keeping the user's pelvis


rotated. The back can easily be height adjusted for each user's anthropometic measurements by releasing two buttons on the back of the chair.

The i29 is fitted with an aluminium five-star base as standard. The chair can be also be enhanced with optional features. Two different styles of optional headrests are available and may be retro-fitted – the Executive headrest is ideal for 24/7 use and managerial areas, and the Ergonomic headrest provides more adjustment.

The 4D multifunctional arms incorporate three buttons to increase armrest length, width and height which can be locked in position. The angle of the armpads can also be adjusted to suit. If customers prefer their chair to have no arms the i29's can be removed easily leaving the design uncompromised and safe for users. Another useful option is a coat hanger which can be attachment to the back of the chair keeping jackets and coats uncrumpled and safely off the floor.



SIT DOWN | STAND OUT
56 TEXTILE OPTIONS
MULTI-FUNCTIONAL ARMS
TWO HEADRESTS
COAT HANGER
CHOICE OF FRAME FINISHES
OPTIONAL INTEGRATED LEGREST



**i29** FEATURES

**ERGO-ENGINEERED** THE 129 HAS BEEN DESIGNED TO CONTINUOUSLY SUPPORT THE HUMAN BODY AND **ENCOURAGE DYNAMIC** MOVEMENT WITHOUT COMPROMISING STYLE. **129 PROVIDES SUPERB ERGONOMIC SUPPORT AND** DELIVERS COMFORT TO THE A RANGE OF ANTHROPOMETRIC **BODY TYPES IN A WIDE RANGE** OF POSITIONS, MAKING IT THE IDEAL SITTING SOLUTION **FOR A VARIETY OF TASKS** AND ENVIRONMENTS.



The i29's dual spring mech delivers infinite tilt-lock positions and its floating lumbar provides superb lower-back support.

### **FEATURES**

- A Optional headrests with height and angle adjustment (can be retro-fitted).
- **B** Upper back designed for great thoracic support.
- C Aluminium height-adjustable backrest locking in three positions.
- **D** Floating lumbar and pelvic supporting lower back.
- **E** Intuitive, pictorial three lever control to activate seat height, seat slide and dynamic movement, allowing users infinite lock positions.
- **F** Extendable direct tension control.
- G Alloy mechanism finishes.
- H Dual pivot mechanism.
- I Rounded waterfall seat front.
- J Multifunctional armrests with soft touch pads.
- K Aluminium five-star base as standard.



## **OPTIONS**

White frame.

Coat hanger.

Integrated legrest.

Mesh or foam upholstery option for seat.

Ergonomic (height & angle) or wider executive (height-adjustable) headrests.

### CERTIFIED 5459

BS 5459-2:2000+A2:2008 Specification for performance requirements and tests for office furniture. Office pedestal seating for use by persons weighing up to 150kg and for use up to 24 hours a day.

# i29 SPEC

## MODELS



WITHOUT HEADREST
Shown with mesh seat and 4D arms



WITH ERGONOMIC HEADREST Shown with fabric seat and 4D arms



WITH EXECUTIVE HEADREST
Shown with mesh seat and 4D arms

## **OPTIONS**



**ERGONOMIC HEADREST**Height and tilt adjustment



**EXECUTIVE HEADREST**Height adjustment



**MESH SEAT**In a choice of Hood meshes



**UPHOLSTERED CUSHION SEAT**Fabric or leather



**COAT HANGER** Retro-fittable

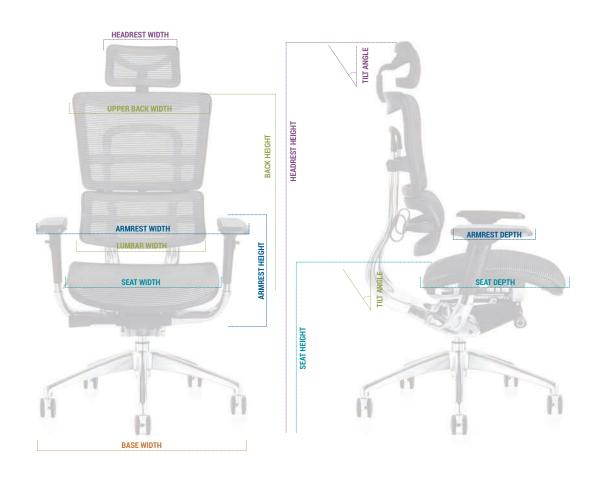


INTEGRATED LEGREST



**OTTOMAN** Separate legrest

# **i29** DIMENSIONS



### DESIGNED TO ADJUST TO MOST ANTHROPOMETRIC MEASUREMENTS

ERGONOMIC HEADREST DIMENSIONS		
WIDTH	270	mm
HEIGHT ADJUSTMENT	90-130	mm
ANGLE	40	0
EXECUTIVE HEADREST DIMENSIONS		
WIDTH	400	mm
HEIGHT	185-220	mm
BACK DIMENSIONS		
UPPER BACK WIDTH	500	mm
LUMBAR WIDTH	440	mm
HEIGHT (5 SETTINGS)	570-620	mm
ANGLE	45	0
SEAT DIMENSIONS		
STANDARD HEIGHT ADJUSTMENT	440-530	mm
OPTIONAL TALL STEM HEIGHT ADJUSTMENT	480-570	mm
WIDTH	490	mm


DEPTH

510-550 mm

3D ARMREST DIMENSIONS		
DEPTH	270-320	mm
HEIGHT ADJUSTABLE (6 SETTINGS)	150-230	mm
HEIGHT (LOWEST TO HIGHEST)	650-720	mm
ANGLE	40	0
4D ARMREST DIMENSIONS		
WIDTH	460-520	mm
DEPTH	270-320	mm
HEIGHT ADJUSTABLE (6 SETTINGS)	150-230	mm
ANGLE	40	0
BASE DIMENSIONS		
DIAMETER Ø	700	mm

## **i29** TEXTILES

We have selected a range of durable and contemporary textiles from a selection of patterned meshes to luxurious leather and soft fabric.




i29 comes in a range of textile colours and a choice of frame and base finishes to allow you to personalise your chair.

### SOFT WEAVE MESH

STEEL GREY W10

WHITE W17



RED W12

COPPER W13

LIME W14

DENIM BLUE W15

## LEAF MESH

BLACK W11



MAUVE W16

## KITE MESH



## STRIPE MESH





### **FABRIC**



Colours may not be exact due to print processes. Please speak to your Hood Seating representative for upholstery samples.

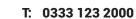
## THE HOOD SEATING TASK COLLECTION



SHOWROOM:

The Vault, 8-11 St Johns Lane, London, EC1M 4BF **HEAD OFFICE:** 

The Smart Centre, Tenth Avenue, Zone 3 Deeside Industrial Park, Flintshire, CH5 2UA.



E: SALES@HOODSEATING.COM W: WWW.HOODSEATING.COM

