Executive & Managers

About Executive & Managerial Seating

This range of executive and managers seating offers a wide range of styles and functionality to suite all offices and all budgets. A large number of chairs come with matching visitor / boardroom chairs.



Boron

Mesh executive high back chair

Code

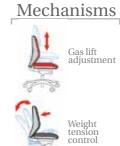
Description

BRN300K2

Mesh executive chair

- Multi function mesh executive chair
- Height adjustable headrest
- Aluminium spine back design
- Padded fully adjustable arms
- Adjustable leather lumbar
- Aluminium base
- Head rest and lumbar leather faced
- Mesh seat and back







Fully adjustable arms



Lumbar support



Synchro seat & back tilt lockable options



Seat depth adjustment



Back height adjustment







Dimensions

 OVERALL OVERALL DEPTH
 BACK WIDTH
 BACK HEIGHT
 SEAT HEIGHT
 SEAT DEPTH
 SEAT WIDTH
 HOURS USAGE
 CAPACITY

 680
 675
 520
 565
 500-575
 460
 515
 8
 115kg

Florence

Leather faced executive chair

Code Description FLO300T1 High back chair

- Contemporary design
- Chrome arms & base
- Deep padded seat & back
- Soft padded armsSculptured lumbar support
- Italian design
- Matching visitor chair











• Find me on page 230

Finish



OVERALL DEPTH	OVERALL WIDTH				SEAT DEPTH			WEIGHT
655	605	525	680	485-575	500	520	8	115kg

Milot

Leather faced executive chair

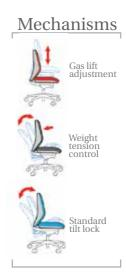
Code Description

MLT300T1 High back chair

8

- Available in Cream & Black
- Three section back
- Fully upholstered arms
- Waterfall seat
- Chrome base









Finish options





Dimensions

 OVERALL OVERALL DEPTH
 BACK WIDTH
 BACK WIDTH
 SEAT DEPTH
 SEAT DEPTH
 WIDTH WIDTH
 WIDTH HEIGHT
 DEPTH DEPTH WIDTH
 WIDTH USAGE CAPACITY

 750
 605
 480
 685
 425-515
 465
 490
 8
 115kg

 \bullet Select your colour: eg. MLT300T1 in Black = MLT300T1-K

Bari

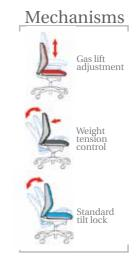
Leather faced executive chair

Code Description

BARI300T1 High back chair

- Contemporary design
- Chrome arms & base
- Gas height adjustable
- User's weight tension control
- Chrome base
- Matching visitors chairs











• Find me on page 230

Finish options





Dimensions

 OVERALL OVERALL DEPTH
 BACK WIDTH
 BACK BACK HEIGHT
 SEAT DEPTH
 SEAT DEPTH
 WIDTH WIDTH
 WIDTH HEIGHT
 DEPTH DEPTH
 WIDTH WIDTH
 WIGHT USAGE CAPACITY

 730
 545
 460
 645
 495-585
 440
 490
 8
 115kg

[•] Select your colour: eg. **BARI300T1** in White = **BARI300T1-W**

Palermo

Leather faced executive chair

Code Description
PAL300K2 High back chair

- Contemporary design
- Stylish arms with Silver trim
- Silver nylon base with Black trims
- Double padded seat
- Head rest
- Lumbar support









Г				Dim	ensio	ns				-
	OVERALL DEPTH	OVERALL WIDTH		BACK HEIGHT	SEAT HEIGHT	SEAT DEPTH			WEIGHT CAPACITY	
L	755	645	535	700	485-575	505	510	8	115kg	

Derby

Leather faced executive chair

Description Code

DER300T1-BLK High back chair

- Designed high back leather executive chair Waterfall seat

- Leather padded arms
 Raised Chrome spider base
 Mesh side panels
- Matching visitors chairs











• Find me on page 231

Finish



	OVERALL WIDTH							
785	675	530	755	490-550	545	545	8	115kg







24hr Leather faced task chair

Code Description
ZEU300K2 Task chair

- High back multifunctional task chair
- Soft padded height adjustable arms
- Triple paddle multifunctional mechanism
- Black nylon base
- Certified to EN5459
- Tested to contract use
- 24hr usage



Mechanisms



Gas lift adjustment







Fully adjustable arms



Synchro seat & back tilt lockable options



Seat depth adjustment



Back height adjustment





ZEU300K2





Dimensions

 OVERALL OVERALL BACK DEPTH
 BACK DEPTH
 SEAT DEPTH
 SEAT DEPTH
 SEAT DEPTH
 WIDTH
 WIGHT USAGE CAPACITY

 665
 670
 490
 685
 480-570
 460
 525
 24
 150kg

Martinez

Leather faced executive chair

Description Code **MAR50004** High back chair

- Contemporary design.
- Soft leather faced.
- Chrome padded arms.Panel stitchedChrome 5 star base

- Optional glides supplied to convert to a boardroom chair









• Shown with optional glides

Finish



Dimensions

OVERALL DEPTH				SEAT HEIGHT				
715	570	470	580	490-580	460	485	8	115kg

All prices exclude VAT

Catania

Leather faced managers chair

Description CAT300T1 High back chair

- Waterfall seat design
 Deep button seat & back design
 Upholstered padded arms
 Gun metal coloured arms
 Gun metal nylon base with Black trim









Finish



OVERALL DEPTH	OVERALL WIDTH			SEAT HEIGHT				WEIGHT CAPACITY
760	645	520	700	510-600	520	520	8	115kg

Somerset

Leather faced executive chair

Code Description
SOM300T1 High back chair

- Stylish leather faced
- Pronounced lumbar
- Chrome base with twin wheel hooded castors
- Upholstered arm rest
- Chrome arms
- Waterfall seat design
- Headrest









Finish



OVERALL DEPTH	OVERALL WIDTH								
720	630	490	710	500-590	485	490	8	115kg	

Monaco

Leather faced managers chair

Description MON300T1 High back chair

- 50mm easy glide castors5 Star polished Chrome base
- Waterfall seat
- Padded headrestPadded arms













	OVERALL WIDTH		BACK HEIGHT					WEIGHT
675	655	510	755	495-585	490	510	8	115kg

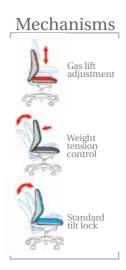
Nantes

Leather faced managers chair

Code Description NAN300T1 Managers chair

- Soft padded Black arms Black nylon base
- Breathable mesh seat and back side panel
 Deep seat and back
 Upholstered arms









Finish



	OVERALL WIDTH		BACK HEIGHT	SEAT HEIGHT				WEIGHT
730	640	520	705	495-585	470	515	8	115kg

King

Leather faced managers chair

KNG300T1

Description

High back chair

- 50mm easy glide castorsDurable nylon 5 star base
- Waterfall seat
- Fixed Black arms









Finish



OVERALL DEPTH			BACK HEIGHT					
770	635	520	750	495-585	505	510	8	115kg

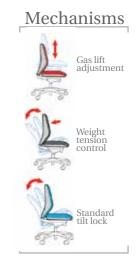
Majestic

Leather faced managers chair

Description Code MAJ300T1 High back chair

- 50mm easy glide castors Chromed 5 star base
- $\bullet \ Headrest$
- Matching visitor chair











• Find me on page 230

Finish



OVERALL DEPTH	OVERALL WIDTH							
710	630	510	670	475-550	490	510	8	115kg

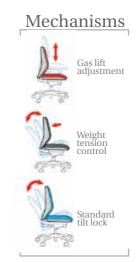
Hertford

Leather faced managers chair

Code Description
HER300T1 High back chair

- Leather faced executive chair with ruched upholstery
- Fixed Black arms
- Chrome base with twin wheel hooded castors
- Matching visitors chair











• Find me on page 231

Finish



	OVERALL WIDTH		BACK HEIGHT	SEAT HEIGHT				WEIGHT
735	620	485	665	495-585	490	490	8	115kg

Hampshire

Leather faced managers chair

Description HAM300T1 High back chair

- Durable nylon baseFixed Black arms
- Pronounced lumbar













OVERALL DEPTH	OVERALL WIDTH		BACK HEIGHT	SEAT HEIGHT			HOURS USAGE	
720	645	495	640	475-565	490	495	8	115kg

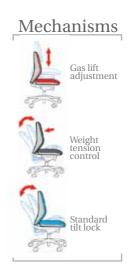
Cavalier

Leather faced managers chair

Description **CAV300T1** High back chair

- 50mm easy glide castorsDurable nylon 5 star base











• Find me on page 231

Finish



			Dim	Dimensions				
VEDALI	OVERALL	DACK	DACK	CEAT	e e			

OVERALL DEPTH	OVERALL WIDTH								
700	620	495	655	450-540	460	505	8	115kg	

Moto

High back

Code Description Band A Band B Band C

MH90-000 No arms MH97-000 Fixed arms MH98-000 Adjustable arms MH99-000 Full adjustable arms

- CMHR foam
- Moulded back foam
- Fully upholstered back 150kg weight capacity





MH97-000









Fixed loop arms

Height Fully adjustable arms arms



Made to Order Bands A,B & C See pages 262-268



OVERALL DEPTH				SEAT HEIGHT	SEAT DEPTH			WEIGHT
680	500	560	670	460-570	500	500	8	150kg

Lucca

High back managers chair

Description LUC300T1 High back chair

- Adjustable lumbar High back

- Upholstered arms
 Gun metal nylon arms
- Gun metal nylon base with Black trim
- Matching visitors chair
- Available in Blue or Charcoal











LUC300T1-C



• Find me on page 232

Finish options



Dimensions

OVERALL OVERALL BACK DEPTH WIDTH WIDTH

 \bullet Select your colour: eg. LUC300T1 in Blue = LUC300T1-B

Cavalier

Fabric managers chair

Description **CAV300T1** High back chair

- 50mm easy glide castorsDurable nylon 5 star base
- Available in Blue or Charcoal










Finish options



Dimensions

OVERALL DEPTH	OVERALL WIDTH		BACK HEIGHT					WEIGHT CAPACITY
700	620	495	655	450-540	460	505	8	115kg

 \bullet Select your colour: eg. CAV300T1 in Blue = CAV300T1-B