
Revó Office




HOW TO REMOVE THE ROLL FILM

A Please DO NOT grab this bar



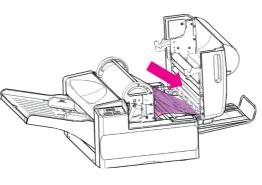
When the roll film is set



- 1) Push the film to the direction 1
- 2) Raise the film to the direction 2 (front)



Pull out the film to the output part.





Close the cover, and pull out the film for about 30cm.

PAPER SETTING

FILM SETTING

